Documentation for the Common Core of Data National Public Education Financial Survey: Fiscal Year 1994 School Year 1993-94 (Revised)

Table of Contents

- I. Introduction to Documentation for the Common Core of Data National Public Education Financial Survey: Fiscal Year 1994, School Year 1993-94(Revised)
- II. User's Guide
 - A. Survey Methodology
 - B. Imputations and Adjustments
 - C. Variations in File Over Time

Appendices

- Appendix A. Record Layout
- Appendix B. Imputations Flag Frequencies
- Appendix C. Glossary
- Appendix D. State Codes and Abbreviations Used in the Data File
- Appendix E. Survey Form
- Appendix F. Sample Tables

US Department of Education Office of Educational Research and Improvement NATIONAL CENTER FOR EDUCATION STATISTICS 1990 K Street, NW Washington, DC 20006

I. Introduction to Documentation for the Common Core of Data National Public Education Financial Survey: Fiscal Year 1994, School 1993-94 (Revised)

This documentation contains a brief description of the survey collection, along with information required to understand and access the data files. These data were collected by the National Center for Education Statistics (NCES), a branch of the Office of Educational Research and Improvement in the U.S. Department of Education. NCES is authorized to collect these data by Congress through the National Education Statistics Act of 1995, section 404(a), (20 U.S.C. 9003(a)). The data on the files are based on information from state education agencies (SEAs) for fiscal year 1994 (school year 1993-94). There is a record for each state, the District of Columbia and 5 of the outlying areas (American Samoa, Guam, Northern Marianas, Puerto Rico and Virgin Islands). The data were collected through the "National Public Education Financial Survey" (NPEFS) of the Common Core of Data (CCD) series. The U.S. Bureau of the Census is currently the collection agent for NCES for this survey. These data are presented by state and contain revenue data by source and expenditure data by function and object. Average daily attendance is also provided. Total student membership from the 1993-94 Common Core of Data State Nonfiscal Survey has also been added.

II. User's Guide

There is one data file containing 56 records, each record containing 296 fields. There are 4 record identification fields, 146 data fields and 146 imputation flag fields. The ASCII file has a record length of 1,929 characters and an overall size of 106 KB. A record layout is provided in appendix A, the list of imputation flag frequencies in appendix B, a glossary with definitions of key variables is included in appendix C, state codes and abbreviations are in appendix D, a survey form with data variable names in appendix E. Appendix F includes sample tables.

A. Survey Methodology

These data are based on information from state education agencies (SEAs) from their administrative records. In compiling these data, each SEA obtains data from the local education agencies (LEAs) that operate public schools. Each SEA may edit or examine the individual LEA reports. SEAs also include data for any state run schools such as special education programs or prison schools serving inmates under the age of 20. NCES and the SEAs work cooperatively to assure comparability between data elements requested and reported.

NCES requests that states report 0 for items in which no activity occurred and M for items in which an

activity occurred, but no data are available. Review of the data and subsequent discussions suggests that these practices are not always followed. In some instances, an M may have been reported when there was no activity. Conversely, a 0 may have been used when in fact there was some activity. When producing the final file, NCES edited some missing and 0 responses.

Average daily attendance figures are collected in the NPEFS survey as required under Title 1 of the Elementary and Secondary Education Act of 1965 as amended by the Improving America's Schools Act of 1994 (Title I). Under this law, states are to provide average daily attendance in accordance with state law; however, NCES provides a definition for states to use in the absence of state law. Per pupil expenditures (calculated by dividing net current expenditures by average daily attendance) are used in the formula to allocate Title I and other program funds to states and school districts. Since some states use their own definitions and others use the NCES definition, the data on average daily attendance are not comparable across states. Student membership counts from the CCD "1993-94 State Nonfiscal Survey" have been included in the data set as a more comparable student count. Student membership is the count of students enrolled on or about October 1, 1993 and is comparable across all states.

NCES has provided "crosswalk" software to assist states in their reporting and to improve comparability across states since the FY 1989 data collection. This software converts a state's existing accounting reports to the federal standard, as described in *Financial Accounting for Local and State School Systems, 1990* (Files from earlier years followed the standards described in *Financial Accounting for Local and State School Systems, 1980*). The current accounting publication can be found on the web at: <u>http://nces.ed.gov/pubsearch/pubsinfo.asp?pubid=97096R</u>. States which did not have this crosswalk software developed for them have had their protocol for converting data from their state accounts to the federal standard reviewed and validated.

When data were received from the state education agency, edits were conducted and an edit report was sent back to the state listing previous and current years' data, and the percent increase (or decrease) of every item. Notification of any arithmetic errors and special text containing NCES's understanding of specific missing data items were also included with the edit report. States were asked to correct addition errors, verify or correct information on missing items, and explain any extraordinary changes from previous year's data.

<u>Revised file</u>. The file that is documented in this text presents revised data that are corrections or resubmissions received within one year following the original submission. This revised file replaces the original file. Because a change in a reported value for one state may result in changes for imputed data in several states, the differences between the original and revised files are not listed in this text.

B. Imputations and Adjustments

NCES introduced the practice of imputing and adjusting data to correct for missing or mis-reported data beginning with the FY 1990, School Year 1989-90 collection. Imputations and adjustments were performed to correct for item nonresponse only and were limited to the 50 states and the District of

Columbia. This process consisted of several stages and steps, and varied as to the nature of the missing data. A list of all of the items affected by these imputations and adjustments is presented in the following section. All items (except totals and subtotals) affected by these adjustments are presented on the left side of the list. A list of imputation flag frequencies is in Appendix B.

Imputations correct cases in which a value is not reported at all, indicating that subtotals for the item are under-reported. An imputation by NCES would assign a value to the missing item, and the subtotals containing this item would increase by the amount of the imputation.

Adjustments are corrections to a situation in which a value reported for one item contained a value for one or more additional items not reported elsewhere. For example, a state may not differentiate between instructional support staff and student support staff, reporting M (Missing) for student support staff salaries and a value representing the salaries for both items as instructional staff support salaries. NCES adjusts these two responses by reducing the amount reported for instructional staff support salaries and adding that amount to student support staff salaries. The total for salaries and total expenditures would not be affected by this adjustment.

<u>Imputations</u>. The same method was used for imputing revenues and expenditures. Revenues were imputed using total revenues, and expenditures were imputed using total expenditures. Imputed data are coded as "T" in the data flag section of the file.

The following example illustrates the procedure. Assume that a state had revenues from student activities, but did not report them. The method used for imputing local revenue - student activities was to (1) calculate the ratio of student activity revenues (R1K) to total revenues (TR) for each state reporting these items strictly by the definition; (2) calculate the average of these ratios; and (3) multiply total revenues (TR) of the state with the missing student activities revenue item times the average ratio. States reporting an item "strictly by the definition" are those states reporting values greater than 0 for each of the items involved in the imputation, and none of whose values are affected by another "contains" or "combined with" adjustment. "Contains" and "combined with" adjustments are described below.

<u>Adjustments</u>. Since adjustments consist of redistributing a reported value, any adjustment affects at least two variables. Adjusted data are coded as "A" in the data flag section of the file.

There are several variations in the way adjustments were carried out. These variations are indicated in the following "List of Imputations and Adjustment", and are described below.

Statements with "combined" indicate that the first item was reported as missing and the value included in the item(s) following "combined with." These statements can be matched to statements with "contains" where the first variable contains the value for that item plus the value for the item(s) following "combined with E11" means, the value for E212 was included in the value reported for E11; while "E11 contains E212" means the value reported for E11 contains the value for E212 in

addition to E11. At the end of the "contains" statement, the total used in calculating the ratio used in the adjustment is indicated by the word "using". In most cases these totals are TE11 (total expenditures) or TR (total revenues).

The method used for "combined" and "contains" adjustments was to: 1) calculate the ratios of each missing item and the item containing the missing values to the total indicated at the end of the "contains" statement for all states reporting these items strictly by definition, 2) calculate the average of each of these ratios, 3) calculate the ratio of each average ratio to the sum of the average ratios, and 4) multiply the reported item by the ratio calculated in step 3 to determine the share for each item. States reporting these items "strictly by definition" are those states reporting values greater than 0 for each of the items involved in the adjustment, and none of those values are affected by another "contains" or "combined with" adjustment.

Adjustment statements with "distribute by" are used only for the distribution of direct state support expenditures to specific objects and functions listed in the statement. In all but one type of case, these are distributed by destination, the ratio of items to which the reported value is being distributed. This means that the ratio of each item (in the destination list) to the sum of all the listed items for the state is calculated and these ratios are used to distribute the direct support amount to each specific item. For example, "E4B1 distribute by dest. E217, E227, E237, E247, E267" means the value for E4B1 is distributed based on the distribution of the items following "dest". E4B1 times the ratio of E217 / (E217 + E227 + E237 + E247 + E267) would be added to the amount in E217. E4B1 times the ratio of E227 / (E217 + E227 + E237 + E247 + E267) would be added to the amount in E227, and so on. In a few cases the amount is "distributed" to only one item. Data adjustments resulting from direct support distributions are not indicated in the data flag section of the file.

The "distribute by salary" adjustment used to distribute E4C1 (direct support employee benefits) is different from the other direct support distributions. In this case the ratio of each salary item to the sum of all listed salary items is calculated, and the amount reported for E4C1 distributed to each employee benefit item. Data adjustments resulting from direct support distributions are not indicated in the data flag section of the file.

These distributions were performed after all other imputations and adjustments had been performed.

Adjustment statements with "supplemented by" indicate that the item on the left was reported as missing, and the value is included in the reported function subtotal. For example, "E3B11 supplemented by E3B1" means the value for E3B11 was increased by the distribution of E3B1. These statements can be matched to a "totals" statement or a "derived from" statement. The "totals" statement indicates that the reported total contains values for missing detail. The adjustment here is similar to that in the "contains" adjustment described above: 1) calculate the ratios of each missing item and the item containing the missing values to total expenditures (TE11) for all states reporting these items strictly in agreement with the definition, 2) calculate the average of each of these ratios, 3) calculate the ratios calculated in step 3

to determine the share for each item.

There are a few cases in which some local revenues are imputed and these values are carried over and added to expenditures. This occurs with revenues from student activities and food services, where these activities are run as an enterprise and the states report no revenues and only net expenditures. NCES requires that gross expenditures be reported for all expenditure items on the NPEFS survey. These occurrences are documented on the "List of Imputations and Adjustments" with "impute" for the revenue item and "derived from" for expenditure item (subtotal E3A1 or E3B1) to which the imputed revenue amount is added. This amount is then distributed to the items making up the subtotal in the same manner as the "totals" and "supplemented by" distributions as described above. For example, "E3B1 derived from R1K, distribute over E3B11, E3B12, E3B13, E3B14, E3B16" indicates that the value imputed for R1K has been added to the value for E3B1, and that the new value for E3B1 is distributed to E3B11, E3B12, E3B13, E3B14, and E3B16 based on the distribution of these items.

The order in which these imputations and adjustments were performed is: 1. imputations, 2. adjustments, 3. totals, 4. derive, and 5. distribute. Totals and subtotals were recalculated after each step had been performed. All totals and subtotals affected by adjustments or imputations are flagged as "T" in the data flag section of the file.

Student membership is collected by grade on the CCD "State Nonfiscal Survey of Public Elementary and Secondary Education." Some states do not report data on prekindergarten students. Prekindergarten student counts were imputed for those states and added to the total student count. Only total student membership for grades prekindergarten through grade 12 (plus ungraded) are on the NPEFS data file. These cases are noted as imputed in the data flag file and imputation lists.

For each cell there is a companion cell containing a flag indicating whether the figure in the cell was reported by the state or was placed in the cell by NCES using one of several methodologies.

- R As reported by the state
- A Adjustment
- I Imputed based on a method other than prior year's data
- T Total based on sum of internal or external detail
- C combined with data provided elsewhere by the state

The companion cell in each case is identified by the name of the data cell preceded by an "I." This documentation explains any action taken by NCES in regard to each variable.

List of Imputations and Adjustments

```
ALABAMA
          E258 contains E63 using TE11
          E63 combined with E258
          MEMBER93 impute/import MEMBER93
ARIZONA
          R1E contains R1G, R1N using TR
          R1G combined with R1E
          R1N combined with R1E
          E13 combined with E262
          E17 contains E252, E253, E254, E255, E256, E258 using TE11
          E212 contains E213, E215 using TE11
          E213 combined with E212
          E215 combined with E212
          E216 contains E218 using TE11
          E218 combined with E216
          E222 contains E223, E225 using TE11
          E223 combined with E222
          E225 combined with E222
          E226 contains E228 using TE11
          E228 combined with E226
          E232 combined with E262
          E233 combined with E262
          E234 combined with E262
          E235 combined with E262
          E236 combined with E262
          E237 combined with E262
          E238 combined with E262
          E242 contains E243, E245 using TE11
          E243 combined with E242
          E245 combined with E242
          E246 contains E248 using TE11
          E248 combined with E246
          E252 combined with E17
          E253 combined with E17
          E254 combined with E17
          E255 combined with E17
          E256 combined with E17
          E258 combined with E17
          E262 contains E13, E232, E233, E234, E235, E236, E237, E238, E263,
                        E265 using TE11
          E263 combined with E262
          E265 combined with E262
          E266 contains E268 using TE11
          E268 combined with E266
          E3B1 totals E3B11, E3B12, E3B13, E3B14, E3B16, E3B2 using TE11
          E3B11 supplemented by E3B1
          E3B12 supplemented by E3B1
          E3B13 supplemented by E3B1
          E3B14 supplemented by E3B1
```

E3B16 supplemented by E3B1 E3B2 supplemented by E3B1 E4B1 distribute by dest. E217, E227, E237, E247, E267 E4E1 distribute by dest. E11, E12, E13, E16, E18, E212, E213, E214, E215, E216, E217, E218, E222, E223, E224, E225, E226, E227, E228, E232, E233, E234, E235, E236, E237, E238, E242, E243, E244, E245, E246, E247, E248, E262, E263, E264, E265, E266, E267, E268 E612 combined with E62B E62B contains E612, E63 using TE11 E63 combined with E62B E81 contains E82 using TE11 E82 combined with E81 ARKANSAS E3A1 totals E3A11, E3A12, E3A13, E3A14, E3A16 using TE11 E3A11 supplemented by E3A1 E3A12 supplemented by E3A1 E3A13 supplemented by E3A1 E3A14 supplemented by E3A1 E3A16 supplemented by E3A1 E3B1 totals E3B11, E3B12, E3B13, E3B14, E3B16, E3B2 using TE11 E3B11 supplemented by E3B1 E3B12 supplemented by E3B1 E3B13 supplemented by E3B1 E3B14 supplemented by E3B1 E3B16 supplemented by E3B1 E3B2 supplemented by E3B1 E4C1 distribute by salary E12, E222, E223, E224, E225, E226, E227, E228, E3A1 using E11, E212, E213, E214, E215, E216, E217, E218, E3A11 E4E1 distribute by dest. E11, E12, E13, E16, E18, E212, E213, E214, E215, E216, E217, E218, E222, E223, E224, E225, E226, E227, E228, E232, E233, E234, E235, E236, E237, E238, E242, E243, E244, E245, E246, E247, E248, E262, E263, E264, E265, E266, E267, E268 E612 combined with E62B E62B contains E612 using TE11 CALIFORNIA E612 contains E62B using TE11 E62B combined with E612 MEMBER93 impute/import MEMBER93 CONNECTICUT R1K impute based on (TR-R1K) R5 impute/import TR E3B1 derived from R1K, distribute over E3B11, E3B12, E3B13, E3B14, E3B16 E3B11 supplemented by E3B1 E3B12 supplemented by E3B1 E3B13 supplemented by E3B1

E3B14 supplemented by E3B1 E3B16 supplemented by E3B1 E4C1 distribute by salary E12, E222, E223, E224, E225, E226, E227, E228, E3A1 using E11, E212, E213, E214, E215, E216, E217, E218, E3A11 E4E1 distribute by dest. E11, E12, E13, E16, E18, E212, E213, E214, E215, E216, E217, E218, E222, E223, E224, E225, E226, E227, E228, E232, E233, E234, E235, E236, E237, E238, E242, E243, E244, E245, E246, E247, E248, E262, E263, E264, E265, E266, E267, E268 E4E2 distribute by dest. E17, E252, E253, E254, E255, E256, E257, E258, E3A2 E612 combined with E62B E62B contains E612 using TE11 E81 impute based on (TE11-E81) E82 impute based on (TE11-E82) DELAWARE E3A1 totals E3A11, E3A12, E3A13, E3A14, E3A16, E3A2 using TE11 E3A11 supplemented by E3A1 E3A12 supplemented by E3A1 E3A13 supplemented by E3A1 E3A14 supplemented by E3A1 E3A16 supplemented by E3A1 E3A2 supplemented by E3A1 E4B1 distribute by dest. E217, E227, E237, E247, E267 E4B2 distribute by dest. E257 DISTRICT OF COLUMBIA R5 impute/import TR E237 contains E267 using TE11 E267 combined with E237 E3A16 contains E3A2 using TE11 E3A2 combined with E3A16 E3B1 totals E3B11, E3B12, E3B13, E3B14, E3B16, E3B2 using TE11 E3B11 supplemented by E3B1 E3B12 supplemented by E3B1 E3B13 supplemented by E3B1 E3B14 supplemented by E3B1 E3B16 supplemented by E3B1 E3B2 supplemented by E3B1 E4A1 distribute by dest. E16 E4C1 distribute by salary E12, E222, E223, E224, E225, E226, E227, E228, E3A12 using E112, E21, E213, E214, E215, E216, E217, E218, E3A11 E612 contains E62B, E63 using TE11 E62B combined with E612 E63 combined with E612 E7A1 impute/import TE10 E7A2 impute/import TE10

FLORIDA

E611 combined with E612 E612 contains E611, E62B using TE11 E62B combined with E612 GEORGIA E4C1 distribute by salary E222, E223, E224, E225, E226, E227, E228 using E212, E213, E214, E215, E216, E217, E218 E612 combined with E62B E62B contains E612 using TE11 IDAHO E232 contains E262 using TE11 E262 combined with E232 E4C1 distribute by salary E12, E222, E223, E224, E225, E226, E227, E228, E3A11 using E11, E212, E213, E214, E215, E216, E217, E218, E3A11 ILLINOIS R1D contains R1N using TR R1N combined with R1D E4A1 distribute by dest. E16 E4C1 distribute by salary E12, E222, E223, E224, E225, E226, E227, E228 using E11, E212, E213, E214, E215, E216, E217, E218 E4E1 distribute by dest. E11, E12, E13, E16, E18, E212, E213, E214, E215, E216, E217, E218, E222, E223, E224, E225, E226, E227, E228, E232, E233, E234, E235, E236, E237, E238, E242, E243, E244, E245, E246, E247, E248, E262, E263, E264, E265, E266, E267, E268 E612 combined with E62A E62A contains E612, E62B, E63 using TE11 E62B combined with E62A E63 combined with E62A INDIANA E4C1 distribute by salary E12, E222, E223, E224, E225, E226, E227, E228, E3A12 using E11, E212, E213, E214, E215, E216, E217, E218, E3A11 E4E1 distribute by dest. E11, E12, E13, E16, E18, E21, E213, E214, E215, E216, E217, E218, E222, E223, E224, E225, E226, E227, E228, E232, E233, E234, E235, E236, E237, E238, E242, E243, E244, E245, E246, E247, E248, E262, E263, E264, E265, E266, E267, E268 E612 combined with E62B E62B contains E612 using TE11 KANSAS E4C1 distribute by salary E12, E222, E223, E224, E225, E226, E227, E228, E3A12 using E11, E212, E213, E214, E215, E216, E217, E218, E3A11 E612 combined with E62A E62A contains E612 using TE11

KENTUCKY

```
E13 contains E18 using TE11
          E16 contains E245 using TE11
          E17 contains E252, E253, E255, E258 using TE11
          E18 combined with E13
          E233 contains E263 using TE11
          E234 contains E264 using TE11
          E235 contains E265 using TE11
          E238 contains E248 using TE11
          E245 combined with E16
          E248 combined with E238
          E252 combined with E17
          E253 combined with E17
         E255 combined with E17
          E258 combined with E17
         E263 combined with E233
          E264 combined with E234
         E265 combined with E235
          E3A1 totals E3A11, E3A12, E3A13, E3A14, E3A16 using TE11
          E3A11 supplemented by E3A1
          E3A12 supplemented by E3A1
          E3A13 supplemented by E3A1
          E3A14 supplemented by E3A1
          E3A16 supplemented by E3A1
          E4E1 distribute by dest. E11, E12, E13, E16, E18, E212, E213, E214,
                        E215, E216, E217, E218, E222, E223, E224, E225, E226,
                        E227, E228, E232, E233, E234, E235, E236, E237, E238,
                        E242, E243, E244, E245, E246, E247, E248, E262, E263,
                        E264, E265, E266, E267, E268
LOUISIANA
          R1E contains R1N using TR
          R1K impute based on (TR-R1K)
          R1N combined with R1E
```

E17 contains E3B2 using TE11 E3B1 derived from R1K, distribute to E3B11, E3B12, E3B13, E3B14, E3B16 E3B1 totals E3B11, E3B12, E3B13, E3B14, E3B16 using TE11 E3B11 supplemented by E3B1 E3B11 supplemented by E3B1 E3B12 supplemented by E3B1 E3B12 supplemented by E3B1 E3B13 supplemented by E3B1 E3B13 supplemented by E3B1 E3B14 supplemented by E3B1 E3B14 supplemented by E3B1 E3B16 supplemented by E3B1 E3B16 supplemented by E3B1 E3B2 combined with E17 E4E1 distribute by dest. E11, E12, E13, E16, E18, E212, E213, E214, E215, E216, E217, E218, E222, E223, E224, E225, E226, E227, E228, E232, E233, E234, E235, E236, E237, E238,

E242, E243, E244, E245, E246, E247, E248, E262, E263, E264, E265, E266, E267, E268 E4C1 distribute by salary E12, E222, E223, E224, E225 using E11, E212, E213, E214, E215 MARYLAND Ell contains E3B11 using TE11 E12 contains E3B12 using TE11 E18 contains E3B16 using TE11 E3B11 combined with E11 E3B12 combined with E12 E3B16 combined with E18 E4C1 distribute by salary E12, E222, E223, E224, E225, E226, E227, E228, E3A12 using E11, E212, E213, E214, E215, E216, E217, E218, E3A11 E612 contains E62B using TE11 E62B combined with E612 MASSACHUSETTS E3A11 contains E3A12, E3A13, E3A14, E3A16 using TE11 E3A12 combined with E3A11 E3A13 combined with E3A11 E3A14 combined with E3A11 E3A16 combined with E3A11 E3B11 contains E3B12, E3B13, E3B14, E3B16 using TE11 E3B12 combined with E3B11 E3B13 combined with E3B11 E3B14 combined with E3B11 E3B16 combined with E3B11 E612 combined with E62A E62A contains E612, E62B using TE11 E62B combined with E62A MTCHTGAN E4C1 distribute by salary E12, E222, E223, E224, E225, E226, E227, E228, E3A12 using E11, E212, E213, E214, E215, E216, E217, E218, E3A11 E611 combined with E612 E612 contains E611 using TE11 MINNESOTA E4E1 distribute by dest. E11, E12, E13, E16, E18, E212, E213, E214, E215, E216, E217, E218, E222, E223, E224, E225, E226, E227, E228, E232, E233, E234, E235, E236, E237, E238, E242, E243, E244, E245, E246, E247, E248, E262, E263, E264, E265, E266, E267, E268 E62A contains E62B using TE11 E62B combined with E62A MISSISSIPPI E4A1 distribute by dest. E16 E4C1 distribute by salary E12, E222, E223, E224, E225, E226, E227,

E228, E3A12 using E11, E212, E213, E214, E215, E216, E217, E218, E3A11 E4E1 distribute by dest. E11, E12, E13, E16, E18, E212, E213, E214, E215, E216, E217, E218, E222, E223, E224, E225, E226, E227, E228, E232, E233, E234, E235, E236, E237, E238, E242, E243, E244, E245, E246, E247, E248, E262, E263, E264, E265, E266, E267, E268 E4E2 distribute by dest. E17, E252, E253, E254, E255, E256, E257, E258, E3A2

MISSOURI

E13 contains E18 using TE11 E18 combined with E13 E232 contains E262 using TE11 E233 contains E263 using TE11 E234 contains E264 using TE11 E235 contains E265 using TE11 E236 contains E266 using TE11 E237 contains E267 using TE11 E238 contains E268 using TE11 E262 combined with E232 E263 combined with E233 E264 combined with E234 E265 combined with E235 E266 combined with E236 E267 combined with E237 E268 combined with E238 E3A13 contains E3A16 using TE11 E3A16 combined with E3A13 E612 contains E62B, E63 using TE11 E62B combined with E612 E63 combined with E612

NEBRASKA

R4A combined with R4B R4B contains R4A, R4C using TR R4C combined with R4B E11 contains E3B11 using TE11 E12 contains E3B12 using TE11 E3B11 combined with E11 E3B12 combined with E12 E62A contains E62B using TE11 E62B combined with E62A

NEW HAMPSHIRE

E12 combined with E228 E222 combined with E228 E223 combined with E228 E224 combined with E228 E225 combined with E228 E226 combined with E228 E227 combined with E228

E228 contains E12, E222, E223, E224, E225, E226, E227, E3A12 using **TE11** E3A12 combined with E228 E611 contains E612 using TE11 E612 combined with E611 E62A, E62B contains E63 using TE11 E63 combined with E62A, E62B E7A1 combined with E7A2 E7A2 contains E7A1 using TE11 NEW JERSEY R1K combined with R1L R1L contains R1K using TR R4A contains R4D using TR R4D combined with R4A E3A14 combined with E3A16 E3A16 contains E3A14 using TE11 E3B11 combined with E3B16 E3B12 combined with E3B16 E3B13 combined with E3B16 E3B14 combined with E3B16 E3B16 contains E3B11, E3B12, E3B13, E3B14, E3B2 using TE11 E3B2 combined with E3B16 E81 contains E82 using TE11 E82 combined with E81 NEW MEXICO E4A1 distribute by dest. E16 NEW YORK E237 contains E267 using TE11 E267 combined with E237 NORTH CAROLINA R1K impute/import TR E3B1 derived from R1K, distribute to E3B11, E3B12, E3B13, E3B14, E3B16, E3B2 E3B11 supplemented by E3B1 E3B12 supplemented by E3B1 E3B13 supplemented by E3B1 E3B14 supplemented by E3B1 E3B16 supplemented by E3B1 E3B2 supplemented by E3B1 E7A1 impute/import TE10 NORTH DAKOTA E62 totals E62A, E62B using TE11 E62A supplemented by E62 E62B supplemented by E62

R1E contains R1N using TR R1N combined with R1E OKLAHOMA R1E contains R1F using TR R1F combined with R1E E17 contains E3B2 using TE11 E3B2 combined with E17 E4C1 distribute by salary E12, E222, E223, E224, E225, E226, E227, E228, E3A12 using E11, E212, E213, E214, E215, E216, E217, E218, E3A11 E4E1 distribute by dest. E11, E12, E13, E16, E18, E212, E213, E214, E215, E216, E217, E218, E222, E223, E224, E225, E226, E227, E228, E232, E233, E234, E235, E236, E237, E238, E242, E243, E244, E245, E246, E247, E248, E262, E263, E264, E265, E266, E267, E268 RHODE ISLAND R5 impute/import TR E4C1 distribute by salary E12, E222, E223, E224, E225, E226, E227, E228, E3A12 using E11, E212, E213, E214, E215, E216, E217, E218, E3A11 E4E1 distribute by dest. E11, E12, E13, E16, E18, E212, E213, E214, E215, E216, E217, E218, E222, E223, E224, E225, E226, E227, E228, E232, E233, E234, E235, E236, E237, E238, E242, E243, E244, E245, E246, E247, E248, E262, E263, E264, E265, E266, E267, E268 E62 totals E62A, E62B using TE11 E62A supplemented by E62 E62B supplemented by E62 E81 contains E82 using TE11 E82 combined with E81 SOUTH CAROLINA MEMBER93 impute/import MEMBER93 SOUTH DAKOTA E62A combined with E63 E62B combined with E63 E63 contains E62A, E62B using TE11 TENNESSEE E4E1 distribute by dest. E11, E12, E13, E16, E18, E212, E213, E214, E215, E216, E217, E218, E222, E223, E224, E225, E226, E227, E228, E232, E233, E234, E235, E236, E237, E238, E242, E243, E244, E245, E246, E247, E248, E262, E263, E264, E265, E266, E267, E268 MEMBER93 impute/import MEMBER93 TEXAS E4A1 distribute by dest. E16 E4C1 distribute by salary E12, E222, E223, E224, E225, E226, E227,

E228, E3A12 using E11, E212, E213, E214, E215, E216, E217, E218, E3A11 E4E1 distribute by dest. E11, E12, E13, E16, E18, E212, E213, E214, E215, E216, E217, E218, E222, E223, E224, E225, E226, E227, E228, E232, E233, E234, E235, E236, E237, E238, E242, E243, E244, E245, E246, E247, E248, E262, E263, E264, E265, E266, E267, E268 E611 combined with E612 E612 contains E611 using TE11 VIRGINIA R1K impute based on (TR-R1K) E3B1 derived from R1K, distribute over E3B11, E3B12, E3B13, E3B14, E3B16 E3B11 supplemented by E3B1 E3B12 supplemented by E3B1 E3B13 supplemented by E3B1 E3B14 supplemented by E3B1 E3B16 supplemented by E3B1 E62A contains E62B using TE11 E62B combined with E62A WASHINGTON R1L contains R1M using TR R1M combined with R1L E14 combined with E15 E15 contains E14 using TE11 E3B1 totals E3B11, E3B12, E3B13, E3B14, E3B16, E3B2 using TE11 E3B11 supplemented by E3B1 E3B12 supplemented by E3B1 E3B13 supplemented by E3B1 E3B14 supplemented by E3B1 E3B16 supplemented by E3B1 E3B2 supplemented by E3B1 E611 combined with E612 E612 contains E611 using TE11 E62A contains E62B using TE11 E62B combined with E62A WEST VIRGINIA E232 contains E262 using TE11 E233 contains E263 using TE11 E238 contains E268 using TE11 E262 combined with E232 E263 combined with E233 E268 combined with E238 E4C1 distribute by salary E12, E222, E223, E224, E225, E226, E227, E228, E3A12 using E11, E212, E213, E214, E215, E216, E217, E218, E3A11 E4E1 distribute by dest. E11, E12, E13, E16, E18, E212, E213, E214, E215, E216, E217, E218, E222, E223, E224, E225, E226, E227, E228, E232, E233, E234, E235, E236, E237, E238, E242, E243, E244, E245, E246, E247, E248, E262, E263, E264, E265, E266, E267, E268 E4E2 distribute by dest. E17

WYOMING

E62A combined with E62B E62B contains E62A using TE11

C. Variations in File Over Time

The Common Core of Data - State Fiscal survey underwent a major revision with the inauguration of the "National Public Education Financial Survey," beginning with the collection of Fiscal Year 1989 data. Since the FY 1989 collection items have been added to or deleted from the survey. These items are listed below.

Beginning with the FY 1992 survey:

Food Services Expenditures were broken out by object, adding items: E3A11, E3A12, E3A13, E3A14, and E3A16.

Enterprise Operations Expenditures were broken out by object, adding items: E3B11, E3B12, E3B13, E3B14, and E3B16.

Facilities Acquisition and Construction Services – Nonproperty Expenditures was broken out into Buildings Built and Alterations Performed by LEA's Own Staff E611 and Buildings Built and Alterations Performed by Constructors E612. In addition to this breakout, Facilities Acquisition and Construction Services – Property Expenditures was broken out into Land E62A and Buildings E62B. STE6, the sum of all of the Facilities Acquisitions and Construction Services items, was added beginning with the FY 1992 survey.

Beginning with FY 1998 survey:

The Facilities Acquisition and Construction Services breakouts listed above (items E611, E612, E62A and E62B) were discontinued.

Appendix A. RECORD LAYOUT

Fiscal Year 1994 (IMPUTED FILE) This is a flat file having the following attributes (RECFM=V, LRECL=1929, 56 PHYSICAL RECORDS) The file contains imputed data for fiscal year 1994, sorted by state (FIPS)

	Name	Туре	Position	Lengt	ch Description
FIPS N 003 - 004 2 FED INFO PROCESSING STD CODES (01-78) STARE AN 005 - 005 2 FOSTAL STATE ABREVIATION CODES STNAME AN 032 - 043 12 LOCAL REVENUE - PROPERTY TAX (INDEPENDENT LEA'S) RIB N 032 - 043 12 LOCAL REVENUE - NON-PROPERTY TAX (INDEPENDENT LEA'S) RIE N 056 - 067 12 LOCAL REV - LOC GOVT PROPERTY TAX (INDEPENDENT LEA'S) RIE N 068 - 079 12 LOCAL REVENUE - INDIVIDUAL TUITION FERS RIF N 080 - 091 12 LOCAL REVENUE - TRANSPORT FEES FERM INDIVIDUALS RIF N 080 - 091 12 LOCAL REVENUE - TRANSPORT FEES FERM INDIVIDUALS RIF N 080 - 115 12 LOCAL REVENUE - TRANSPORT FEES LEA'S WITHIN STATE RII N 146 - 115 12 LOCAL REVENUE - STUDENT ACTIVITIES RIL N 164 - 175 12 LOCAL REVENUE - STUDENT ACTIVITIES RIM N 166 - 175 12 LOCAL REVENUE - SUBTACA STR1 N	SURVYEAR	N	001 - 002	2	FISCAL YEAR OF SURVEY (94)
STARR AN 005 - 006 2 POSTAL STATE ABBREVIATION CODES STNAME AN 007 - 031 25 NAME OF THE STATE OR TERRITORY R1A N 032 - 043 12 LOCAL REVENUE - PROPERTY TAX (INDEPENDENT LEA'S) R1B N 044 - 055 12 LOCAL REV - LOC GOVT PROPERTY TAX (IDEPENDENT LEA'S) R1C N 068 - 079 12 LOCAL REV - LOC GOVT NON-PROPERTY TAX (IDEPENDENT LEA'S) R1E N 068 - 079 12 LOCAL REVENUE - INUIDUAL JUITION FRESS R1F N 062 - 103 12 LOCAL REVENUE - TRANSPORT FEES FROM INDIVIDUALS R1H N 104 - 115 12 LOCAL REVENUE - TRANSPORT FEES FROM INDIVIDUALS R1H N 126 - 137 12 LOCAL REVENUE - FORD SERVICES R1U N 164 - 175 12 LOCAL REVENUE - FORD SERVICES R1U N 164 - 175 12 LOCAL REVENUE - FOULTATINES R1L N 164 - 175 12 LOCAL REVENUE - SUBOTAL R1M N 164 - 175 12 <td>FIPS</td> <td>N</td> <td>003 - 004</td> <td>2</td> <td></td>	FIPS	N	003 - 004	2	
R1A N 032 - 043 12 LOCAL REVENUE - PROPERTY TAX (INDEPENDENT LEA'S) R1B N 044 - 055 12 LOCAL REVENUE - NON-PROPERTY TAX (INDEPENDENT LEA'S) R1C N 066 - 079 12 LOCAL REV - LOC GOVT PROPERTY TAX (IDEPENDENT LEA'S) R1D N 068 - 079 12 LOCAL REVENUE - IDIVIDUAL TUTION FEES R1F N 092 - 103 12 LOCAL REVENUE - TUTION FROM LEA'S WITHIN STATE R1G N 014 - 115 12 LOCAL REVENUE - TRANSPORT FEES FROM INDIVIDUALS R1H N 116 - 127 12 LOCAL REVENUE - TRANSPORT FEES FROM INDIVIDUALS R1H N 128 - 139 12 LOCAL REVENUE - TRANSPORT FEES FROM INDIVIDUALS R1I N 128 - 163 12 LOCAL REVENUE - TRANSPORT FEES IEA'S WITHIN STATE R1U N 164 - 177 12 LOCAL REVENUE - STUDENT ACTIVITIES R1L N 164 - 177 12 LOCAL REVENUE - TEXTBOOD SERVICES R1M N 176 - 187 12 LOCAL REVENUE - SUBMORTALEASENCIES R1M	STABR	AN	005 - 006	2	
R1A N 032 - 043 12 LOCAL REVENUE - PROPERTY TAX (INDEPENDENT LEA'S) R1B N 044 - 055 12 LOCAL REVENUE - NON-PROPERTY TAX (INDEPENDENT LEA'S) R1C N 066 - 079 12 LOCAL REV - LOC GOVT PROPERTY TAX (IDEPENDENT LEA'S) R1D N 068 - 079 12 LOCAL REVENUE - IDIVIDUAL TUTION FEES R1F N 092 - 103 12 LOCAL REVENUE - TUTION FROM LEA'S WITHIN STATE R1G N 014 - 115 12 LOCAL REVENUE - TRANSPORT FEES FROM INDIVIDUALS R1H N 116 - 127 12 LOCAL REVENUE - TRANSPORT FEES FROM INDIVIDUALS R1H N 128 - 139 12 LOCAL REVENUE - TRANSPORT FEES FROM INDIVIDUALS R1I N 128 - 163 12 LOCAL REVENUE - TRANSPORT FEES IEA'S WITHIN STATE R1U N 164 - 177 12 LOCAL REVENUE - STUDENT ACTIVITIES R1L N 164 - 177 12 LOCAL REVENUE - TEXTBOOD SERVICES R1M N 176 - 187 12 LOCAL REVENUE - SUBMORTALEASENCIES R1M	STNAME	AN	007 - 031	25	NAME OF THE STATE OR TERRITORY
RLC N 056 - 067 12 LOCAL REV - LOC GOVT PROPERTY TAX (DEPENDENT LEA'S) R1D N 068 - 079 12 LOCAL REVENUE - LOC GOVT NON-PROP TAX (DEPENDENT LEA'S) R1E N 060 - 091 12 LOCAL REVENUE - IDUVIDUAL TUITION FEES R1F N 092 - 103 12 LOCAL REVENUE - TRANSPORT FEES FROM INDUTDUALS R1H N 116 - 127 12 LOCAL REVENUE - TRANSPORT FEES FROM INDUTDUALS R1H N 126 - 137 12 LOCAL REVENUE - TRANSPORT FEES FROM INDUTDUALS R1H N 126 - 163 12 LOCAL REVENUE - TRANSPORT FEES LEA'S WITHIN STATE R1L N 164 - 177 12 LOCAL REVENUE - TEXTBOOK FEES R1H N 152 - 163 12 LOCAL REVENUE - TEXTBOOK FEES R1H N 186 - 199 12 LOCAL REVENUE - SUBTOTAL R2 N 212 - 223 12 REVENUES - DIRECT GRANTS R1M N				12	
RLC N 056 - 067 12 LOCAL REV - LOC GOVT PROPERTY TAX (DEPENDENT LEA'S) R1D N 068 - 079 12 LOCAL REVENUE - LOC GOVT NON-PROP TAX (DEPENDENT LEA'S) R1E N 060 - 091 12 LOCAL REVENUE - IDUVIDUAL TUITION FEES R1F N 092 - 103 12 LOCAL REVENUE - TRANSPORT FEES FROM INDUTDUALS R1H N 116 - 127 12 LOCAL REVENUE - TRANSPORT FEES FROM INDUTDUALS R1H N 126 - 137 12 LOCAL REVENUE - TRANSPORT FEES FROM INDUTDUALS R1H N 126 - 163 12 LOCAL REVENUE - TRANSPORT FEES LEA'S WITHIN STATE R1L N 164 - 177 12 LOCAL REVENUE - TEXTBOOK FEES R1H N 152 - 163 12 LOCAL REVENUE - TEXTBOOK FEES R1H N 186 - 199 12 LOCAL REVENUE - SUBTOTAL R2 N 212 - 223 12 REVENUES - DIRECT GRANTS R1M N		N		12	· · · · · · · · · · · · · · · · · · ·
R1D N 068 - 079 12 LOCAL REV - LOC GOUT NON-PROP TAX (DEPENDENT LEA'S) R1E N 060 - 091 12 LOCAL REVENUE - INDIVIDUAL TUITION FEES R1F N 042 - 103 12 LOCAL REVENUE - TUITION FROM LEA'S WITHIN STATE R1G N 104 - 115 12 LOCAL REVENUE - TRANSPORT FEES FROM INDIVIDUALS R1H N 116 - 127 12 LOCAL REVENUE - TRANSPORT FEES LEA'S WITHIN STATE R1I N 126 - 133 12 LOCAL REVENUE - TRANSPORT FEES LEA'S WITHIN STATE R1I N 140 - 151 12 LOCAL REVENUE - TRANSPORT FEES NUTHIN STATE R1L N 144 - 175 12 LOCAL REVENUE - STUDENT ACTIVITIES R1M N 164 - 175 12 LOCAL REVENUE - STUDENT ACTIVITIES R1M N 168 - 199 12 LOCAL REVENUE - STUDENT ACTIVITIES STR1 N 200 - 211 12 LOCAL REVENUES - SUBTOTAL R2 N 212 - 223 12 REDERAL REVENUES - DIRECT GRANTS R4A N					
R1E N 080 - 091 12 LOCAL REVENUE - INDIVIDUAL TUTION FRES R1F N 092 - 103 12 LOCAL REVENUE - TRANSPORT FRES RIMINISTATE R1G N 116 - 127 12 LOCAL REVENUE - TRANSPORT FRESS FROM INDIVIDUALS R1H N 116 - 127 12 LOCAL REVENUE - TRANSPORT FRESS FROM INDIVIDUALS R1I N 140 - 151 12 LOCAL REVENUE - TRANSPORT FRESS FROM INDIVIDUALS R1J N 140 - 151 12 LOCAL REVENUE - TRANSPORT ACTIVITIES R1L N 164 - 175 12 LOCAL REVENUE - SUBTOTAL OTHER REVENUES R1M N 164 - 187 12 LOCAL REVENUE - SUBTOTAL RESS R1N N 188 - 199 12 LOCAL REVENUE - SUBTOTAL R2 N 212 - 223 12 STATE REVENUES R4M N 236 - 247 12 FEDERAL REVENUES - DIRECT GRANTS R4A N 246 - 255 12 FEDERAL REVENUES - THRU INTERMEDIATE AGENCIES R4D N <td></td> <td>N</td> <td></td> <td>12</td> <td></td>		N		12	
R1GN104 - 11512LOCAL REVENUE - TRANSPORT FEES FROM INDIVIDUALSR1HN116 - 12712LOCAL REVENUE - TRANSPORT FEES LEA'S WITHIN STATER1IN128 - 13912LOCAL REVENUE - EARNINGS ON INVESTMENTSR1JN140 - 15112LOCAL REVENUE - FOOD SERVICESR1KN152 - 16312LOCAL REVENUE - STUDENT ACTIVITIESR1LN164 - 17512LOCAL REVENUE - OTHER REVENUESR1MN176 - 18712LOCAL REVENUE - OTHER REVENUESR1NN188 - 19912LOCAL REVENUE - SUMMER SCHOOL FEESSTR1N200 - 21112LOCAL REVENUE - SUMMER SCHOOL FEESSTR1N224 - 22312REVENUES PROM INTERMEDIATE AGENCIESR3N224 - 23512STATE REVENUES - THEU THE STATER4AN236 - 24712FEDERAL REVENUES - THEU INTERMEDIATE AGENCIESR4BN248 - 25912FEDERAL REVENUES - THEU INTERMEDIATE AGENCIESR4CN260 - 27112FEDERAL REVENUES - SUBTOTALR5N296 - 30712OTHER SOURCES OF REVENUER74N328 - 34312INSTRUCTION EXPENDITURES - SALARIESE11N320 - 33112INSTRUCTION EXPENDITURES - SALARIESE12N324 - 34312INSTRUCTION EXPENDITURES - SALARIESE13N344 - 35512INSTRUCTION EXPENDITURES - SUPORTSE14N356 - 36712 <td>R1E</td> <td>N</td> <td>080 - 091</td> <td>12</td> <td></td>	R1E	N	080 - 091	12	
R1H N 116 - 127 12 LOCAL REVENUE - TRANSPORT FEES LEA'S WITHIN STATE R1J N 128 - 139 12 LOCAL REVENUE - EARNINGS ON INVESTMENTS R1J N 140 - 151 12 LOCAL REVENUE - FOOD SERVICES R1K N 152 - 163 12 LOCAL REVENUE - STUDENT ACTIVITIES R1L N 164 - 175 12 LOCAL REVENUE - STUDENT ACTIVITIES R1M N 188 - 199 12 LOCAL REVENUE - STUDENT ACTIVITIES STR1 N 200 - 211 12 LOCAL REVENUE - SUBTOTAL R2 N 212 - 223 12 REVENUES FOM INTERMEDIATE AGENCIES STR1 N 248 - 259 12 FEDERAL REVENUES - DIRECT GRANTS R4B N 248 - 259 12 FEDERAL REVENUES - DIRECT GRANTS R4B N 248 - 259 12 FEDERAL REVENUES - DIRECT GRANTS R4B N 248 - 295 12 FEDERAL REVENUES - OTHER STR4 N 264 - 295 12 FEDERAL REVENUES - SUBTOTAL <t< td=""><td>R1F</td><td>N</td><td>092 - 103</td><td>12</td><td>LOCAL REVENUE - TUITION FROM LEA'S WITHIN STATE</td></t<>	R1F	N	092 - 103	12	LOCAL REVENUE - TUITION FROM LEA'S WITHIN STATE
R1I N 128 - 139 12 LOCAL REVENUE - EARNINGS ON INVESTMENTS RIJ N 140 - 151 12 LOCAL REVENUE - FOLD SERVICES RIK N 152 - 163 12 LOCAL REVENUE - STUDENT ACTIVITIES RIL N 164 - 175 12 LOCAL REVENUE - OTHER REVENUES RIM N 164 - 175 12 LOCAL REVENUE - SUMMER SCHOOL FEES STR1 N 188 - 199 12 LOCAL REVENUE - SUBTOTAL R2 N 212 - 223 12 REVENUES - DIRECT GRANTS R4A N 236 - 247 12 FEDERAL REVENUES - DIRECT GRANTS R4B N 246 - 259 12 FEDERAL REVENUES - THRU THE STATE R4A N 271 2 FEDERAL REVENUES - THRU THE STATE R4A N 272 - 283 12 FEDERAL REVENUES - THRU THE STATE R4A N 272 - 283 12 FEDERAL REVENUES - THRU THE STATE R4A N 276 - 307 12 FEDERAL REVENUES - SUBTOTAL R5 N 296 - 307 12 OTHER SOURCES OF REVENUE <t< td=""><td>R1G</td><td>N</td><td>104 - 115</td><td>12</td><td>LOCAL REVENUE - TRANSPORT FEES FROM INDIVIDUALS</td></t<>	R1G	N	104 - 115	12	LOCAL REVENUE - TRANSPORT FEES FROM INDIVIDUALS
R1I N 128 - 139 12 LOCAL REVENUE - EARNINGS ON INVESTMENTS R1J N 140 - 151 12 LOCAL REVENUE - FOLD SERVICES R1K N 152 - 163 12 LOCAL REVENUE - STUDENT ACTIVITIES R1L N 164 - 175 12 LOCAL REVENUE - OTHER REVENUES R1M N 166 - 187 12 LOCAL REVENUE - SUMMER SCHOOL FEES STR1 N 200 - 211 12 LOCAL REVENUE - SUBTOTAL R2 N 212 - 223 12 REVENUES SUBTOTAL R3 N 224 - 235 12 STATE REVENUES R4A N 236 - 247 12 FEDERAL REVENUES - THRU INTERMEDIATE AGENCIES R4B N 246 - 259 12 FEDERAL REVENUES - THRU INTERMEDIATE AGENCIES R4D N 272 - 283 12 FEDERAL REVENUES - OTHER STR4 N 246 - 295 12 FEDERAL REVENUES - SUBTOTAL R5 N 206 - 307 12 OTHER SUBLOCES OF REVENUE R11 N 306 - 319 12 INSTRUCTION EXPENDITURES - EMP BENEFITS		N		12	
R1JN140-15112LOCAL REVENUE-FOOD SERVICESR1KN152-16312LOCAL REVENUE-STUDENT ACTIVITIESR1LN164-17512LOCAL REVENUE-STUDENT ACTIVITIESR1MN176-18712LOCAL REVENUE-STUBENT ACTIVITIESR1MN186-19912LOCAL REVENUE-SUBTOTALR2N212-22312REVENUESFOND INTERMEDIATE AGENCIESR3N244-23512STATE REVENUES-DIRECT GRANTSR4AN236-24712FEDERAL REVENUES-DIRECT GRANTSR4BN248-25912FEDERAL REVENUES-THRU THE STATER4CN206-27112FEDERAL REVENUES-THRU THE GENCIESR4DN272-28312FEDERAL REVENUES-SUBTOTALR5N29630712OTAL REVENUES-SUBTOTALR5N206-31112INSTRUCTION EXPENDITURES-SULARESE11N302-31112INSTRUCTION EXPENDITURES-SUPCASED SERVICESE12N344-35512INSTRUCTION EXPENDITURES-OUT-OF-STATE TUITIONE13N344-	R1I	N		12	
R1K N 152 - 163 12 LOCAL REVENUE - STUDENT ACTIVITIES R1L N 164 - 175 12 LOCAL REVENUE - STUDENT ACTIVITIES R1M N 176 - 187 12 LOCAL REVENUE - TEXTBOOK FEES R1N N 188 - 199 12 LOCAL REVENUE - SUMMER SCHOOL FEES STR1 N 200 - 211 12 LOCAL REVENUE - SUBTOTAL R2 N 212 - 223 12 REVENUES DIRCT GRANTS R4 N 236 - 247 12 FEDERAL REVENUES - DIRCT GRANTS R4B N 248 259 12 FEDERAL REVENUES - THRU THE STATE R4C N 260 - 271 12 FEDERAL REVENUES - OTHER STR4 N 284 - 295 12 FEDERAL REVENUES - OTHER STR4 N 284 - 295 12 FEDERAL REVENUES - SUBTOTAL R5 N 296 - 307 12 OTHER SOURCES OF REVENUE R4 N 383 319 12 INSTRUCTION EXPENDITURE	R1J	N		12	
R1L N $164 - 175$ 12 LOCAL REVENUE - OTHER REVENUES R1M N $176 - 187$ 12 LOCAL REVENUE - TEXTBOOK FEES R1N N $188 - 199$ 12 LOCAL REVENUE - SUBMER SCHOOL FEES STR1 N $200 - 211$ 12 LOCAL REVENUE - SUBTOTAL R2 N $212 - 223$ 12 REVENUES FROM INTERMEDIATE AGENCIES R3 N $224 - 235$ 12 STATE REVENUES - DIRECT GRANTS R4A N $246 - 259$ 12 FEDERAL REVENUES - DIRECT GRANTS R4B N $246 - 259$ 12 FEDERAL REVENUES - THRU THE STATE R4C N $260 - 271$ 12 FEDERAL REVENUES - OTHER STR4 N $284 - 295$ 12 FEDERAL REVENUES - SUBTOTAL R5 N $296 - 307$ 12 OTHER SOURCES OF REVENUE E11 N $320 - 331$ 12 INSTRUCTION EXPENDITURES - EMP BENEFITS E13 N $344 - 355$ 12 INSTRUCTION EXPENDITURES - OUT-OF-STATE TUITION E14 N $366 - 367$ 12 INSTRUCTION EXPEND	R1K	N		12	
R1M N 176 - 187 12 LOCAL REVENUE - TEXTBOOK FEES R1N N 188 - 199 12 LOCAL REVENUE - SUMMER SCHOL FEES STR1 N 200 - 211 12 LOCAL REVENUE - SUMMER SCHOL FEES STR1 N 202 - 223 12 REVENUES FROM INTERMEDIATE AGENCIES R3 N 224 - 235 12 STATE REVENUES - DIRECT GRANTS R4M N 236 - 247 12 FEDERAL REVENUES - THRU THE STATE R4D N 248 - 259 12 FEDERAL REVENUES - THRU THE STATE R4C N 260 - 271 12 FEDERAL REVENUES - THRU THE STATE R4D N 272 - 283 12 FEDERAL REVENUES - SUBTOTAL STR4 N 286 - 307 12 OTHER SOURCES OF REVENUE STR4 N 286 - 307 12 OTHAL REVENUE FROM ALL SOURCES E11 N 302 - 331 12 INSTRUCTION EXPENDITURES - SUBLATES E12 N 332 - 343 12 INSTRUCTION EXPENDITURES - PURCHASED SERVICES E14 N 368 - 379 12 INSTRUCTION EXPENDITURES - DUTO	R1L	N		12	
RIN N 188 - 199 12 LOCAL REVENUE - SUBMER SCHOOL FEES STR1 N 200 - 211 12 LOCAL REVENUE - SUBTOTAL R2 N 212 - 223 12 REVENUES FROM INTERMEDIATE AGENCIES R3 N 224 - 235 12 STATE REVENUES - DIRECT GRANTS R4A N 236 - 247 12 FEDERAL REVENUES - DIRECT GRANTS R4B N 248 - 259 12 FEDERAL REVENUES - THRU THE STATE R4C N 260 - 271 12 FEDERAL REVENUES - THRU INTERMEDIATE AGENCIES R4D N 272 - 283 12 FEDERAL REVENUES - OTHER STR4 N 284 - 295 12 FEDERAL REVENUES - SUBTOTAL R5 N 296 - 307 12 OTHER SOURCES OF REVENUE TR N 308 - 319 12 INSTRUCTION EXPENDITURES - SALARIES E11 N 320 - 331 12 INSTRUCTION EXPENDITURES - PURCHASED SERVICES E13 N 344 - 355 12 INSTRUCTION EXPENDITURES - OUT-OF-STATE TUITION E14 N 366 - 367 12 INSTRUCTION EXPENDITU					
STR1N200 - 21112LOCAL REVENUE - SUBTOTALR2N212 - 22312REVENUES FROM INTERMEDIATE AGENCIESR3N224 - 23512STATE REVENUESR4AN236 - 24712FEDERAL REVENUES - DIRECT GRANTSR4BN248 - 25912FEDERAL REVENUES - THRU THE STATER4CN260 - 27112FEDERAL REVENUES - THRU INTERMEDIATE AGENCIESR4DN272 - 28312FEDERAL REVENUES - OTHERSTR4N284 - 29512FEDERAL REVENUES - OTHERSTR4N284 - 29512FEDERAL REVENUES - OTHERSTR4N284 - 29512FEDERAL REVENUES - SUBTOTALR5N296 - 30712OTHER SOURCES OF REVENUETRN308 - 31912INSTRUCTION EXPENDITURES - SALARIESE11N320 - 33112INSTRUCTION EXPENDITURES - EMP BENEFITSE13N344 - 35512INSTRUCTION EXPENDITURES - OUT-OF-STATE TUITIONE14N356 - 36712INSTRUCTION EXPENDITURES - TUITION TO LEA'S IN STATEE16N380 - 39112INSTRUCTION EXPENDITURES - SUPPLIESE17N392 - 40312INSTRUCTION EXPENDITURES - SUBTOTALE212N428 - 43912SUP SRVCS EXP - SALARY - STUDENT SUPPORT SERVICESE13N404 - 41512SUP SRVCS EXP - SALARY - GENERAL ADMINISTRATIONE214N452 - 46312SUP SRVCS EXP - SALA					
R2N $212 - 223$ 12REVENUES FROM INTERMEDIATE AGENCIESR3N $224 - 235$ 12STATE REVENUESR4AN $236 - 247$ 12FEDERAL REVENUES - DIRECT GRANTSR4BN $248 - 259$ 12FEDERAL REVENUES - THRU THE STATER4CN $260 - 271$ 12FEDERAL REVENUES - THRU INTERMEDIATE AGENCIESR4DN $272 - 283$ 12FEDERAL REVENUES - OTHERSTR4N $296 - 307$ 12OTHER SOURCES OF REVENUER5N $296 - 307$ 12OTHER SOURCES OF REVENUER6N $320 - 331$ 12INSTRUCTION EXPENDITURES - SALARIESE11N $322 - 343$ 12INSTRUCTION EXPENDITURES - EMP BENEFITSE13N $344 - 355$ 12INSTRUCTION EXPENDITURES - DUT-OF-STATE TUITIONE14N $366 - 367$ 12INSTRUCTION EXPENDITURES - OUT-OF-STATE TUITIONE15N $368 - 379$ 12INSTRUCTION EXPENDITURES - SUPPLIESE17N $392 - 403$ 12INSTRUCTION EXPENDITURES - SUPPLIESE17N $404 - 415$ 12INSTRUCTION EXPENDITURES - SUPORTYE18N $404 - 451$ 12SUP SRVCS EXP - SALARY - STUDENT SUPPORT SERVICESE212N $428 - 439$ 12SUP SRVCS EXP - SALARY - STUDENT SUPPORT SERVICESE213N $440 - 451$ 12SUP SRVCS EXP - SALARY - OPERATIONS & MAINTENANCEE214N $452 - 463$ 12SUP SRVCS EXP - SALARY - OPERATIONS & MAINTENANC					
R3 N 224 - 235 12 STATE REVENUES R4A N 236 - 247 12 FEDERAL REVENUES - DIRECT GRANTS R4B N 248 - 259 12 FEDERAL REVENUES - THRU THE STATE R4C N 260 - 271 12 FEDERAL REVENUES - THRU INTERMEDIATE AGENCIES R4D N 272 - 283 12 FEDERAL REVENUES - OTHER STR4 N 284 - 295 12 FEDERAL REVENUES - SUBTOTAL R5 N 296 - 307 12 OTHER SOURCES OF REVENUE FR N 308 - 319 12 TOTAL REVENUE FROM ALL SOURCES E11 N 320 - 331 12 INSTRUCTION EXPENDITURES - SALARIES E12 N 332 - 343 12 INSTRUCTION EXPENDITURES - OUT-OF-STATE TUITION E14 N 366 - 367 12 INSTRUCTION EXPENDITURES - OUT-OF-STATE TUITION E15 N 368 - 379 12 INSTRUCTION EXPENDITURES - OUT-OF-STATE TUITION E16 N 390 - 391 12 INSTRUCTION EXPENDITURES - OUT-OF-STATE TUITION E16 N 392 - 403 12 INST					
R4A N 236 - 247 12 FEDERAL REVENUES - DIRECT GRANTS R4B N 248 - 259 12 FEDERAL REVENUES - THRU THE STATE R4C N 260 - 271 12 FEDERAL REVENUES - THRU INTERMEDIATE AGENCIES R4D N 272 - 283 12 FEDERAL REVENUES - OTHER STR4 N 284 - 295 12 FEDERAL REVENUES - SUBTOTAL R5 N 296 - 307 12 OTHER SOURCES OF REVENUE R1 N 308 - 319 12 TOTAL REVENUE FROM ALL SOURCES E11 N 320 - 331 12 INSTRUCTION EXPENDITURES - SALARIES E12 N 332 - 343 12 INSTRUCTION EXPENDITURES - FUPCHASED SERVICES E14 N 356 - 367 12 INSTRUCTION EXPENDITURES - OUT-OF-STATE TUITION E15 N 368 - 379 12 INSTRUCTION EXPENDITURES - SUPPLIES E16 N 380 - 391 12 INSTRUCTION EXPENDITURES - SUPPLIES E17 N 392 - 403 12 INSTRUCTION EXPENDITURES - SUPORTY E18 N 404 - 415 12 INSTRUCTI	R3	N		12	
R4B N 248 - 259 12 FEDERAL REVENUES - THRU THE STATE R4C N 260 - 271 12 FEDERAL REVENUES - THRU INTERMEDIATE AGENCIES R4D N 272 - 283 12 FEDERAL REVENUES - OTHER STR4 N 284 - 295 12 FEDERAL REVENUES - SUBTOTAL R5 N 296 - 307 12 OTHER SOURCES OF REVENUE TR N 308 - 319 12 TOTAL REVENUE FROM ALL SOURCES E11 N 302 - 331 12 INSTRUCTION EXPENDITURES - SALARIES E12 N 332 - 343 12 INSTRUCTION EXPENDITURES - PURCHASED SERVICES E13 N 344 - 355 12 INSTRUCTION EXPENDITURES - OUT-OF-STATE TUITION E14 N 356 - 367 12 INSTRUCTION EXPENDITURES - DUT-OF-STATE TUITION E15 N 368 - 379 12 INSTRUCTION EXPENDITURES - SUPPLIES E17 N 392 - 403 12 INSTRUCTION EXPENDITURES - SUPPLIES E17 N 392 - 403 12 INSTRUCTION EXPENDITURES - SUBTOTAL E18 M 404 - 415 12					
R4CN $260 - 271$ 12FEDERAL REVENUES - THRU INTERMEDIATE AGENCIESR4DN $272 - 283$ 12FEDERAL REVENUES - OTHERSTR4N $284 - 295$ 12FEDERAL REVENUES - SUBTOTALR5N $296 - 307$ 12OTHER SOURCES OF REVENUER5N $296 - 307$ 12OTHER SOURCES OF REVENUETRN $320 - 331$ 12INSTRUCTION EXPENDITURES - SALARIESE11N $320 - 331$ 12INSTRUCTION EXPENDITURES - PURCHASED SERVICESE13N $344 - 355$ 12INSTRUCTION EXPENDITURES - PURCHASED SERVICESE14N $356 - 367$ 12INSTRUCTION EXPENDITURES - OUT-OF-STATE TUITIONE15N $368 - 379$ 12INSTRUCTION EXPENDITURES - SUPPLIESE16N $380 - 391$ 12INSTRUCTION EXPENDITURES - SUPPLIESE17N $392 - 403$ 12INSTRUCTION EXPENDITURES - SUPPLIESE18N $404 - 415$ 12INSTRUCTION EXPENDITURES - OTHERSTE1N $416 - 427$ 12INSTRUCTION EXPENDITURES - SUBTOTALE212N $428 - 439$ 12SUP SRVCS EXP - SALARY - INSTRUCTIONAL STAFF SUPPORTE214N $452 - 463$ 12SUP SRVCS EXP - SALARY - GENERAL ADMINISTRATIONE215N $464 - 475$ 12SUP SRVCS EXP - SALARY - GENERAL ADMINISTRATIONE216N $464 - 475$ 12SUP SRVCS EXP - SALARY - OPERATIONS & MAINTENANCEE217N $488 - 499$ 12SUP SRVCS E		N		12	
R4DN272 - 28312FEDERAL REVENUES - OTHERSTR4N284 - 29512FEDERAL REVENUES - SUBTOTALR5N296 - 30712OTHER SOURCES OF REVENUETRN308 - 31912TOTAL REVENUE FROM ALL SOURCESE11N320 - 33112INSTRUCTION EXPENDITURES - SALARIESE12N332 - 34312INSTRUCTION EXPENDITURES - PURCHASED SERVICESE13N344 - 35512INSTRUCTION EXPENDITURES - PURCHASED SERVICESE14N356 - 36712INSTRUCTION EXPENDITURES - OUT-OF-STATE TUITIONE15N368 - 37912INSTRUCTION EXPENDITURES - SUPPLIESE16N380 - 39112INSTRUCTION EXPENDITURES - SUPPLIESE17N392 - 40312INSTRUCTION EXPENDITURES - SUPPLIESE18N404 - 41512INSTRUCTION EXPENDITURES - SUBTOTALE212N428 - 43912SUP SRVCS EXP - SALARY - SUBONT SUPPORT SERVICESE213N440 - 45112SUP SRVCS EXP - SALARY - GENERAL ADMINISTRATIONE214N452 - 46312SUP SRVCS EXP - SALARY - COLL ADMINISTRATIONE215N464 - 47512SUP SRVCS EXP - SALARY - OPERATIONS & MAINTENANCEE216N476 - 48712SUP SRVCS EXP - SALARY - OTHER SERVICESF218N500 - 51112SUP SRVCS EXP - SALARY - OTHER SERVICESF218N500 - 51112SUP SRVCS EXP - SALARY - OTHER SERVICES <td></td> <td></td> <td></td> <td></td> <td></td>					
STR4N284 - 29512FEDERAL REVENUES - SUBTOTALR5N296 - 30712OTHER SOURCES OF REVENUETRN308 - 31912TOTAL REVENUE FROM ALL SOURCESE11N320 - 33112INSTRUCTION EXPENDITURES - SALARIESE12N332 - 34312INSTRUCTION EXPENDITURES - EMP BENEFITSE13N344 - 35512INSTRUCTION EXPENDITURES - PURCHASED SERVICESE14N356 - 36712INSTRUCTION EXPENDITURES - OUT-OF-STATE TUITIONE15N368 - 37912INSTRUCTION EXPENDITURES - TUITION TO LEA'S IN STATEE16N380 - 39112INSTRUCTION EXPENDITURES - PROPERTYE18N404 - 41512INSTRUCTION EXPENDITURES - OTHERSTE1N416 - 42712INSTRUCTION EXPENDITURES - SUBTOTALE212N428 - 43912SUP SRVCS EXP - SALARY - STUDENT SUPPORT SERVICESE213N440 - 45112SUP SRVCS EXP - SALARY - INSTRUCTIONAL STAFF SUPPORTE214N452 - 46312SUP SRVCS EXP - SALARY - GENERAL ADMINISTRATIONE215N464 - 47512SUP SRVCS EXP - SALARY - OPERATIONS & MAINTENANCEE216N476 - 48712SUP SRVCS EXP - SALARY - OPERATIONS & MAINTENANCEE216N476 - 48712SUP SRVCS EXP - SALARY - OPERATIONS & MAINTENANCEE214N452 - 52312SUP SRVCS EXP - SALARY - OTHER SERVICESTE21N512 - 52312 <td></td> <td></td> <td></td> <td>12</td> <td></td>				12	
TRN308 - 31912TOTAL REVENUE FROM ALL SOURCESE11N320 - 33112INSTRUCTION EXPENDITURES - SALARIESE12N332 - 34312INSTRUCTION EXPENDITURES - EMP BENEFITSE13N344 - 35512INSTRUCTION EXPENDITURES - PURCHASED SERVICESE14N356 - 36712INSTRUCTION EXPENDITURES - OUT-OF-STATE TUITIONE15N368 - 37912INSTRUCTION EXPENDITURES - TUITION TO LEA'S IN STATEE16N380 - 39112INSTRUCTION EXPENDITURES - SUPPLIESE17N392 - 40312INSTRUCTION EXPENDITURES - OTHERSTE1N416 - 42712INSTRUCTION EXPENDITURES - OTHERSTE1N416 - 42712INSTRUCTION EXPENDITURES - SUBTOTALE212N428 - 43912SUP SRVCS EXP - SALARY - STUDENT SUPPORT SERVICESE213N440 - 45112SUP SRVCS EXP - SALARY - INSTRUCTIONAL STAFF SUPPORTE214N452 - 46312SUP SRVCS EXP - SALARY - GENERAL ADMINISTRATIONE215N464 - 47512SUP SRVCS EXP - SALARY - OPERATIONS & MAINTENANCEE217N488 - 49912SUP SRVCS EXP - SALARY - OPERATIONS & MAINTENANCEE218N500 - 51112SUP SRVCS EXP - SALARY - OTHER SERVICESTE21N512 - 52312SUP SRVCS EXP - SALARY - SUBTOTAL					
TRN308 - 31912TOTAL REVENUE FROM ALL SOURCESE11N320 - 33112INSTRUCTION EXPENDITURES - SALARIESE12N332 - 34312INSTRUCTION EXPENDITURES - EMP BENEFITSE13N344 - 35512INSTRUCTION EXPENDITURES - PURCHASED SERVICESE14N356 - 36712INSTRUCTION EXPENDITURES - OUT-OF-STATE TUITIONE15N368 - 37912INSTRUCTION EXPENDITURES - TUITION TO LEA'S IN STATEE16N380 - 39112INSTRUCTION EXPENDITURES - SUPPLIESE17N392 - 40312INSTRUCTION EXPENDITURES - OTHERSTE1N416 - 42712INSTRUCTION EXPENDITURES - OTHERSTE1N416 - 42712INSTRUCTION EXPENDITURES - SUBTOTALE212N428 - 43912SUP SRVCS EXP - SALARY - STUDENT SUPPORT SERVICESE213N440 - 45112SUP SRVCS EXP - SALARY - INSTRUCTIONAL STAFF SUPPORTE214N452 - 46312SUP SRVCS EXP - SALARY - GENERAL ADMINISTRATIONE215N464 - 47512SUP SRVCS EXP - SALARY - OPERATIONS & MAINTENANCEE217N488 - 49912SUP SRVCS EXP - SALARY - OPERATIONS & MAINTENANCEE218N500 - 51112SUP SRVCS EXP - SALARY - OTHER SERVICESTE21N512 - 52312SUP SRVCS EXP - SALARY - SUBTOTAL	R5	N	296 - 307	12	OTHER SOURCES OF REVENUE
E12N332 - 34312INSTRUCTION EXPENDITURES - EMP BENEFITSE13N344 - 35512INSTRUCTION EXPENDITURES - PURCHASED SERVICESE14N356 - 36712INSTRUCTION EXPENDITURES - OUT-OF-STATE TUITIONE15N368 - 37912INSTRUCTION EXPENDITURES - TUITION TO LEA'S IN STATEE16N380 - 39112INSTRUCTION EXPENDITURES - SUPPLIESE17N392 - 40312INSTRUCTION EXPENDITURES - PROPERTYE18N404 - 41512INSTRUCTION EXPENDITURES - OTHERSTE1N416 - 42712INSTRUCTION EXPENDITURES - SUBTOTALE212N428 - 43912SUP SRVCS EXP - SALARY - STUDENT SUPPORT SERVICESE213N440 - 45112SUP SRVCS EXP - SALARY - GENERAL ADMINISTRATIONE214N452 - 46312SUP SRVCS EXP - SALARY - OPERATIONS & MAINTENANCEE215N464 - 47512SUP SRVCS EXP - SALARY - OPERATIONS & MAINTENANCEE216N476 - 48712SUP SRVCS EXP - SALARY - OPERATIONS & MAINTENANCEE217N488 - 49912SUP SRVCS EXP - SALARY - STUDENT TRANSPORTATIONE218N500 - 51112SUP SRVCS EXP - SALARY - OTHER SERVICESTE21N512 - 52312SUP SRVCS EXP - SALARY - SUBTOTAL	TR	N		12	
E12N332 - 34312INSTRUCTION EXPENDITURES - EMP BENEFITSE13N344 - 35512INSTRUCTION EXPENDITURES - PURCHASED SERVICESE14N356 - 36712INSTRUCTION EXPENDITURES - OUT-OF-STATE TUITIONE15N368 - 37912INSTRUCTION EXPENDITURES - TUITION TO LEA'S IN STATEE16N380 - 39112INSTRUCTION EXPENDITURES - SUPPLIESE17N392 - 40312INSTRUCTION EXPENDITURES - PROPERTYE18N404 - 41512INSTRUCTION EXPENDITURES - OTHERSTE1N416 - 42712INSTRUCTION EXPENDITURES - SUBTOTALE212N428 - 43912SUP SRVCS EXP - SALARY - STUDENT SUPPORT SERVICESE213N440 - 45112SUP SRVCS EXP - SALARY - GENERAL ADMINISTRATIONE214N452 - 46312SUP SRVCS EXP - SALARY - GENERAL ADMINISTRATIONE215N464 - 47512SUP SRVCS EXP - SALARY - OPERATIONS & MAINTENANCEE217N488 - 49912SUP SRVCS EXP - SALARY - OPERATIONS & MAINTENANCEE218N500 - 51112SUP SRVCS EXP - SALARY - STUDENT TRANSPORTATIONE218N500 - 51112SUP SRVCS EXP - SALARY - OTHER SERVICESTE21N512 - 52312SUP SRVCS EXP - SALARY - SUBTOTAL	E11	N	320 - 331	12	INSTRUCTION EXPENDITURES - SALARIES
E13N344 - 35512INSTRUCTION EXPENDITURES - PURCHASED SERVICESE14N356 - 36712INSTRUCTION EXPENDITURES - OUT-OF-STATE TUITIONE15N368 - 37912INSTRUCTION EXPENDITURES - TUITION TO LEA'S IN STATEE16N380 - 39112INSTRUCTION EXPENDITURES - SUPPLIESE17N392 - 40312INSTRUCTION EXPENDITURES - PROPERTYE18N404 - 41512INSTRUCTION EXPENDITURES - OTHERSTE1N416 - 42712INSTRUCTION EXPENDITURES - SUBTOTALE212N428 - 43912SUP SRVCS EXP - SALARY - STUDENT SUPPORT SERVICESE213N440 - 45112SUP SRVCS EXP - SALARY - INSTRUCTIONAL STAFF SUPPORTE214N452 - 46312SUP SRVCS EXP - SALARY - GENERAL ADMINISTRATIONE215N464 - 47512SUP SRVCS EXP - SALARY - OPERATIONS & MAINTENANCEE216N476 - 48712SUP SRVCS EXP - SALARY - OPERATIONS & MAINTENANCEE217N488 - 49912SUP SRVCS EXP - SALARY - STUDENT TRANSPORTATIONE218N500 - 51112SUP SRVCS EXP - SALARY - OTHER SERVICESTE21N512 - 52312SUP SRVCS EXP - SALARY - SUBTOTAL	E12	Ν		12	
E15N368 - 37912INSTRUCTION EXPENDITURES - TUITION TO LEA'S IN STATEE16N380 - 39112INSTRUCTION EXPENDITURES - SUPPLIESE17N392 - 40312INSTRUCTION EXPENDITURES - PROPERTYE18N404 - 41512INSTRUCTION EXPENDITURES - OTHERSTE1N416 - 42712INSTRUCTION EXPENDITURES - SUBTOTALE212N428 - 43912SUP SRVCS EXP - SALARY - STUDENT SUPPORT SERVICESE213N440 - 45112SUP SRVCS EXP - SALARY - INSTRUCTIONAL STAFF SUPPORTE214N452 - 46312SUP SRVCS EXP - SALARY - GENERAL ADMINISTRATIONE215N464 - 47512SUP SRVCS EXP - SALARY - OPERATIONS & MAINTENANCEE216N476 - 48712SUP SRVCS EXP - SALARY - OPERATIONS & MAINTENANCEE217N488 - 49912SUP SRVCS EXP - SALARY - STUDENT TRANSPORTATIONE218N500 - 51112SUP SRVCS EXP - SALARY - OTHER SERVICESTE21N512 - 52312SUP SRVCS EXP - SALARY - SUBTOTAL	E13	N		12	
E16N380 - 39112INSTRUCTION EXPENDITURES - SUPPLIESE17N392 - 40312INSTRUCTION EXPENDITURES - PROPERTYE18N404 - 41512INSTRUCTION EXPENDITURES - OTHERSTE1N416 - 42712INSTRUCTION EXPENDITURES - SUBTOTALE212N428 - 43912SUP SRVCS EXP - SALARY - STUDENT SUPPORT SERVICESE213N440 - 45112SUP SRVCS EXP - SALARY - INSTRUCTIONAL STAFF SUPPORTE214N452 - 46312SUP SRVCS EXP - SALARY - GENERAL ADMINISTRATIONE215N464 - 47512SUP SRVCS EXP - SALARY - OPERATIONS & MAINTENANCEE216N476 - 48712SUP SRVCS EXP - SALARY - OPERATIONS & MAINTENANCEE217N488 - 49912SUP SRVCS EXP - SALARY - STUDENT TRANSPORTATIONE218N500 - 51112SUP SRVCS EXP - SALARY - OTHER SERVICESTE21N512 - 52312SUP SRVCS EXP - SALARY - SUBTOTAL	E14	N	356 - 367	12	INSTRUCTION EXPENDITURES - OUT-OF-STATE TUITION
E17N392 - 40312INSTRUCTION EXPENDITURES - PROPERTYE18N404 - 41512INSTRUCTION EXPENDITURES - OTHERSTE1N416 - 42712INSTRUCTION EXPENDITURES - SUBTOTALE212N428 - 43912SUP SRVCS EXP - SALARY - STUDENT SUPPORT SERVICESE213N440 - 45112SUP SRVCS EXP - SALARY - INSTRUCTIONAL STAFF SUPPORTE214N452 - 46312SUP SRVCS EXP - SALARY - GENERAL ADMINISTRATIONE215N464 - 47512SUP SRVCS EXP - SALARY - OPERATIONS & MAINTENANCEE216N476 - 48712SUP SRVCS EXP - SALARY - OPERATIONS & MAINTENANCEE217N488 - 49912SUP SRVCS EXP - SALARY - STUDENT TRANSPORTATIONE218N500 - 51112SUP SRVCS EXP - SALARY - OTHER SERVICESTE21N512 - 52312SUP SRVCS EXP - SALARY - SUBTOTAL	E15	Ν	368 - 379	12	INSTRUCTION EXPENDITURES- TUITION TO LEA'S IN STATE
E17N392 - 40312INSTRUCTION EXPENDITURES - PROPERTYE18N404 - 41512INSTRUCTION EXPENDITURES - OTHERSTE1N416 - 42712INSTRUCTION EXPENDITURES - SUBTOTALE212N428 - 43912SUP SRVCS EXP - SALARY - STUDENT SUPPORT SERVICESE213N440 - 45112SUP SRVCS EXP - SALARY - INSTRUCTIONAL STAFF SUPPORTE214N452 - 46312SUP SRVCS EXP - SALARY - GENERAL ADMINISTRATIONE215N464 - 47512SUP SRVCS EXP - SALARY - OPERATIONS & MAINTENANCEE216N476 - 48712SUP SRVCS EXP - SALARY - OPERATIONS & MAINTENANCEE217N488 - 49912SUP SRVCS EXP - SALARY - STUDENT TRANSPORTATIONE218N500 - 51112SUP SRVCS EXP - SALARY - OTHER SERVICESTE21N512 - 52312SUP SRVCS EXP - SALARY - SUBTOTAL	E16	N		12	
STE1N416 - 42712INSTRUCTION EXPENDITURES - SUBTOTALE212N428 - 43912SUP SRVCS EXP - SALARY - STUDENT SUPPORT SERVICESE213N440 - 45112SUP SRVCS EXP - SALARY - INSTRUCTIONAL STAFF SUPPORTE214N452 - 46312SUP SRVCS EXP - SALARY - GENERAL ADMINISTRATIONE215N464 - 47512SUP SRVCS EXP - SALARY - SCHOOL ADMINISTRATIONE216N476 - 48712SUP SRVCS EXP - SALARY - OPERATIONS & MAINTENANCEE217N488 - 49912SUP SRVCS EXP - SALARY - STUDENT TRANSPORTATIONE218N500 - 51112SUP SRVCS EXP - SALARY - OTHER SERVICESTE21N512 - 52312SUP SRVCS EXP - SALARY - SUBTOTAL	E17	N	392 - 403	12	INSTRUCTION EXPENDITURES - PROPERTY
E212N428 - 43912SUP SRVCSEXP - SALARY - STUDENT SUPPORT SERVICESE213N440 - 45112SUP SRVCSEXP - SALARY - INSTRUCTIONAL STAFF SUPPORTE214N452 - 46312SUP SRVCSEXP - SALARY - GENERAL ADMINISTRATIONE215N464 - 47512SUP SRVCSEXP - SALARY - SCHOOL ADMINISTRATIONE216N476 - 48712SUP SRVCSEXP - SALARY - OPERATIONS & MAINTENANCEE217N488 - 49912SUP SRVCSEXP - SALARY - STUDENT TRANSPORTATIONE218N500 - 51112SUP SRVCSEXP - SALARY - OTHER SERVICESTE21N512 - 52312SUP SRVCSEXP - SALARY - SUBTOTAL	E18	N	404 - 415	12	INSTRUCTION EXPENDITURES - OTHER
E213N440 - 45112SUP SRVCSEXP-SALARY - INSTRUCTIONAL STAFFSUPPORTE214N452 - 46312SUP SRVCSEXP - SALARY - GENERAL ADMINISTRATIONE215N464 - 47512SUP SRVCSEXP - SALARY - SCHOOL ADMINISTRATIONE216N476 - 48712SUP SRVCSEXP - SALARY - OPERATIONS & MAINTENANCEE217N488 - 49912SUP SRVCSEXP - SALARY - STUDENT TRANSPORTATIONE218N500 - 51112SUP SRVCSEXP - SALARY - OTHER SERVICESTE21N512 - 52312SUP SRVCSEXP - SALARY - SUBTOTAL	STE1	N	416 - 427	12	INSTRUCTION EXPENDITURES - SUBTOTAL
E213N440 - 45112SUP SRVCSEXP- SALARY - INSTRUCTIONAL STAFF SUPPORTE214N452 - 46312SUP SRVCSEXP - SALARY - GENERAL ADMINISTRATIONE215N464 - 47512SUP SRVCSEXP - SALARY - SCHOOL ADMINISTRATIONE216N476 - 48712SUP SRVCSEXP - SALARY - OPERATIONS & MAINTENANCEE217N488 - 49912SUP SRVCSEXP - SALARY - STUDENT TRANSPORTATIONE218N500 - 51112SUP SRVCSEXP - SALARY - OTHER SERVICESTE21N512 - 52312SUP SRVCSEXP - SALARY - SUBTOTAL	E212	N	428 - 439	12	SUP SRVCS EXP - SALARY - STUDENT SUPPORT SERVICES
E214N452 - 46312SUP SRVCSEXP - SALARY - GENERAL ADMINISTRATIONE215N464 - 47512SUP SRVCSEXP - SALARY - SCHOOL ADMINISTRATIONE216N476 - 48712SUP SRVCSEXP - SALARY - OPERATIONS & MAINTENANCEE217N488 - 49912SUP SRVCSEXP - SALARY - STUDENT TRANSPORTATIONE218N500 - 51112SUP SRVCSEXP - SALARY - OTHER SERVICESTE21N512 - 52312SUP SRVCSEXP - SALARY - SUBTOTAL		N		12	
E216N476 - 48712SUP SRVCS EXP - SALARY - OPERATIONS & MAINTENANCEE217N488 - 49912SUP SRVCS EXP - SALARY - STUDENT TRANSPORTATIONE218N500 - 51112SUP SRVCS EXP - SALARY - OTHER SERVICESTE21N512 - 52312SUP SRVCS EXP - SALARY - SUBTOTAL	E214	N	452 - 463	12	SUP SRVCS EXP - SALARY - GENERAL ADMINISTRATION
E217N488 - 49912SUP SRVCS EXP - SALARY - STUDENT TRANSPORTATIONE218N500 - 51112SUP SRVCS EXP - SALARY - OTHER SERVICESTE21N512 - 52312SUP SRVCS EXP - SALARY - SUBTOTAL	E215	N	464 - 475	12	SUP SRVCS EXP - SALARY - SCHOOL ADMINISTRATION
E218N500 - 51112SUP SRVCS EXP - SALARY - OTHER SERVICESTE21N512 - 52312SUP SRVCS EXP - SALARY - SUBTOTAL	E216	N	476 - 487	12	SUP SRVCS EXP - SALARY - OPERATIONS & MAINTENANCE
E218N500 - 51112SUP SRVCS EXP - SALARY - OTHER SERVICESTE21N512 - 52312SUP SRVCS EXP - SALARY - SUBTOTAL					
TE21 N 512 - 523 12 SUP SRVCS EXP - SALARY - SUBTOTAL		N			
			524 - 535		SUP SRVCS EXP - EMPLOYEE BENEFITS - STUDENT SUPPORT
E223 N 536 - 547 12 SUP EXP - EMPLOYEE BENEFITS - INSTRUCT STAFF SUP					
E224 N 548 - 559 12 SUP EXP - EMPLOYEE BENEFITS - GENERAL ADMIN					
E225 N 560 - 571 12 SUP EXP - EMPLOYEE BENEFITS - SCHOOL ADMIN					
E226 N 572 - 583 12 SUP EXP - EMPLOYEE BENEFITS - OPERATIONS & MAINT	E226	N	572 - 583	12	SUP EXP - EMPLOYEE BENEFITS - OPERATIONS & MAINT

Name	Туре	Position	Lengt	h Description
E227	Ν	584 - 595	12	SUP EXP - EMPLOYEE BENEFITS - STUDENT TRANSPORT
E228	N	596 - 607	12	SUP EXP - EMPLOYEE BENEFITS - OTHER SERVICES
TE22	N	608 - 619	12	SUP EXP - EMPLOYEE BENEFITS - SUBTOTAL
E232	N	620 - 631	12	SUP EXP - PURCHASED SERVICES - STUDENT SUPPORT
E233	N	632 - 643	12	SUP EXP - PURCHASED SERVICES - INSTRUCT STAFF SUP
E234	N	644 - 655	12	SUP EXP - PURCHASED SERVICES - GENERAL ADMIN
E235 E236	N N	656 - 667 668 - 679	12 12	SUP EXP - PURCHASED SERVICES - SCHOOL ADMIN SUP EXP - PURCHASED SERVICES - OPERATIONS & MAINT
E230	N	680 - 691	12	SUP EXP - PURCHASED SERVICES - OFERATIONS & MAINI SUP EXP - PURCHASED SERVICES - STUDENT TRANSPORT
E238	N	692 - 703	12	SUP EXP - PURCHASED SERVICES - OTHER SERVICES
TE23	N	704 - 715	12	SUP EXP - PURCHASED SERVICES - SUBTOTAL
E242	Ν	716 - 727	12	SUP EXP - SUPPLIES - STUDENT SUPPORT
E243	Ν	728 - 739	12	SUP EXP - SUPPLIES - INSTRUCTIONAL STAFF SUPPORT
E244	N	740 - 751	12	SUP EXP - SUPPLIES - GENERAL ADMINISTRATION
E245	N	752 - 763	12	SUP EXP - SUPPLIES - SCHOOL ADMINISTRATION
E246	N	764 - 775	12	SUP EXP - SUPPLIES - OPERATIONS & MAINTENANCE
E247	N	776 - 787	12	SUP EXP - SUPPLIES - STUDENT TRANSPORTATION
E248 TE24	N N	788 - 799 800 - 811	12 12	SUP EXP - SUPPLIES - OTHER SERVICES SUP EXP - SUPPLIES - SUBTOTAL
E252	N	812 - 823	12	SUP EXP - PROPERTY - STUDENT SSUPPORT SERVICES
E253	N	824 - 835	12	SUP EXP - PROPERTY - INSTRUCTIONAL STAFF SUPPORT
E254	N	836 - 847	12	SUP EXP - PROPERTY - GENERAL ADMINISTRATION
E255	Ν	848 - 859	12	SUP EXP - PROPERTY - SCHOOL ADMINISTRATION
E256	Ν	860 - 871	12	SUP EXP - PROPERTY - OPERATIONS & MAINTENANCE
E257	N	872 - 883	12	SUP EXP - PROPERTY - STUDENT TRANSPORTATION
E258	Ν	884 - 895	12	SUP EXP - PROPERTY - OTHER SERVICES
TE25	N	896 - 907	12	SUP EXP - PROPERTY - SUBTOTAL
E262	N	908 - 919	12	SUP EXP - OTHER - STUDENT SUPPORT SERVICES
E263 E264	N N	920 - 931 932 - 943	12 12	SUP EXP - OTHER - INSTRUCTIONAL STAFF SUPPORT SUP EXP - OTHER - GENERAL ADMINISTRATION
E265	N	932 - 943 944 - 955	12	SUP EXP - OTHER - GENERAL ADMINISTRATION SUP EXP - OTHER - SCHOOL ADMINISTRATION
E266	N	956 - 967	12	SUP EXP - OTHER - OPERATIONS & MAINTENANCE
E267	N	968 - 979	12	SUP EXP - OTHER - STUDENT TRANSPORTATION
E268	Ν	980 - 991	12	SUP EXP - OTHER - OTHER SERVICES
TE26	Ν	992 - 1003	12	SUP EXP - OTHER - SUBTOTAL
STE22	N	1004 - 1015	12	SUP EXP - SUBTOTAL - STUDENT SUPPORT SERVICES
STE23	Ν	1016 - 1027	12	SUP EXP - SUBTOTAL - INSTRUCTIONAL STAFF SUPPORT
STE24	N	1028 - 1039	12	SUP EXP - SUBTOTAL - GENERAL ADMINISTRATION
STE25	N	1040 - 1051	12	SUP EXP - SUBTOTAL - SCHOOL ADMINISTRATION
STE26 STE27	N N	1052 - 1063 1064 - 1075	12 12	SUP EXP - SUBTOTAL - OPERATIONS & MAINTENANCE SUP EXP - SUBTOTAL - STUDENT TRANSPORTATION
STE28	N	1076 - 1075	12	SUP EXP - SUBTOTAL - STUDENT TRANSPORTATION SUP EXP - SUBTOTAL - OTHER SERVICES
STE2T	N	1088 - 1099	12	SUP EXP - TOTAL SUPPORT SERVICES
E3A11	N	1100 - 1111	12	NON-INSTRUCT EXP - FOOD SERVICES - SALARIES
E3A12	Ν	1112 - 1123	12	NON-INSTRUCT EXP - FOOD SERVICES- EMPLOYEE BENEFITS
E3A13	Ν	1124 - 1135	12	NON-INSTRUCT EXP - FOOD SERVICES - PURCHASED SERV
E3A14	Ν	1136 - 1147	12	NON-INSTRUCT EXP - FOOD SERVICES - SUPPLIES
E3A2	Ν	1148 - 1159	12	NON-INSTRUCT EXP - FOOD SERVICES - PROPERTY
E3A16	N	1160 - 1171	12	NON-INSTRUCT EXP - FOOD SERVICES - OTHER
E3A1	N	1172 - 1183	12	NON-INSTRUCT EXP - FOOD SERVICES SUBTOTAL
E3B11	N	1184 - 1195	12	NON-INSTRUCT EXP - ENTERPRISE OPERATIONS - SALARIES
E3B12 E3B13	N N	1196 - 1207 1208 - 1219	12 12	NON-INSTRUCT EXP- ENTERPRISE OP - EMPLOYEE BENEFITS NON-INSTRUCT EXP - ENTERPRISE OP - PURCHASED SERV
E3B14	N	1208 - 1219 1220 - 1231	12	NON-INSTRUCT EXP - ENTERPRISE OF - FORCHASED SERV NON-INSTRUCT EXP - ENTERPRISE OPERATIONS - SUPPLIES
E3B2	N	1232 - 1243	12	NON INSTRUCT EXP ENTERPRISE OPERATIONS SOFFICES
E3B16	N	1244 - 1255	12	NON-INSTR EXP - ENTERPRISE OPERATIONS - OTHER
E3B1	Ν	1256 - 1267	12	NON-INSTR EXP - ENTERPRISE OPERATIONS - SUBTOTAL
STE3	N	1268 - 1279	12	NON-INSTRUCTIONAL EXPENDIURES - SUBTOTAL
E4A1	N	1280 - 1291	12	DIRECT PROGRAM SUPPORT - TEXTBOOKS (NONPROPERTY)
E4A2	N	1292 - 1303	12	DIRECT PROGRAM SUPPORT - TEXTBOOKS (PROPERTY)
E4B1	N	1304 - 1315	12	DIRECT PROGRAM SUPPORT- STUDENT TRANSPORT (NONPROP)
E4B2	Ν	1316 - 1327	12	DIRECT PROGRAM SUP - STUDENT TRANSPORT (PROPERTY)

Name	Туре	Position	Lengt	h Description
E4C1	Ν	1328 - 1339	12	DIRECT PROGRAM SUP- EMPLOYEE BENEFITS (NONPROPERTY)
E4C2	N	1340 - 1351	12	DIRECT PROGRAM SUP - EMPLOYEE BENEFITS (PROPERTY)
E4D	N	1352 - 1363	12	DIRECT PROGRAM SUPPORT - PRIVATE SCHOOL STUDENTS
E4E1	N	1364 - 1375	12	DIRECT PROGRAM SUPPORT - OTHER (NONPROPERTY)
E4E2	N	1376 - 1387	12	DIRECT PROGRAM SUPPORT - OTHER (PROPERTY)
STE4	N	1388 - 1399	12	DIRECT PROGRAM SUPPORT - SUBTOTAL
TE5 E611	N N	1400 - 1411 1412 - 1423	12 12	CURRENT EXPENDITURES (FOR PUBLIC EL-SEC EDUCATION) FACILITIES ACOUISITION - NON-PROPERTY - LEA STAFF
E612	N	1424 - 1435	12	FACILITIES ACQUISITION - NON-PROPERTY - CONTRACTED
E61	N	1436 - 1447	12	FACILITIES ACQUISITION - NON-PROPERTY SUBTOTAL
E62A	N	1448 - 1459	12	FACILITIES ACQUISITION - PROPERTY - LAND
E62B	N	1460 - 1471	12	FACILITIES ACQUISITION - PROPERTY - BUILDINGS
E62	N	1472 - 1483	12	FACIL ACQUIS- PROPERTY- LAND AND BUILDINGS SUBTOTAL
E63	N	1484 - 1495	12	FACILITIES ACQUISITION - PROPERTY - EQUIPMENT
STE63	N	1496 - 1507	12	FACILITIES ACQUIS (PROPERTY & NONPROPERTY) SUBTOTAL
E7A1	N	1508 - 1519	12	OTHER USE - DEBT SERVICES - INTEREST ON DEBT
E7A2	N	1520 - 1531	12	OTHER USE - DEBT SERVICES - REDEMPTION OF PRINCIPAL
STE7 E81	N	1532 - 1543	12 12	OTHER USE - DEBT SERVICES SUBTOTAL
E82	N N	1544 - 1555 1556 - 1567	12	COMMUNITY SERVICES - NON-PROPERTY COMMUNITY SERVICES - PROPERTY
E9A	N	1568 - 1579	12	DIRECT COST PROGRAMS - NON-PUB SCHOOLS
E9B	N	1580 - 1591	12	DIRECT COST PROGRAMS - ADULT EDUCATION
E9C	N	1592 - 1603	12	DIRECT COST PROGRAMS - COMMUNITY COLLEGES
E9D	N	1604 - 1615	12	DIRECT COST PROGRAMS - OTHER
E91	N	1616 - 1627	12	DIRECT COST PROGRAMS - PROPERTY
STE9	N	1628 - 1639	12	DIRECT COST PROGRAMS - SUBTOTAL
TE10	N	1640 - 1651	12	TOTAL PROPERTY EXPENDITURES
TE11	N	1652 - 1663	12	TOTAL EXPENDITURES FOR EDUCATION P.11
X12C	N	1664 - 1675	12	EXCLUSIONS FOR PL-100-297 - CHAPTER 1
X12D	N	1676 - 1687	12	EXCLUSIONS FOR PL-100-297 - CHAPTER 1 CARRYOVER
X12E X12F	N N	1688 - 1699 1700 - 1711	12 12	EXCLUSIONS FOR PL-100-297 - CHAPTER 2 EXCLUSIONS FOR PL-100-297 - CHAPTER 2 CARRYOVER
TX12	N	1700 - 1711 1712 - 1723	12	TOTAL EXCLUSIONS FOR PL-100-297 - CHAPTER 2 CARRIOVER
NCE13	N	1724 - 1735	12	NET CURRENT EXPENDITURES
ADA	N	1736 - 1747	12	ADA (STATE AND NCES DEFINITION)
A14A	N	1748 - 1759	12	ADA (STATE DEFINITION)
A14B	N	1760 - 1771	12	ADA (NCES DEFINITION)
MEMBER93	N	1772 - 1783	12	TOTAL STUDENT MEMBERSHIP (FALL ENROLLMENT)
IR1A	AN	1784 - 1784	1	IMP FLAG LOCAL REV - PROPERTY TAX
IR1B	AN	1785 - 1785	1	IMP FLAG LOCAL REV - NON-PROPERTY TAX
IR1C	AN	1786 - 1786	1	IMP FLAG LOCAL REV - LOC GOVT PROP TAX
IR1D	AN	1787 - 1787	1	IMP FLAG LOCAL REV - LOC GOVT NON-PROP TAX
IR1E	AN	1788 - 1788 1780 1780	1	IMP FLAG LOCAL REV - INDIVID TUITION
IR1F IR1G	AN AN	1789 - 1789 1790 - 1790	1 1	IMP FLAG LOCAL REV - TUITION FR LEA'S IMP FLAG LOCAL REV - TRANSPORT FEES INDIV
IR1H	AN	1791 - 1791	1	IMP FLAG LOCAL REV - TRANSPORT FEES INDIV IMP FLAG LOCAL REV - TRANSPORT FEES LEA'S
IR1I	AN	1792 - 1792	1	IMP FLAG LOCAL REV - EARNINGS ON INVESTMT
IR1J	AN	1793 - 1793	1	IMP FLAG LOCAL REV - FOOD SERVICE
IR1K	AN	1794 - 1794	1	IMP FLAG LOCAL REV - STUDENT ACTIVITIES
IR1L	AN	1795 - 1795	1	IMP FLAG LOCAL REV - OTHER REVS
IR1M	AN	1796 - 1796	1	IMP FLAG LOCAL REV - TEXTBOOK REVS
IR1N	AN	1797 - 1797	1	IMP FLAG LOCAL REV - SUMMER SCHOOL
ISTR1	AN	1798 - 1798	1	IMP FLAG LOCAL REV - SUBTOTAL
IR2	AN	1799 - 1799	1	IMP FLAG INTERMED. REVENUES
IR3	AN	1800 - 1800	1	IMP FLAG STATE REVENUES
IR4A	AN	1801 - 1801	1	IMP FLAG FED REV - DIRECT GRANTS
IR4B	AN	1802 - 1802	1	IMP FLAG FED REV - THRU STATE
IR4C IR4D	AN AN	1803 - 1803 1804 - 1804	1 1	IMP FLAG FED REV - THRU INTERMED AGENCIES IMP FLAG FED REV - OTHER SOURCES
ISTR4	AN	1804 - 1804 1805 - 1805	1	IMP FLAG FED REV - OTHER SOURCES IMP FLAG FED REV - SUBTOTAL
IR5	AN	1805 - 1805 1806 - 1806	1	IMP FLAG FED REV - SUBIOTAL IMP FLAG OTHER SOURCES OF REVENUE
ITR	AN	1807 - 1807	1	IMP FLAG TOTAL REVENUE FROM ALL SOURCES
	-	===;	-	

Name	Туре	Position	Lengt	th Description
IE11	AN	1808 - 1808	1	IMP FLAG INSTR EXP - SALARIES
IE12	AN	1809 - 1809	1	IMP FLAG INSTR EXP - EMP BENEFITS
IE13	AN	1810 - 1810	1	IMP FLAG INSTR EXP - PURCHASED SERVICES
IE14	AN	1811 - 1811	1	IMP FLAG INSTR EXP - TUITION
IE15	AN	1812 - 1812	1	IMP FLAG INSTR EXP - TUIT TO OTHER LEA'S
IE16 IE17	AN	1813 - 1813	1 1	IMP FLAG INSTR EXP - SUPPLIES IMP FLAG INSTR EXP - PROPERTY
IE17 IE18	AN AN	1814 - 1814 1815 - 1815	1	IMP FLAG INSTR EXP - PROPERTI IMP FLAG INSTR EXP - OTHER
ISTE1	AN	1816 - 1816	1	IMP FLAG INSTR EXP - SUBTOTAL
IE212	AN	1817 - 1817	1	IMP FLAG SUP EXP - SALARY - STUDENTS
IE213	AN	1818 - 1818	1	IMP FLAG SUP EXP - SALARY - INST STAFF
IE214	AN	1819 - 1819	1	IMP FLAG SUP EXP - SALARY - GEN ADMIN
IE215	AN	1820 - 1820	1	IMP FLAG SUP EXP - SALARY - SCH ADMIN
IE216	AN	1821 - 1821	1	IMP FLAG SUP EXP - SALARY - OPER & MAIN
IE217	AN	1822 - 1822	1	IMP FLAG SUP EXP - SALARY - STUDENT TRANSP
IE218	AN	1823 - 1823	1	IMP FLAG SUP EXP - SALARY - OTHER SERVICES
ITE21	AN	1824 - 1824	1	IMP FLAG SUP EXP - SALARY - SUBTOTAL
IE222 IE223	AN AN	1825 - 1825 1826 - 1826	1 1	IMP FLAG SUP EXP - EMP BENE - STUDENTS IMP FLAG SUP EXP - EMP BENE - INST STAFF
IE223 IE224	AN	1820 - 1820 1827 - 1827	1	IMP FLAG SUP EXP - EMP BENE - INSI SIAFF IMP FLAG SUP EXP - EMP BENE - GEN ADMIN
IE225	AN	1828 - 1828	1	IMP FLAG SUP EXP - EMP BENE - SCH ADMIN
IE226	AN	1829 - 1829	1	IMP FLAG SUP EXP - EMP BENE - OPER & MAIN
IE227	AN	1830 - 1830	1	IMP FLAG SUP EXP - EMP BENE - PUPIL TRANSP
IE228	AN	1831 - 1831	1	IMP FLAG SUP EXP - EMP BENE - OTHER SERV
ITE22	AN	1832 - 1832	1	IMP FLAG SUP EXP - EMP BENE - SUBTOTAL
IE232	AN	1833 - 1833	1	IMP FLAG SUP EXP - PURCH SV - STUDENTS
IE233	AN	1834 - 1834	1	IMP FLAG SUP EXP - PURCH SV - INST STAFF
IE234	AN	1835 - 1835	1	IMP FLAG SUP EXP - PURCH SV - GEN ADMIN
IE235	AN	1836 - 1836	1	IMP FLAG SUP EXP - PURCH SV - SCH ADMIN
IE236 IE237	AN AN	1837 - 1837 1838 - 1838	1 1	IMP FLAG SUP EXP - PURCH SV - OPER & MAIN IMP FLAG SUP EXP - PURCH SV - PUPIL TRANSP
IE237 IE238	AN	1839 - 1839	1	IMP FLAG SUP EXP - PURCH SV - PUPIL IRANSP IMP FLAG SUP EXP - PURCH SV - OTHER SERV
ITE23	AN	1840 - 1840	1	IMP FLAG SUP EXP - PURCH SV - SUBTOTAL
IE242	AN	1841 - 1841	1	IMP FLAG SUP EXP - SUPPLIES - STUDENTS
IE243	AN	1842 - 1842	1	IMP FLAG SUP EXP - SUPPLIES - INST STAFF
IE244	AN	1843 - 1843	1	IMP FLAG SUP EXP - SUPPLIES - GEN ADMIN
IE245	AN	1844 - 1844	1	IMP FLAG SUP EXP - SUPPLIES - SCH ADMIN
IE246	AN	1845 - 1845	1	IMP FLAG SUP EXP - SUPPLIES - OPER & MAIN
IE247	AN	1846 - 1846	1	IMP FLAG SUP EXP - SUPPLIES - PUPIL TRANSP
IE248	AN	1847 - 1847	1	IMP FLAG SUP EXP - SUPPLIES - OTHER SERV
ITE24	AN	1848 - 1848	1	IMP FLAG SUP EXP - SUPPLIES - SUBTOTAL
IE252	AN	1849 - 1849 1850 - 1850	1 1	IMP FLAG SUP EXP - PROPERTY - STUDENTS IMP FLAG SUP EXP - PROPERTY - INST STAFF
IE253 IE254	AN AN	1850 - 1850 1851 - 1851	1	IMP FLAG SUP EXP - PROPERTY - INST STAFF IMP FLAG SUP EXP - PROPERTY - GEN ADMIN
IE255	AN	1852 - 1852	1	IMP FLAG SUP EXP - PROPERTY - SCH ADMIN
IE256	AN	1853 - 1853	1	IMP FLAG SUP EXP - PROPERTY - OPER & MAIN
IE257	AN	1854 - 1854	1	IMP FLAG SUP EXP - PROPERTY - PUPIL TRANSP
IE258	AN	1855 - 1855	1	IMP FLAG SUP EXP - PROPERTY - OTHER SERV
ITE25	AN	1856 - 1856	1	IMP FLAG SUP EXP - PROPERTY - SUBTOTAL
IE262	AN	1857 - 1857	1	IMP FLAG SUP EXP - OTHER - STUDENTS
IE263	AN	1858 - 1858	1	IMP FLAG SUP EXP - OTHER - INST STAFF
IE264	AN	1859 - 1859	1	IMP FLAG SUP EXP - OTHER - GEN ADMIN
IE265	AN	1860 - 1860	1	IMP FLAG SUP EXP - OTHER - SCH ADMIN
IE266 IE267	AN	1861 - 1861 1862 - 1862	1	IMP FLAG SUP EXP - OTHER - OPER & MAIN
IE267 IE268	AN AN	1862 - 1862 1863 - 1863	1 1	IMP FLAG SUP EXP - OTHER - PUPIL TRANSP IMP FLAG SUP EXP - OTHER - OTHER SERV
ITE26	AN	1863 - 1863 1864 - 1864	1	IMP FLAG SUP EXP - OTHER - OTHER SERV IMP FLAG SUP EXP - OTHER - SUBTOTAL
ISTE22	AN	1865 - 1865	1	IMP FLAG SUP EXP - SUBTOTAL - STUDENTS
ISTE23	AN	1866 - 1866	1	IMP FLAG SUP EXP - SUBTOTAL - INST STAFF
ISTE24	AN	1867 - 1867	1	IMP FLAG SUP EXP - SUBTOTAL - GEN ADMIN
ISTE25	AN	1868 - 1868	1	IMP FLAG SUP EXP - SUBTOTAL - SCH ADMIN
ISTE26	AN	1869 - 1869	1	IMP FLAG SUP EXP - SUBTOTAL - OPER & MAIN

Name	Туре	Position	Lengt	h Desc	cription
ISTE27	AN	1870 - 1870	1	IMP F	FLAG SUP EXP - SUBTOTAL - PUPIL TRANSP
ISTE28	AN	1871 - 1871	1		FLAG SUP EXP - SUBTOTAL - OTHER SERV
ISTE2T	AN	1872 - 1872	1		FLAG SUP EXP - TOTAL SUPPORT SERVICES
IE3A11	AN	1873 - 1873	1	IMP F	FLAG NON-INST SERV - FOOD SERV SALARY
IE3A12	AN	1874 - 1874	1	IMP F	FLAG NON-INST SERV - FOOD SERV EMP BEN
IE3A13	AN	1875 - 1875	1	IMP F	FLAG NON-INST SERV - FOOD SERV PURCH
IE3A14	AN	1876 - 1876	1	IMP F	FLAG NON-INST SERV - FOOD SERV SUPPLY
IE3A2	AN	1877 - 1877	1		FLAG NON-INSTR SERV - FOOD SERV PROP
IE3A16	AN	1878 - 1878	1		FLAG NON-INSTR SERV - FOOD SERV OTHER
IE3A1	AN	1879 - 1879	1		FLAG NON-INSTR SERV - FOOD SERV SUBTOT
IE3B11	AN	1880 - 1880	1		FLAG NON-INSTR SERV - ENTERPRISE SALAR
IE3B12	AN	1881 - 1881	1		FLAG NON-INSTR SERV - ENTRPRS EMP BENE
IE3B13	AN	1882 - 1882	1		FLAG NON-INSTR SERV - ENTRPRS PUR SERV
IE3B14	AN	1883 - 1883	1		FLAG NON-INSTR SERV - ENTERPRISE SUPPL
IE3B2 IE3B16	AN AN	1884 - 1884 1885 - 1885	1 1		FLAG NON-INSTR SERV - ENTERPRISE PROP FLAG NON-INSTR SERV - ENTERPRISE OTHER
IE3B10 IE3B1	AN	1885 - 1885 1886 - 1886	1		FLAG NON-INSIR SERV - ENIERPRISE OTHER FLAG NON-INSIR SERV - ENTERPRIS SUBTOT
ISTE3	AN	1887 - 1887	1		FLAG NON-INSTR SERV - TOTAL
IE4A1	AN	1888 - 1888	1		FLAG DIRECT PROG SUP - TEXTBOOKS
IE4A2	AN	1889 - 1889	1		FLAG DIRECT PROG SUP - TEXTBKS (PROP)
IE4B1	AN	1890 - 1890	1		FLAG DIRECT PROG SUP - TRANSPORT
IE4B2	AN	1891 - 1891	1		FLAG DIRECT PROG SUP - TRNSPRT (PROP)
IE4C1	AN	1892 - 1892	1	IMP F	FLAG DIRECT PROG SUP - EMP BENE
IE4C2	AN	1893 - 1893	1	IMP F	FLAG DIRECT PROG SUP - EMP BEN (PROP)
IE4D	AN	1894 - 1894	1	IMP F	FLAG DIRECT PROG SUP - PRIV SCH STUDNT
IE4E1	AN	1895 - 1895	1	IMP F	FLAG DIRECT PROG SUP - OTHER
IE4E2	AN	1896 - 1896	1	IMP F	FLAG DIRECT PROG SUP-OTHER (PROPERTY)
ISTE4	AN	1897 - 1897	1		FLAG DIRECT PROG SUP - SUBTOTAL
ITE5	AN	1898 - 1898	1		FLAG CURRENT EXPENDITURES
IE611	AN	1899 - 1899	1		FLAG FACILITIES AQUIS - NON-PROPERTY
IE612	AN	1900 - 1900	1		FLAG FACILITIES AQUIS - CONSTRUCTION
IE61 IE62A	AN AN	1901 - 1901 1902 - 1902	1 1		FLAG FACILITIES AQUIS - NON-PROPER SUBTOTAL FLAG FACILITIES AQUIS - PROPERTY (LAND)
IE62B	AN	1902 - 1902 1903 - 1903	1		FLAG FACILITIES AQUIS - PROPERTY (BUILD)
IE62	AN	1904 - 1904	1		FLAG FACILITIES AQUIS - PROPER(LAND/BUILD)
IE63	AN	1905 - 1905	1		FLAG FACILITIES AQUIS - EQUIPMENT
ISTE63	AN	1906 - 1906	1		FLAG FACILITIES AQUIS - NON-PROPE/PROPE TOTAL
IE7A1	AN	1907 - 1907	1	IMP F	FLAG OTHER USE - DEBT SERVICE INTEREST
IE7A2	AN	1908 - 1908	1	IMP F	FLAG OTHER USE - DEBT SERV REDEMPTION
ISTE7	AN	1909 - 1909	1	IMP F	FLAG OTHER USE – DEBT SERV SUBTOTAL
IE81	AN	1910 - 1910	1	IMP F	FLAG COMM SERV - NON-PROPERTY
IE82	AN	1911 - 1911	1		FLAG COMM SERV - PROPERTY
IE9A	AN	1912 - 1912	1		FLAG DIRECT COST PROG - NON-PUB SCH
IE9B	AN	1913 - 1913	1		FLAG DIRECT COST PROG - ADULT ED
IE9C	AN	1914 - 1914	1		FLAG DIRECT COST PROG - COMM COLLEGE
IE9D	AN	1915 - 1915	1		FLAG DIRECT COST PROG - OTHER
IE91	AN	1916 - 1916	1		FLAG DIRECT COST PROG - PROPERTY FLAG DIRECT COST PROG - SUBTOTAL
ISTE9 ITE10	AN AN	1917 - 1917 1918 - 1918	1 1		FLAG DIRECT COST PROG - SUBTOTAL FLAG PROPERTY TOTAL
ITE11	AN	1910 - 1910 1919 - 1919	1		FLAG FROFERIT TOTAL FLAG TOTAL EXPENDITURES FOR EDUCATION
IX12C	AN	1920 - 1920	1		FLAG EXCLUS FOR PL-100-297 - CHAPTER 1
IX12D	AN	1921 - 1921	1		FLAG EXCLUS FOR PL-100-297 - CH.1 CO
IX12E	AN	1922 - 1922	1		FLAG EXCLUS FOR PL-100-297 - CHAPTER 2
IX12F	AN	1923 - 1923	1		FLAG EXCLUS FOR PL-100-297 - CH.2 CO
ITX12	AN	1924 - 1924	1	IMP F	FLAG TOTAL EXCLUS FOR PL-100-297
INCE13	AN	1925 - 1925	1	IMP F	FLAG NET CURRENT EXPENDITURES
IADA	AN	1926 - 1926	1	IMP F	FLAG ADA (STATE AND NCES DEFINITION)
IA14A	AN	1927 - 1927	1		FLAG ADA (STATE DEFINITION)
IA14B	AN	1928 - 1928	1		FLAG ADA (NCES DEFINITION)
IMEMBR93	AN	1929 - 1929	1	IMP F	FLAG TOTAL STUDENT

Appendix B: Imputation Flag Frequencies

	IMPOIAII	ON FLAGS F	OR 1994 IRIA				
	IMP FLAG	LOCAL REV	-PROPERTY TAX	K			
IR1A	Frequency	Percent	Cumulative Frequency	Cumulative Percent			
R	56	100.00	56	100.00			
IMPUTATION FLAGS FOR 1994 IR1B IMP FLAG LOCAL REV-NON-PROPERTY TAX							
IR1B			Cumulative Frequency				
R		100.00		100.00			
	IMPUTATI	ON FLAGS F	OR 1994 IR1C				
	IMP FLAG LC	CAL REV-LO	OC GOVT PROP	TAX			
			Cumulative	Cumulative			
IR1C	Frequency	Percent	Frequency				
R	56	100.00		100.00			
IMPUTATION FLAGS FOR 1994 IR1D							
IMP FLAG LOCAL REV-LOC GOVT NON-PROP TAX							
IR1D	Frequency	Percent	Cumulative Frequency				
 А	1	1.79	1	1.79			
R	55	98.21	56	100.00			

IMPUTATION FLAGS FOR 1994 IR1A

IMPUTATION FLAGS FOR 1994 IR1E

IMP FLAG LOCAL REV-INDIVID TUITION

IR1E	Frequency	Percent	Cumulative Frequency	Cumulative Percent
A R	 4 52	7.14 92.86	 4 56	7.14

IMPUTATION FLAGS FOR 1994 IR1F

IMP FLAG LOCAL REV-TUITION FR LEAS

			Cumulative	Cumulative
IR1F	Frequency	Percent	Frequency	Percent
A	1	1.79	1	1.79
R	55	98.21	56	100.00

IMPUTATION FLAGS FOR 1994 IR1G

IMP FLAG LOCAL REV-TRANSPORT FEES INDIVI

			Cumulative	Cumulative
IR1G	Frequency	Percent	Frequency	Percent
A	1	1.79	1	1.79
R	55	98.21	56	100.00

IMPUTATION FLAGS FOR 1994 IR1H

IMP FLAG LOCAL REV-TRANSPORT FEES LEAS

			Cumulative	Cumulative
IR1H	Frequency	Percent	Frequency	Percent
R	56	100.00	56	100.00

IMPUTATION FLAGS FOR 1994 IR11

IMP FLAG LOCAL REV-EARNINGS ON INVESTMT

IR1I	Frequency	Percent		Cumulative Percent
 R	56	100.00	56	100.00

IMPUTATION FLAGS FOR 1994 IR1J

IMP FLAG LOCAL REV-FOOD SERVICE

			Cumulative	Cumulative
IR1J	Frequency	Percent	Frequency	Percent
R	56	100.00	56	100.00

IMPUTATION FLAGS FOR 1994 IR1K

IMP FLAG LOCAL REV-STUDENT ACTIVITIES

			Cumulative	Cumulative
IR1K	Frequency	Percent	Frequency	Percent
A	1	1.79	1	1.79
I	4	7.14	5	8.93
R	51	91.07	56	100.00
A I R	4	7.14	3	8.93

IMPUTATION FLAGS FOR 1994 IR1L

IMP FLAG LOCAL REV-OTHER REVS

ve
-
-

IMPUTATION FLAGS FOR 1994 IR1M

IMP FLAG LOCAL REV-TEXTBOOK REVS

			Cumulative	Cumulative
IR1M	Frequency	Percent	Frequency	Percent
A	1	1.79	1	1.79
R	55	98.21	56	100.00

IMPUTATION FLAGS FOR 1994 IR1N

IMP FLAG LOCAL REV-SUMMER SCHOOL

			Cumulative	Cumulative
IR1N	Frequency	Percent	Frequency	Percent
А	4	7.14	4	7.14
R	52	92.86	56	100.00

IMPUTATION FLAGS FOR 1994 ISTR1

IMP FLAG LOCAL REV-SUBTOTAL

			Cumulative	Cumulative
ISTR1	Frequency	Percent	Frequency	Percent
R	52	92.86	52	92.86
Т	4	7.14	56	100.00

IMPUTATION FLAGS FOR 1994 IR2

IMP FLAG INTERMED. REVENUES

			Cumulative	Cumulative
IR2	Frequency	Percent	Frequency	Percent
R	56	100.00	56	100.00

IMPUTATION FLAGS FOR 1994 IR3

IMP FLAG STATE REVENUES

			Cumulative	Cumulative
IR3	Frequency	Percent	Frequency	Percent
R	56	100.00	56	100.00

IMPUTATION FLAGS FOR 1994 IR4A

IMP FLAG FED REV-DIRECT GRANTS

			Cumulative	Cumulative
IR4A	Frequency	Percent	Frequency	Percent

A	2	3.57	2	3.57
R	54	96.43	56	100.00

IMPUTATION FLAGS FOR 1994 IR4B

IMP FLAG FED REV-THRU STATE

			Cumulative	Cumulative
IR4B	Frequency	Percent	Frequency	Percent
A	1	1.79	1	1.79
R	55	98.21	56	100.00

IMPUTATION FLAGS FOR 1994 IR4C

IMP FLAG FED REV-THRU INTERMED AGENCIES

			Cumulative	Cumulative
IR4C	Frequency	Percent	Frequency	Percent
A	1	1.79	1	1.79
R	55	98.21	56	100.00

IMPUTATION FLAGS FOR 1994 IR4D

IMP FLAG FED REV-OTHER SOURCES

			Cumulative	Cumulative
IR4D	Frequency	Percent	Frequency	Percent
A	1	1.79	1	1.79
R	55	98.21	56	100.00

IMPUTATION FLAGS FOR 1994 ISTR4

IMP FLAG FED REV-SUBTOTAL

			Cumulative	Cumulative
ISTR4	Frequency	Percent	Frequency	Percent
R	56	100.00	56	100.00

IMPUTATION FLAGS FOR 1994 IR5

IMP FLAG OTHER SOURCES OF REVENUE

ve
-

IMPUTATION FLAGS FOR 1994 ITR

IMP FLAG TOTAL REVENUE FROM ALL SOURCES

			Cumulative	Cumulative
ITR	Frequency	Percent	Frequency	Percent
R	52	92.86	52	92.86
Т	4	7.14	56	100.00

IMPUTATION FLAGS FOR 1994 IE11

IMP FLAG INSTR EXP - SALARIES

			Cumulative	Cumulative
IE11	Frequency	Percent	Frequency	Percent
А	2	3.57	2	3.57
R	54	96.43	56	100.00

IMPUTATION FLAGS FOR 1994 IE12

IMP FLAG INSTR EXP - EMP BENEFITS

			Cumulative	Cumulative
IE12	Frequency	Percent	Frequency	Percent
A	4	7.14	4	7.14
R	52	92.86	56	100.00

IMPUTATION FLAGS FOR 1994 IE13

IMP FLAG INSTR EXP - PURCHASED SERVICES

			Cumulative	Cumulative
IE13	Frequency	Percent	Frequency	Percent
A	3	5.36	3	5.36
R	53	94.64	56	100.00

IMPUTATION FLAGS FOR 1994 IE14

IMP FLAG INSTR EXP - TUITION

			Cumulative	Cumulative
IE14	Frequency	Percent	Frequency	Percent
A	1	1.79	1	1.79
R	55	98.21	56	100.00

IMPUTATION FLAGS FOR 1994 IE15

IMP FLAG INSTR EXP-TUITION TO OTHER LEAS

			Cumulative	Cumulative
IE15	Frequency	Percent	Frequency	Percent
А	1	1.79	1	1.79
R	55	98.21	56	100.00

IMPUTATION FLAGS FOR 1994 IE16

IMP FLAG INSTR EXP - SUPPLIES

			Cumulative	
IE16	Frequency	Percent	Frequency	Percent
A	1	1.79	1	1.79
R	55	98.21	56	100.00
	1	 1.79	1	1.79

IMPUTATION FLAGS FOR 1994 IE17

IMP FLAG INSTR EXP - PROPERTY

Cumulative Cumulative

IE17	Frequency	Percent	Frequency	Percent
A	3	5.36	3	5.36
R	53	94.64	56	100.00

IMPUTATION FLAGS FOR 1994 IE18

IMP FLAG INSTR EXP - OTHER

			Cumulative	Cumulative
IE18	Frequency	Percent	Frequency	Percent
A	3	5.36	3	5.36
R	53	94.64	56	100.00

IMPUTATION FLAGS FOR 1994 ISTE1

IMP FLAG INSTR EXP - SUBTOTAL

			Cumulative	Cumulative
ISTE1	Frequency	Percent	Frequency	Percent
R	50	89.29	33	89.29
Т	6	10.71	56	100.00

IMPUTATION FLAGS FOR 1994 IE212

IMP SUP EXP-SALARY-STUDENTS

			Cumulative	Cumulative
IE212	Frequency	Percent	Frequency	Percent
A	1	1.79	1	1.79
R	55	98.21	56	100.00

IMPUTATION FLAGS FOR 1994 IE213

IMP FLAG SUP EXP-SALARY-INST STAFF

			Cumulative	Cumulative
IE213	Frequency	Percent	Frequency	Percent
A	1	1.79	1	1.79
R	55	98.21	56	100.00

IMPUTATION FLAGS FOR 1994 IE214

IMP FLAG SUP EXP-SALARY-GEN ADMIN

			Cumulative	Cumulative
IE214	Frequency	Percent	Frequency	Percent
A	1	1.79	1	1.79
R	55	98.21	56	100.00

IMPUTATION FLAGS FOR 1994 IE215

IMP FLAG SUP EXP-SALARY-SCH ADMIN

			Cumulative	Cumulative
IE215	Frequency	Percent	Frequency	Percent
A	1	1.79	1	1.79
R	55	98.21	56	100.00

IMPUTATION FLAGS FOR 1994 IE216

IMP FLAG SUP EXP-SALARY-OPER AND MAIN

			Cumulative	Cumulative
IE216	Frequency	Percent	Frequency	Percent
A	1	1.79	1	1.79
R	55	98.21	56	100.00

IMPUTATION FLAGS FOR 1994 IE217

IMP FLAG SUP EXP-SALARY-STUDENT TRANSP

			Cumulative	Cumulative
IE217	Frequency	Percent	Frequency	Percent
A	1	1.79	1	1.79
R	55	98.21	56	100.00

IMPUTATION FLAGS FOR 1994 IE218

IMP FLAG SUP EXP-SALARY-OTHER SERVICES

			Cumulative	Cumulative
IE218	Frequency	Percent	Frequency	Percent
A	1	1.79	1	1.79
R	55	98.21	56	100.00

IMPUTATION FLAGS FOR 1994 ITE21

IMP FLAG SUP EXP-SALARY-SUBTOTAL

			Cumulative	Cumulative
ITE21	Frequency	Percent	Frequency	Percent
R	55	98.21	55	98.21
Т	1	1.79	56	100.00

IMPUTATION FLAGS FOR 1994 IE222

IMP FLAG SUP EXP-EMP BENE-STUDENTS

			Cumulative	Cumulative
IE222	Frequency	Percent	Frequency	Percent
A	2	3.57	2	3.57
R	54	96.43	56	100.00

IMPUTATION FLAGS FOR 1994 IE223

IMP FLAG SUP EXP-EMP BENE-INST STAFF

			Cumulative	Cumulative
IE223	Frequency	Percent	Frequency	Percent
A	2	3.57	2	3.57
R	54	96.43	56	100.00

IMPUTATION FLAGS FOR 1994 IE224

IMP FLAG SUP EXP-EMP BENE-GEN ADMIN

			Cumulative	Cumulative
IE224	Frequency	Percent	Frequency	Percent
A	2	3.57	2	3.57
R	54	96.43	56	100.00

IMPUTATION FLAGS FOR 1994 IE225

IMP FLAG SUP EXP-EMP BENE-SCH ADMIN

			Cumulative	Cumulative
IE225	Frequency	Percent	Frequency	Percent
A	2	3.57	2	3.57
R	54	96.43	56	100.00

IMPUTATION FLAGS FOR 1994 IE226

IMP FLAG SUP EXP-EMP BENE-OPER AND MAIN

		Cumulative	Cumulative	
ency	Percent	Frequency	Percent	

IE226	Frequency	Percent	Frequency	Percent
A	2	3.57	2	3.57
R	54	96.43	56	100.00

IMPUTATION FLAGS FOR 1994 IE227

IMP FLAG SUP EXP-EMP BENE-PUPIL TRANSP

			Cumulative	Cumulative
IE227	Frequency	Percent	Frequency	Percent
A	2	3.57	2	3.57
R	54	96.43	56	100.00

IMPUTATION FLAGS FOR 1994 IE228

IMP FLAG SUP EXP-EMP BENE-OTHER SERV

IE228	Frequency	Percent	Cumulative Frequency	Cumulative Percent
 А	2	3.57	2	3.57

34

IMPUTATION FLAGS FOR 1994 ITE22

IMP FLAG SUP EXP-EMP BENE-SUBTOTAL

			Cumulative	Cumulative
ITE22	Frequency	Percent	Frequency	Percent
R	54	96.43	54	96.43
Т	2	3.57	56	100.00

IMPUTATION FLAGS FOR 1994 IE232

IMP FLAG SUP EXP-PURCH SV-STUDENTS

			Cumulative	Cumulative
IE232	Frequency	Percent	Frequency	Percent
A	4	7.14	4	7.14
R	52	92.86	56	100.00

IMPUTATION FLAGS FOR 1994 IE233

IMP FLAG SUP EXP-PURCH SV-INST STAFF

				Cumulative	Cumulative
IE2	233 3	Frequency	Percent	Frequency	Percent
A		4	7.14	4	7.14
R		52	92.86	56	100.00

IMPUTATION FLAGS FOR 1994 IE234

IMP FLAG SUP EXP-PURCH SV-GEN ADMIN

			Cumulative	Cumulative	
IE234	Frequency	Percent	Frequency	Percent	
A	3	5.36	3	5.36	
R	53	94.64	56	100.00	

IMPUTATION FLAGS FOR 1994 IE235

35

IMP SUP EX-PURCH SV-SCH ADMIN

			Cumulative	Cumulative
IE235	Frequency	Percent	Frequency	Percent
A	3	5.36	3	5.36
R	53	94.64	56	100.00

IMPUTATION FLAGS FOR 1994 IE236

IMP FLAG SUP EXP-PURCH SV-OPER AND MAIN

			Cumulative	Cumulative
IE236	Frequency	Percent	Frequency	Percent
A	2	3.57	2	3.57
R	54	96.43	56	100.00

IMPUTATION FLAGS FOR 1994 IE237

IMP FLAG SUP EXP-PURCH SV-PUPIL TRANSP

			Cumulative	Cumulative
IE237	Frequency	Percent	Frequency	Percent
A	3	5.36	3	5.36
R	53	94.64	56	100.00

IMPUTATION FLAGS FOR 1994 IE238

IMP FLAG SUP EXP-PURCH SV-OTHER SERV

			Cumulative	Cumulative
IE238	Frequency	Percent	Frequency	Percent
A	4	7.14	4	7.14
R	52	92.86	56	100.00

IMPUTATION FLAGS FOR 1994 ITE23

IMP FLAG SUP EXP-PURCH SV-SUBTOTAL

Cumulative Cumulative

ITE23	Frequency	Percent	Frequency	Percent
R	50	89.29	 50	89.29
Т	6	10.71	56	100.00

IMPUTATION FLAGS FOR 1994 IE242

IMP FLAG SUP EXP-SUPPLIES-STUDENTS

			Cumulative	Cumulative
IE242	Frequency	Percent	Frequency	Percent
A	1	1.79	1	1.79
R	55	98.21	56	100.00

IMPUTATION FLAGS FOR 1994 IE243

IMP FLAG SUP EXP-SUPPLIES-INST STAFF

			Cumulative	Cumulative
IE243	Frequency	Percent	Frequency	Percent
A	1	1.79	1	1.79
R	55	98.21	56	100.00

IMPUTATION FLAGS FOR 1994 IE244

IMP FLAG SUP EXP-SUPPLIES-GEN ADMIN

			Cumulative	Cumulative
IE244	Frequency	Percent	Frequency	Percent
A	1	1.79	1	1.79
R	55	98.21	56	100.00

IMPUTATION FLAGS FOR 1994 IE245

IMP FLAG SUP EXP-SUPPLIES-SCH ADMIN

			Cumulative	Cumulative
IE245	Frequency	Percent	Frequency	Percent
A	2	3.57	2	3.57
R	54	96.43	56	100.00

IMPUTATION FLAGS FOR 1994 IE246

IMP FLAG SUP EXP-SUPPLIES-OPER AND MAIN

			Cumulative	Cumulative
IE246	Frequency	Percent	Frequency	Percent
A	1	1.79	1	1.79
R	55	98.21	56	100.00

IMPUTATION FLAGS FOR 1994 IE247

IMP FLAG SUP EXP-SUPPLIES-PUPIL TRANSP

			Cumulative	Cumulative
IE247	Frequency	Percent	Frequency	Percent
A	1	1.79	1	1.79
R	55	98.21	56	100.00

IMPUTATION FLAGS FOR 1994 IE248

IMP FLAG SUP EXP-SUPPLIES-OTHER SERV

			Cumulative	Cumulative
IE248	Frequency	Percent	Frequency	Percent
A	2	3.57	2	3.57
R	54	96.43	56	100.00

IMPUTATION FLAGS FOR 1994 ITE24

IMP FLAG SUP EXP-SUPPLIES-SUBTOTAL

			Cumulative	Cumulative
ITE24	Frequency	Percent	Frequency	Percent
R	54	96.43	54	96.43
Т	2	3.57	56	100.00

IMPUTATION FLAGS FOR 1994 IE252

IMP FLAG SUP EXP-PROPERTY-STUDENTS

			Cumulative	Cumulative
IE252	Frequency	Percent	Frequency	Percent
A	2	3.57	2	3.57
R	54	96.43	56	100.00

IMPUTATION FLAGS FOR 1994 IE253

IMP FLAG SUP EXP-PROPERTY-INST STAFF

			Cumulative	Cumulative
IE253	Frequency	Percent	Frequency	Percent
A	2	3.57	2	3.57
R	54	96.43	56	100.00

IMPUTATION FLAGS FOR 1994 IE254

IMP FLAG SUP EXP-PROPERTY-GEN ADMIN

			Cumulative	Cumulative
IE254	Frequency	Percent	Frequency	Percent
A	1	1.79	1	1.79
R	55	98.21	56	100.00

IMPUTATION FLAGS FOR 1994 IE255

IMP FLAG SUP EXP-PROPERTY-SCH ADMIN

			Cumulative	Cumulative
IE255	Frequency	Percent	Frequency	Percent
A	2	3.57	2	3.57
R	54	96.43	56	100.00

IMPUTATION FLAGS FOR 1994 IE256

IMP FLAG SUP EXP-PROPERTY-OPER AND MAIN

Cumulative Cumulative

IE256	Frequency	Percent	Frequency	Percent
 ۲		1.79		1.79
R	- 55	98.21		100.00
17	55	J0.21	50	100.00

IMPUTATION FLAGS FOR 1994 IE257

IMP FLAG SUP EXP-PROPERTY-PUPIL TRANSP

			Cumulative	Cumulative
IE257	Frequency	Percent	Frequency	Percent
R	56	100.00	56	100.00

IMPUTATION FLAGS FOR 1994 IE258

IMP FLAG SUP EXP-PROPERTY-OTHER SERV

			Cumulative	Cumulative
IE258	Frequency	Percent	Frequency	Percent
A	3	5.36	3	5.36
R	53	94.64	56	100.00

IMPUTATION FLAGS FOR 1994 ITE25

IMP FLAG SUP EXP-PROPERTY-SUBTOTAL

			Cumulative	Cumulative
ITE25	Frequency	Percent	Frequency	Percent
R	54	96.43	54	96.43
Т	2	3.57	56	100.00

IMPUTATION FLAGS FOR 1994 IE262

IMP FLAG SUP EXP-OTHER-STUDENTS

			Cumulative	Cumulative
IE262	Frequency	Percent	Frequency	Percent
A	4	7.14	4	7.14
R	52	92.86	56	100.00

IMPUTATION FLAGS FOR 1994 IE263

IMP FLAG SUP EXP-OTHER-INST STAFF

			Cumulative	Cumulative
IE263	Frequency	Percent	Frequency	Percent
А	4	7.14	4	7.14
R	52	92.86	56	100.00
R	-		56	

IMPUTATION FLAGS FOR 1994 IE264

IMP FLAG SUP EXP-OTHER-GEN ADMIN

			Cumulative	Cumulative
IE264	Frequency	Percent	Frequency	Percent
А	3	5.36	3	5.36
R	53	94.64	56	100.00

IMPUTATION FLAGS FOR 1994 IE265

IMP FLAG SUP EXP-OTHER-SCH ADMIN

mulative Cumulative
requency Percent
3 5.36
56 100.00

IMPUTATION FLAGS FOR 1994 IE266

IMP FLAG SUP EXP-OTHER-OPER AND MAIN

			Cumulative	Cumulative
IE266	Frequency	Percent	Frequency	Percent
A	3	5.36	3	5.36
R	53	94.64	56	100.00

IMPUTATION FLAGS FOR 1994 IE267

41

IMP FLAG SUP EXP-OTHER-PUPIL TRANSP

			Cumulative	Cumulative
IE267	Frequency	Percent	Frequency	Percent
A	3	5.36	3	5.36
R	53	94.64	56	100.00

IMPUTATION FLAGS FOR 1994 IE268

IMP FLAG SUP EXP-OTHER-OTHER SERV

			Cumulative	Cumulative
IE268	Frequency	Percent	Frequency	Percent
А	3	5.36	3	5.36
R	53	94.64	56	100.00

IMPUTATION FLAGS FOR 1994 ITE26

IMP FLAG SUP EXP-OTHER-SUBTOTAL

			Cumulative	Cumulative
ITE26	Frequency	Percent	Frequency	Percent
R	50	89.29	50	89.29
Т	б	10.71	56	100.00

IMPUTATION FLAGS FOR 1994 ISTE22

IMP FLAG SUP EXP-SUBTOTAL-STUDENTS

			Cumulative	Cumulative
ISTE22	Frequency	Percent	Frequency	Percent
R	55	98.21	55	98.21
Т	1	10.79	56	100.00

IMPUTATION FLAGS FOR 1994 ISTE23

IMP SUP EXP-SUBTOTAL-INST STAFF

Cumulative Cumulative

ISTE23	Frequency	Percent	Frequency	Percent
R	51	91.07	51	91.07
Т	5	8.93	56	100.00

IMPUTATION FLAGS FOR 1994 ISTE24

IMP FLAG SUP EXP-SUBTOTAL-GEN ADMIN

			Cumulative	Cumulative
ISTE24	Frequency	Percent	Frequency	Percent
R	52	92.86	52	92.86
Т	4	7.14	56	100.00

IMPUTATION FLAGS FOR 1994 ISTE25

IMP FLAG SUP EXP-SUBTOTAL-SCH ADMIN

			Cumulative	Cumulative
ISTE25	Frequency	Percent	Frequency	Percent
R	50	89.29	50	89.29
Т	б	10.71	56	100.00

IMPUTATION FLAGS FOR 1994 ISTE26

IMP FLAG SUP EXP-SUBTOTAL-OPER AND MAIN

			Cumulative	Cumulative
ISTE26	Frequency	Percent	Frequency	Percent
R	51	91.07	51	91.07
Т	5	8.93	56	100.00

IMPUTATION FLAGS FOR 1994 ISTE27

IMP FLAG SUP EXP-SUBTOTAL-PUPIL TRANSP

			Cumulative	Cumulative
ISTE27	Frequency	Percent	Frequency	Percent
R	52	92.86	52	92.86
Т	4	7.14	56	100.00

IMPUTATION FLAGS FOR 1994 ISTE28

IMP FLAG SUP EXP-SUBTOTAL-OTHER SERV

			Cumulative	Cumulative
ISTE28	Frequency	Percent	Frequency	Percent
R	50	89.29	50	89.29
Т	6	10.71	56	100.00

IMPUTATION FLAGS FOR 1994 ISTE2T

IMP FLAG SUP EXP-TOTAL SUPPORT SERVICES

			Cumulative	Cumulative
ISTE2T	Frequency	Percent	Frequency	Percent
R	49	87.50	49	87.50
Т	7	12.50	56	100.00

IMPUTATION FLAGS FOR 1994 IE3A11

IMP FLAG NON-INST SERV-FOOD SERV SALARIE

			Cumulative	Cumulative
IE3A11	Frequency	Percent	Frequency	Percent
A	4	7.14	4	7.14
R	52	92.86	56	100.00

IMPUTATION FLAGS FOR 1994 IE3A12

IMP FLAG NON-INST SERV-FOOD SERV EMP BEN

			Cumulative	Cumulative
IE3A12	Frequency	Percent	Frequency	Percent
A	6	10.71	6	10.71
R	50	89.29	56	100.00

IMPUTATION FLAGS FOR 1994 IE3A13

44

IMI	P FLAG NON-I	NST SERV-F	OOD SERV PU	RCH S
			Cumulative	Cumulative
IE3A13	Frequency	Percent	Frequency	Percent
A	5	8.93	5	8.93
R	51	91.07	56	100.00

IMPUTATION FLAGS FOR 1994 IE3A14

IMP FLAG NON-INST SERV-FOOD SERV SUPPLIE

			Cumulative	Cumulative
IE3A14	Frequency	Percent	Frequency	Percent
А	5	8.93	5	8.93
R	51	91.07	56	100.00

IMPUTATION FLAGS FOR 1994 IE3A2

IMP FLAG NON-INSTR SERV-FOOD SERV PROPE

			Cumulative	Cumulative
IE3A2	Frequency	Percent	Frequency	Percent
A	3	5.36	3	5.36
R	53	94.64	56	100.00

IMPUTATION FLAGS FOR 1994 IE3A16

IMP FLAG NON-INSTR SERV-FOOD SERV OTHER

			Cumulative	Cumulative
IE3A16	Frequency	Percent	Frequency	Percent
A	7	12.5	7	12.5
R	49	87.5	56	100.0

IMPUTATION FLAGS FOR 1994 IE3A1

IMP FLAG NON-INSTR SERV-FOOD SERV SUBTOT

Cumulative Cumulative

IE3A1	Frequency	Percent	Frequency	Percent
R	54	96.43	54	96.43
Т	2	3.57	56	100.00

IMPUTATION FLAGS FOR 1994 IE3B11

IMP FLAG NON-INSTR SERV-ENTERPRISE SALAR

			Cumulative	Cumulative
IE3B11	Frequency	Percent	Frequency	Percent
A	8	14.29	8	14.29
I	4	7.14	12	21.43
R	44	78.57	56	100.00

IMPUTATION FLAGS FOR 1994 IE3B12

IMP FLAG NON-INSTR SERV-ENTERPRISE EMP B

			Cumulative	Cumulative
IE3B12	Frequency	Percent	Frequency	Percent
А	8	14.29	8	14.29
I	4	7.14	12	21.43
R	44	78.57	56	100.00

IMPUTATION FLAGS FOR 1994 IE3B13

IMP FLAG NON-INSTR SERV-ENTERPRISE PURCH

			Cumulative	Cumulative
IE3B13	Frequency	Percent	Frequency	Percent
A	6	10.71	б	10.71
I	4	7.14	10	17.86
R	46	82.14	56	100.00

IMPUTATION FLAGS FOR 1994 IE3B14

IMP FLAG NON-INSTR SERV-ENTERPRISE SUPPL

			Cumulative	Cumulative
IE3B14	Frequency	Percent	Frequency	Percent

A	6	10.71	6	10.71
I	4	7.14	10	17.86
R	46	82.14	56	100.00

IMPUTATION FLAGS FOR 1994 IE3B2

IMP FLAG NON-INSTR SERV-ENTERPRISE PROPE

IE3B2	Frequency	Percent	Cumulative Frequency	Cumulative Percent
A	7	12.50	7	12.50
I	1	1.79	8	14.29
R	48	85.71	56	100.00

IMPUTATION FLAGS FOR 1994 IE3B16

IMP FLAG NON-INSTR SERV-ENTERPRISE OTHER

			Cumulative	Cumulative
IE3B16	Frequency	Percent	Frequency	Percent
A	7	12.50	7	12.50
I	4	7.14	11	19.64
R	45	80.36	56	100.00

IMPUTATION FLAGS FOR 1994 IE3B1

IMP FLAG NON-INSTR SERV-ENTERPRISE SUBTO

			Cumulative	Cumulative
IE3B1	Frequency	Percent	Frequency	Percent
R	45	80.36	45	80.36
Т	11	19.64	56	100.00

IMPUTATION FLAGS FOR 1994 ISTE3

IMP FLAG NON-INSTR SERV-TOTAL

			Cumulative	Cumulative
ISTE3	Frequency	Percent	Frequency	Percent
R	44	78.57	44	78.57
Т	12	21.43	56	100.00

IMPUTATION FLAGS FOR 1994 IE4A1

IMP FLAG DIRECT PROG SUP-TEXTBOOKS

			Cumulative	Cumulative
IE4A1	Frequency	Percent	Frequency	Percent
A	5	8.93	5	8.93
R	51	91.07	56	100.00

IMPUTATION FLAGS FOR 1994 IE4A2

IMP FLAG DIRECT PROG SUP-TEXTBOOKS (PROP

			Cumulative	Cumulative
IE4A2	Frequency	Percent	Frequency	Percent
R	56	100.00	56	100.00

IMPUTATION FLAGS FOR 1994 IE4B1

IMP FLAG DIRECT PROG SUP-TRANSPORT

			Cumulative	Cumulative
IE4B1	Frequency	Percent	Frequency	Percent
A	2	3.57	2	3.57
R	54	96.43	56	100.00

IMPUTATION FLAGS FOR 1994 IE4B2

IMP FLAG DIRECT PROG SUP-TRANSPORT (PROP

			Cumulative	Cumulative
IE4B2	Frequency	Percent	Frequency	Percent
A	1	1.79	1	1.79
R	55	98.21	56	100.00

IMPUTATION FLAGS FOR 1994 IE4C1

IMP FLAG DIRECT PROG SUP-EMP BENE

Cumulative Cumulative

IE4C1	Frequency	Percent	Frequency	Percent
A	16	28.57	16	28.57
R	40	71.43	56	100.00

IMPUTATION FLAGS FOR 1994 IE4C2

IMP FLAG DIRECT PROG SUP- EMP BEN (PROP)

	Cumulativ	e Cumulative
quency Perc	ent Frequenc	y Percent
56 100.0	0 56	100.00
		quency Percent Frequenc

IMPUTATION FLAGS FOR 1994 IE4D

DIRECT PROG SUP - PRIV SCH STUDENT

			Cumulative	Cumulative
IE4D	Frequency	Percent	Frequency	Percent
R	56	100.00	56	100.00

IMPUTATION FLAGS FOR 1994 IE4E1

IMP FLAG DIRECT PROG SUP-OTHER

			Cumulative	Cumulative
IE4E1	Frequency	Percent	Frequency	Percent
A	13	23.21	13	23.21
R	43	76.79	56	100.00

IMPUTATION FLAGS FOR 1994 IE4E2

IMP FLAG DIRECT PROG SUP-OTHER(PROP)

			Cumulative	Cumulative
IE4E2	Frequency	Percent	Frequency	Percent
А	3	5.36	3	5.36
R	53	94.64	56	100.00

IMPUTATION FLAGS FOR 1994 ISTE4

IMP FLAG DIRECT PROG SUP-SUBTOTAL

			Cumulative	Cumulative
ISTE4	Frequency	Percent	Frequency	Percent
R	35	62.50	35	62.50
Т	21	37.50	56	100.00

IMPUTATION FLAGS FOR 1994 ITE5

IMP FLAG CURRENT EXPENDITURES

			Cumulative	Cumulative
ITE5	Frequency	Percent	Frequency	Percent
R	46	82.14	46	82.14
Т	10	17.86	56	100.00

IMPUTATION FLAGS FOR 1994 IE611

IMP FLAG FACILITIES AQUIS-NON-PROPERTY

			Cumulative	Cumulative
IE611	Frequency	Percent	Frequency	Percent
A	5	8.93	5	8.93
R	51	91.07	56	100.00

IMPUTATION FLAGS FOR 1994 IE612

IMP FLAG FACILITIES AQUIS-CONSTRUCTION				
			Cumulative	Cumulative
IE612	Frequency	Percent	Frequency	Percent
A	17	30.36	17	30.36
R	39	69.64	56	100.00

IMPUTATION FLAGS FOR 1994 IE61

IMP FLAG FACILITIES AQUIS-NON-PROPERTY SUBTOTAL

			Cumulative	Cumulative
IE61	Frequency	Percent	Frequency	Percent
R	39	69.64	39	69.64
Т	17	30.36	56	100.00

IMPUTATION FLAGS FOR 1994 IE62A

IMP FLAG FACILITIES AQUIS-PROPERTY (LAND)

			Cumulative	Cumulative
IE62A	Frequency	Percent	Frequency	Percent
A	12	21.43	12	21.43
R	44	78.57	56	100.00

IMPUTATION FLAGS FOR 1994 IE62B

IMP FLAG FACILITIES AQUIS-PROPERTY (BUIL)

			Cumulative	Cumulative
IE62B	Frequency	Percent	Frequency	Percent
A	21	37.50	21	37.50
R	35	62.50	56	100.00

IMPUTATION FLAGS FOR 1994 IE62

IMP FLAG FACIL AQUIS-SUBTOTAL (LAND/BUILD)

			Cumulative	Cumulative
IE62	Frequency	Percent	Frequency	Percent
R	34	60.71	34	60.71
Т	22	39.29	56	100.00

IMPUTATION FLAGS FOR 1994 IE63

IMP FLAG FACILITIES AQUIS-EQUIPMENT

IE63	Frequency	Percent	Cumulative Frequency	Cumulative Percent
A	7	12.50	7	12.50
R	49	87.50	56	100.00

IMPUTATION FLAGS FOR 1994 ISTE6

IMP FLAG FACILITIES AQUIS-PROPE AND NON-PROPERTY TOTAL

			Cumulative	Cumulative
ISTE6	Frequency	Percent	Frequency	Percent
R	55	98.21	55	98.21
Т	1	10.79	56	100.00

IMPUTATION FLAGS FOR 1994 IE7A1

IMP FLAG OTHER USE-DEBT SERVICE INTEREST

IE7A1	Frequency	Percent	Cumulative Frequency	Cumulative Percent
A	1	1.79	1	1.79
I	2	3.57	3	5.36
R	53	94.64	56	100.00

IMPUTATION FLAGS FOR 1994 IE7A2

IMP FLAG OTHER USE-DEBT SERV REDEMPTION

			Cumulative	Cumulative
IE7A2	Frequency	Percent	Frequency	Percent
A	1	1.79	1	1.79
I	1	1.79	2	3.57
R	54	96.43	56	100.00

IMPUTATION FLAGS FOR 1994 ISTE7

IMP FLAG OTHER USE-DEBT SERV SUBTOTAL

ISTE7	Frequency	Percent	Cumulative Frequency	Cumulative Percent
R	54	96.43	54	96.43

IMPUTATION FLAGS FOR 1994 IE81

IMP FLAG COMM SERV-NON-PROPERTY

IE81	Frequency	Percent	Cumulative Frequency	Cumulative Percent
A	3	5.36	3	5.36
I	1	1.79	4	7.14
R	52	92.86	56	100.00

IMPUTATION FLAGS FOR 1994 IE82

IMP FLAG COMM SERV-PROPERTY

			Cumulative	Cumulative
IE82	Frequency	Percent	Frequency	Percent
A	3	5.36	3	5.36
I	1	1.79	4	7.14
R	52	92.86	56	100.00

IMPUTATION FLAGS FOR 1994 IE9A

IMP FLAG DIRECT COST PROG-NON-PUB SCH

			Cumulative	Cumulative
IE9A	Frequency	Percent	Frequency	Percent
R	56	100.00	56	100.00

IMPUTATION FLAGS FOR 1994 IE9B

IMP FLAG DIRECT COST PROG-ADULT ED

			Cumulative	Cumulative
IE9B	Frequency	Percent	Frequency	Percent
R	56	100.00	56	100.00

IMPUTATION FLAGS FOR 1994 IE9C

IMP FLAG DIRECT COST PROG-COMM COLLEGE

			Cumulative	Cumulative
IE9C	Frequency	Percent	Frequency	Percent
R	56	100.00	56	100.00

IMPUTATION FLAGS FOR 1994 IE9D

IMP FLAG DIRECT COST PROG-OTHER

			Cumulative	Cumulative
IE9D	Frequency	Percent	Frequency	Percent
R	56	100.00	56	100.00

IMPUTATION FLAGS FOR 1994 IE91

IMP FLAG DIRECT COST PROG-PROPERTY

			Cumulative	Cumulative
IE91	Frequency	Percent	Frequency	Percent
R	56	100.00	56	100.00

IMPUTATION FLAGS FOR 1994 ISTE9

IMP FLAG DIRECT COST PROG-SUBTOTAL

			Cumulative	Cumulative
ISTE9	Frequency	Percent	Frequency	Percent
R	56	100.00	56	100.00

IMPUTATION FLAGS FOR 1994 ITE10

IMP FLAG PROPERTY TOTAL

			Cumulative	Cumulative
ITE10	Frequency	Percent	Frequency	Percent

R	38	67.86	38	67.86
Т	18	32.14	56	100.00

IMPUTATION FLAGS FOR 1994 ITE11

IMP FLAG TOTAL EXPENDITURES FOR EDUCATIO

		Cumulative	Cumulative
Frequency	Percent	Frequency	Percent
47	83.93	25	83.93
9	16.07	56	100.00
	47	47 83.93	Frequency Percent Frequency 47 83.93 25

IMPUTATION FLAGS FOR 1994 IX12C

IMP FLAG EXCLUS FOR PL-100-297-CHAPTER 1

			Cumulative	Cumulative
IX12C	Frequency	Percent	Frequency	Percent
R	56	100.00	56	100.00

IMPUTATION FLAGS FOR 1994 IX12D

IMP FLAG EXCLUS FOR PL-100-297-CH.1 CARR

			Cumulative	Cumulative
IX12D	Frequency	Percent	Frequency	Percent
R	56	100.00	56	100.00

IMPUTATION FLAGS FOR 1994 IX12E

IMP FLAG EXCLUS FOR PL-100-297-CHAPTER 2

			Cumulative	Cumulative
IX12E	Frequency	Percent	Frequency	Percent
R	56	100.00	56	100.00

IMPUTATION FLAGS FOR 1994 IX12F

IMP FLAG EXCLUS FOR PL-100-297- CH.2 CAR

			Cumulative	Cumulative
IX12F	Frequency	Percent	Frequency	Percent
R	56	100.00	56	100.00

IMPUTATION FLAGS FOR 1994 ITX12 IMP FLAG TOTAL EXCLUS FOR PL-100-297

			Cumulative	Cumulative
ITX12	Frequency	Percent	Frequency	Percent
R	48	85.71	48	85.71
Т	8	14.29	56	100.00

IMPUTATION FLAGS FOR 1994 INCE13

IMP FLAG NET CURRENT EXPENDITURES

			Cumulative	Cumulative
INCE13	Frequency	Percent	Frequency	Percent
R	45	80.36	45	80.36
Т	11	19.64	56	100.00

IMPUTATION FLAGS FOR 1994 IADA

IMP FLAG Average Daily Attendance (STATE AND NCES DEFINITION)

IADA	Frequency	Percent	Cumulative Frequency	Cumulative Percent
R	56	100.00	56	100.00

IMPUTATION FLAGS FOR 1994 IA14A

56

IMP	FLAG	Average	Daily	Attendance	(STATE	DEFINITION)	
-----	------	---------	-------	------------	---------	-------------	--

			Cumulative	Cumulative
IA14A	Frequency	Percent	Frequency	Percent
R	56	100.00	56	100.00

IMPUTATION FLAGS FOR 1994 IA14B

IMP FLAG Average Daily Attendance (NCES DEFINITION)

			Cumulative	Cumulative
IA14B	Frequency	Percent	Frequency	Percent
R	56	100.00	56	100.00

IMPUTATION FLAGS FOR 1994 IMEMBR93

IMP FLAG TOTAL STUDENT

			Cumulative	Cumulative
IMEMBR93	Frequency	Percent	Frequency	Percent
R	52	92.86	52	92.86
Т	4	7.14	56	100.00

Appendix C: GLOSSARY

Average Daily Attendance: average resident attendance as defined by state law or regulations. In the absence of such laws and regulations, average daily attendance (ADA) should be the sum of the counts of resident students attending public school each day of the school year, divided by the number of days school was in session during the school year. Students who reside in one state and attend public school in another state should be counted in the state where they reside.

CCD: the Common Core of Data, the National Center for Education Statistics' primary database on public elementary and secondary education in the United States. Data are collected annually from states' administrative records.

Community services: a functional category of expenditures (3300) for such services as swimming pools, day care centers, and programs for the elderly. Community services expenditures reported in this publication are funds for the use of these services by public education students. (Variable names: E81 and E82.)

Current expenditures: comprise the functional categories instruction (1000), support services (2000), and non-instructional services (3000). These are expenditures for the day-to-day operation of public elementary and secondary education, distinct from long-term expenditures and expenditures for other types of education. Property expenditures are excluded from current expenditure subtotals. (Subtotals STE1, STE2T, and STE3 sum to total TE5.)

Debt service: a sub-function (5100) within the expenditure function other uses (5000). It includes only long-term debt service (obligations exceeding one year). (Variable names: E7A1 and E7A2.)

Direct program support: expenditures made by state education agencies for, or on behalf of, local education agencies. The majority of these expenditures are for teachers' retirement funds; the rest include expenditures for textbooks, busing, and special programs such as education for disabled students. Although states often report these expenditures in the appropriate function, these expenditures are sometimes lumped together under the heading direct program support, in which case NCES distributes them into function and object after consultation with state officials. Direct program support for public elementary and secondary education is reported as zero on the data file. (Variable names E4A1, E4A2, E4B1, E4B2, E4C1, E4C2, E4D, E4E1, E4E2, and subtotal STE4. NOTE: STE4 does not include E4A2, E4B2, E4C2, E4D, and E4E2.)

Direct cost programs: a category of expenditures for programs not part of public elementary and secondary education. These programs include community colleges, adult education and non-public school support. (Variable names E9A, E9B, E9C, E9D, E91, and subtotal STE9. NOTE: STE9 does not include E91.)

Employee benefits: one of six expenditure objects (200). It is for expenditures made in addition to gross salary that are not paid directly to employees. It includes amounts paid by, or on behalf of, an LEA for fringe benefits such as group insurance, social security contributions, retirement contributions, tuition reimbursements, unemployment compensation, worker's compensation, and other employee benefits (e.g., unused sick leave). (Variable names: E12, E222, E223, E224, E225, E226, E227, E228, E3A12 and E3B12. Variables E222, E223, E224, E225, E226, E227, and E228 sum to TE22.)

Enterprise operations: a sub-function (3200) of the function non-instructional services (3000). Enterprise operations are activities that are financed, at least in part, by user charges, similar to a private business. These operations are sometimes subsidized by local education agencies. (Variable names: E3B11, E3B12, E3B13, E3B14, E3B2, E3B16, and subtotal E3B1. NOTE: E3B1 does not include E3B2.)

Equipment: an object subcategory (730) within the function facilities acquisition and construction services (4000), it includes the initial purchase of property items such as books for a newly constructed school or addition. Replacement equipment is labeled property, and is reported by function. (Variable name E63.)

Facilities acquisition and construction services: an expenditure function (4000) that includes the acquisition of land and buildings; building construction, remodeling, and additions; the initial installation or extension of service systems and other built-in equipment; and site improvement. (Variable names: E61, E62 and E63).

Federal revenues: are reported in four categories: 1) unrestricted and restricted grants-in-aid direct from the federal government, 2) unrestricted and restricted grants-in-aid direct through the state, 3) grants-in-aid through other intermediate agencies, and 4) other federal revenues (including payments in lieu of taxes). (Variable names: R4A, R4B, R4C, R4D, and subtotal STR4.)

Food services: a sub-function (3100) of the function non-instructional services (3000). Food services are activities that provide food to students and staff in a school or LEA. These services include preparing and serving regular and incidental meals or snacks in connection with school activities as well as delivery of food to schools. (Variable names: E3A11, E3A12, E3A13, E3A14, E3A2, E3A16, and subtotal E3A1. NOTE: E3A1 does not include E3A2.)

Function: a category of expenditure, defining the activity supported by the service or commodity bought.

General administration: one of nine sub-functions (2300) within the expenditure function support services (2000). It includes expenditures for the board of education and administration of Local Education Agencies. (Variable names: E214, E224, E234, E244, E254, E264, and subtotal STE24. NOTE: STE24 does not include E254.)

Instruction: activity between teachers and students. Instruction expenditures includes salaries and benefits for teachers and instructional aides, supplies, and purchased services such as instruction via television. Tuition expenditures to other LEAs are also included here. (Variable names: E11, E12, E13, E14, E15, E16, E17, E18, and subtotal STE1. (Variables E15 and E17 are not included in the subtotal.)

Instructional staff support services: one of nine sub-functions (2200) within the expenditure function support services (2000). It includes instructional staff training, educational media (library and audiovisual), and other instructional staff support services. (Variable names: E213, E223, E233, E243, E253, E263 and subtotal STE23. NOTE: STE23 does not include E253.)

Intermediate sources of revenue: educational agencies with fund raising capabilities that operate between the state and local government levels. One example is New York's Board of Cooperative Educational Services (BOCES). (Variable name: R2.)

LEA: local education agency, also called school district or board of education.

Local revenues: funds produced within the boundaries of an LEA that are available for the use of the LEA. These revenues include money collected by other government units for use by the LEA. Local revenues include: property taxes, non-property taxes, parent government contributions, student fees, and other local sources. (Variable names: R1A, R1B, R1C, R1D, R1E, R1F, R1G, R1H, R1I, R1J, R1K, R1L, R1M, R1N, and subtotal STR1. Variables R1F and R1H are not included in the subtotal.)

NPEFS: the National Public Education Financial Survey, a component of the Common Core of Data (CCD) and the source of the data in this report.

Object: a category of expenditure, defining the service or commodity bought.

Operations and maintenance: one of nine sub-functions (2600) within the expenditure function support services (2000). It includes expenditures for the supervision of operations and maintenance, operation of buildings, the care and upkeep of grounds and equipment, vehicle operations (other than student transportation) maintenance, and security. (Variable names: E216, E226, E236, E246, E256, E266, and subtotal STE26. NOTE: STE26 does not include E256.)

Other support services: combines three of nine support services sub-functions (2500, 2800, and 2900). It includes expenditures for business support services (activities concerned with the fiscal operation of the LEA), central support services (activities, other than general administration, which support each of the other instructional and supporting services programs; including planning, research, development, evaluation, information, and data processing services), and other support services expenditures not reported elsewhere. (Variable names: E218, E228, E238, E248, E258, E268, and subtotal STE28. NOTE: STE28 does not include E258.)

Pupils in membership: the count of students on the current roll taken on the school day closest to October 1 by using either 1) the sum of original entries and reentries minus total withdrawals, or 2) the sum of the total present and the total absent.

Purchased services: one of six expenditure objects. It is for professional and technical services, and the renting of equipment. (Variable names: E13, E232, E233, E234, E235, E236, E237, E238, E3A13, and E3B13. Support services subtotal TE23 is the sum of: E232, E233, E234, E235, E236, E237, and E238.)

Property: one of six expenditure objects (line item 700). Property includes expenditures for initial, additional, and replacement furniture and fixtures such as desks, file cabinets, computers, copying machines, printing equipment, and other equipment. Property expenditures are not included in current expenditure subtotals. (Variable names: E17, E252, E253, E254, E255, E256, E257, E258, E3A2, E3B2, E62, E63, E82, E91, and subtotal TE10. Property variables are excluded from all totals and subtotals on the file except for variables TE25, TE10 and TE11. Support services subtotal TE25 is the sum of: E252, E253, E254, E255, E256, E257, and E258.)

Revenue: revenues are categorized by source as follows: federal, state, intermediate government agencies, and local.

Salaries: one of six expenditure objects (line item 100). It includes the gross salaries of permanent and temporary staff on the payroll of LEAs including those substituting for permanent employees. Salaries for full- and part-time staff are included along with overtime and salaries for staff on sabbatical leave. Also included are supplemental amounts for additional duties such as coaching or supervising extracurricular activities, bus supervision, and summer school teaching. (Variable names: E11, E212, E213, E214, E215, E216, E217, E218, E3A11, and E3B11. Support services subtotal TE21 is the sum of: E212, E213, E214, E215, E216, E217, and E218.)

School administration: one of nine sub-functions (2400) within the expenditure function support services (2000). It includes expenditures for the office of the principal, full-time department chairpersons, and graduation expenses. (Variable names: E215, E225, E235, E245, E255, E265 and subtotal STE25. NOTE: STE25 does not include E255)

State revenues: revenues received by the LEA from the state are reported in a single total. This total includes unrestricted grants-in-aid, restricted grants-in-aid, revenue in lieu of taxes, and payments for, or on behalf of, LEAs. (Variable name: R3.)

Student support services: one of nine sub-functions (2100) within the expenditure function support services (2000). It includes attendance and social work, guidance, health, psychological services, speech pathology, audiology, and other student support services. (Variable names: E212, E222, E232, E242, E252, E262, and subtotal STE22. NOTE: STE22 does not include E252.)

Student transportation: one of nine sub-functions (2700) within the expenditure function support services (2000). It includes expenses for the supervision, vehicle operation, monitoring, and vehicle servicing and maintenance associated with student transportation services. (Variable names E217, E227, E237, E247, E257, E267, and subtotal STE27. NOTE: STE27 does not include E257.)

Supplies: one of six expenditure objects (line item 600). Supplies are items that are consumed, worn out, or deteriorated through use, or items that lose their identity through fabrication or incorporation into different or more complex units or substances. These include expenditures for general supplies; paper and other materials required for printing and copying; and books, periodicals, and reference materials. (Variable names: E16, E242, E243, E244, E245, E246, E247, E248, E3A14, and E3B14. Support services subtoal TE24 is the sum of: E242, E243, E244, E245, E246, E247, E246, E247, and E248.)

Support services: an expenditure function (2000) divided into nine sub-functions: student support services (2100), instructional staff support (2200), general administration support services (2300), school administration support services (2400), operations and maintenance (2600), student transportation support services (2700), and other support services (2500, 2800, 2900). (Support Services subtotal STE2T is the sum of subtotals: STE22, STE23, STE24, STE25, STE26, STE27 and STE28. STE2T is also the sum of subtotals: TE21, TE22, TE23, TE24 and TE26.)

Appendix D. State Codes and Abbreviations Used in the Data File

STATE NAME	FIPS ¹	STABR ²
ALABAMA	01	AL
ALASKA	02	AK
ARIZONA	04	AZ
ARKANSAS	05	AR
CALIFORNIA	06	CA
COLORADO	08	CO
CONNECTICUT	09	CT
DELAWARE	10	DE
DISTRICT OF COLUMBIA	11	DC
FLORIDA	12	FL
GEORGIA	13	GA
HAWAII	15	HI
IDAHO	16	ID
ILLINOIS	17	IL
INDIANA	18	IN
IOWA	19	IA
KANSAS	20	KS
KENTUCKY	21	KY
LOUISIANA	22	LA
MAINE	23	ME
MARYLAND	24	MD
MASSACHUSETTS	25	MA
MICHIGAN	26	MI
MINNESOTA	27	MN
MISSISSIPPI	28	MS
MISSOURI	29	MO
MONTANA	30	MT
NEBRASKA	31	NE
NEVADA	32	NV
NEW HAMPSHIRE	33	NH
NEW JERSEY	34	NJ
NEW MEXICO	35	NM
NEW YORK	36	NY
NORTH CAROLINA	37	NC
NORTH DAKOTA	38	ND
OHIO	39	OH
OKLAHOMA	40	OK
OREGON	41	OR
PENNSYLVANIA	42	PA
RHODE ISLAND	44	RI
SOUTH CAROLINA	45	SC
SOUTH DAKOTA	46	SD
TENNESSEE	47	TN
TEXAS	48	TX

STATE NAME	FIPS ¹	STABR ²
UTAH	49	UT
VERMONT	50	VT
VIRGINIA	51	VA
WASHINGTON	53	WA
WEST VIRGINIA	54	WV
WISCONSIN	55	WI
WYOMING	56	WY
OUTLYING AREAS		
AMERICAN SAMOA	60	AS
GUAM	66	GU
NORTHERN MARIANAS	69	MP
PUERTO RICO	72	PR
VIRGIN ISLANDS	78	VI

NOTE : Not all states and outlying areas respond to all surveys.

¹FEDERAL INFORMATION PROCESSING STD CODES (01-78). ²POSTAL STATE ABBREVIATION CODES.

Appendix E. Survey Form

OMB Number 1850-0067 Approval expires December 31, 1996

U.S. DEPARTMENT OF EDUCATION

NATIONAL CENTER FOR EDUCATION STATISTICS

The National Public Education Financial Survey

Fiscal year 1994

NAME OF STATE	NAME OF PERSON PREPARING THIS REPORT	TELEPHONE NUMBER (Include area code, extension)

RETURN COMPLETED FORM TO:

Bureau of the Census ATTN: Governments Division Washington, DC 20233-0001

CERTIFICATION: I hereby certify that to the best of my knowledge and belief, the data reported in sections I-XV below constitute a true nd full report of revenues, expenditures and student attendance during the regular school year and for summer school for the public elementary and secondary schools under this jurisdiction for purposes of public law 97-35, as revised by P.L. 100-297.			
TYPE OR PRINT NAME OF AUTHORIZED OFFICIAL		SIGNATURE OF AUTHORIZED OFFICIAL	
TITLE:			

PUBLIC ELEMENTARY AND SECONDARY EDUCATION REVENUES FROM ALL SOURCES

I. REVENUE FROM LOCAL SOURCES	AMOUNT (omit cents)
a. Property Tax (1110) [Include only Ad Valorem taxes. Do not include penalties and interest or dependent district's property taxes here.]	R1A
b. Non-property Tax (110-1190) [Include Sales and use taxes, income taxes, penalties and interest on taxes, and other taxes. Do not include dependent district's non-property taxes here.]	R1B
c. Other Local Government Units-Property Tax (110) [Include only Ad Valorem taxes for dependent district's property taxes. Do not include penalties and interest here.]	R1C
d. Other Local Government Units-Non-property Tax (120-190) [Include Sales and use taxes, income taxes, penalties and interest on taxes, and other taxes. Include dependent district's non-property taxes here.]	R1D
e. Tuition From Individuals (1310) [Include tuition from individuals only.]	R1E
f. Tuition From Other LEAs Within The State (1320) [Include tuition from other LEAs within the State only.]	R1F
g. Transportation Fees From Individuals (1410) [Include transportation fees from individuals only.]	R1G
h. Transportation fees from other LEAs Within the State (1420) [Include transportation fees from other LEAs within the State only.]	R1H
i. Earnings on Investments (1500-1540) [Include interest on investments, dividends on investments, gains or losses on sale of investments, and earnings on investment in real property.]	R1I
j. Food Service (excluding federal reimbursements) (1600-1630) [Include daily sales for reimbursable programs, school lunch programs, school breakfast programs, special milk programs, and non-reimbursable programs. Also include special functions. Federal reimbursements should appear under 4500.]	R1J

I. REVENUE FROM LOCAL SOURCES

AMOUNT (omit cents)

k. Student Activities (1700-1790) [Include admissions, bookstore sales, student organization membership dues and fees, student fees, and other student activity income.]	R1K
l. Other Revenue from Local Sources (1330-	
1340, 1430-1440, 1800, 1900-1990; not 1940) [Include tuition from other LEAs outside the State, and tuition from other sources. Include transportation fees from other LEAs outside the State, and transportation fees from other sources. Include revenues from community service activities operated by an LEA. Include revenue from the rental of real or personal property owned by the school, contributions and donations from private sources, gains or losses on sale of fixed assets of proprietary funds, services provided other LEAs,	
other local governmental units, other funds, and miscellaneous.]	R1L
m. Textbook Revenues (1940) [Include textbook sales and rentals.]	R1M
n. Summer School Revenue [Include tuition from students (1310), fees and charges]	R1N \$
Local Sources of Revenue Subtotal (1000) [EXCLUDE tuition from other LEAs within the State (1320) and transportation fees from other LEAs within the State (1420). Sum a-e, g, i-n.]	STR1

II. REVENUE FROM INTERMEDIATE SOURCES (2000)

[Include all revenues that can be used for any legal purpose desired by an ISA without restriction.

Include revenues that must be used for a categorical or restricted purpose. Include revenues to an ISA in lieu of taxes ISA would have collected had its property or other tax base been subject to taxation.

Include payments to pension fund by other governmental jurisdiction for the benefit of the ISA, contributions of equipment and supplies, and contributions to fixed assets.]

III. REVENUE FROM STATE SOURCES

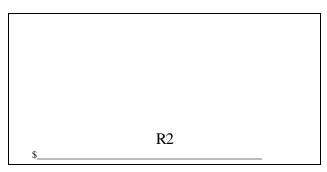
(3000)


[Include all revenues that can; be used for any legal purpose desired by an LEA without restriction.

Include revenues that must be used for a categorical or specific purpose. Include revenues to an LEA in lieu of taxes LEA would have col-lected had its property or other tax base been subject to taxation.

Include payments to pension fund by other governmental

jurisdiction for the benefit of the LEA, contributions of equipment and supplies, and contributions to fixed assets.]






IV. REVENUE FROM FEDERAL SOURCES

	AMOUNT (omit cents)
a. Grants-in-Aid Direct from the Federal Government (4100,4300) [Include all revenues that can be used for any legal purpose desired by an LEA without restriction. Include all direct revenue grants to the LEA which must be used for a categorical or specific purpose.]	R4A \$
 b. Grants-in-Aid from the Federal Government Through the State (4200,4500) Include all revenues that can be used for any legal purpose desired by an LEA without restriction. Include all revenues through the State as grants to the LEA which must be used for a categorical or specific purpose. Federal reimbursements for food service should appear here.] 	\$
c. Grants-in-Aid from the Federal Government Through Other Intermediate Agencies (4700) [Include all revenue grants through an intermediate agency to the LEA.]	8
d. Other Revenue from Federal Sources (4800, 4900) [Include revenues to an LEA in lieu of taxes LEA would have collected had its property or other tax base been subject to taxation. Include payments made by the Federal Government for the benefit of the LEA, contributions of equipment and supplies, and contributions to fixed assets, and foods donated by the Federal Government to the LEA.]	R4D
Federal Sources of Revenue Subtotal (4000)	\$


V. OTHER SOURCES OF REVENUE (5000)

[Include bond principal and premiums. Accrued interest realized from the sale of bonds should be included when permitted by State law. Include amounts available from the sale of school property or compensation for the loss of fixed assets. Do not include proprietary funds gain on sale of fixed assets here, but in 1900.]



Total Revenue from All Sources

[Should agree with sum of subtotals I, II, III, and IV. DO NOT include other sources of revenue (5000).]



PUBLIC ELEMENTARY AND SECONDARY EDUCATION EXPENDITURES

I. INSTRUCTION (1000)¹

AMOUNT

(omit cents)

1. Salaries (100) [Include gross salary of those involved in instruction (see footnote) while on the payroll of the LEA.]	E11
2. Employee benefits (200) [Include amounts paid by the LEA in behalf of employees. Examples are group insurance, social security contributions, retirement contributions, tuition reimbursement, unemployment compensation, workmen's compensation, and such other employee benefits as unused sick leave.]	E12
3. Purchased services (300-500; exclude 560) [Include the services of teachers or others who provide instruction to students. Include computer-assisted instructional (CAI) expenditures, travel for instructional staff and per diem expenses. Exclude tuition (560).]	E13
4. Tuition (562, 563, 569) [Include tuition to other LEAs outside the State, tuition to private schools, and other tuition. Exclude (561).]	E14
5. Tuition to Other LEAs Within the State (561)	E15
6. Supplies (600) [Include items that are consumed, worn out or deteriorated through use. Examples include classroom teaching supplies, audiovisual supplies, books and periodicals. Do not include energy expenditures.]	E16
7. Property (700) [Include tangible property of a more or less permanent nature, other than land or buildings or improvements thereon. Examples are machinery, tools, trucks, cars, furniture and furnishings.]	£17
8. Other (800) [Include dues and fees paid by LEAs on behalf of instructional staff for membership in professional or other organizations.]	E18
Instruction Expenditures Subtotal (1000) [DO NOT include tuition to other LEAs within the State (561) or Property (700) in this subtotal.]	STE1

¹Include only regular and part-time teachers, teacher aides, homebound teachers, hospital-based teachers, substitute teachers and teachers on sabbatical leave. If prorated amount and FTE are not available, also include teaching school nurses, teaching librarians, and teaching departmental chairpersons.

II. SUPPORT SERVICES

(2000)

AMOUNT (omit cents)

See instructions for a more detailed listing under each Support Services function and object.]	Students ² (2100)	Instructional Staff ³ (2200)	General Administration ⁴ (2300)
1. Salaries (100) [Include gross salary while on the payroll of the LEA.]	Note: Include salaries only for staff in footnote 2. E212 \$	Note: Include salaries only for staff in footnote 3. E213 \$	Note: Include salaries only for staff in footnote 4. E214 \$
2. Employee benefits (200) [Include amounts paid by the LEA on behalf of employees. Examples are group insurance, social security contributions, retirement contributions, tuition reimbursement, unemployment compensation, workmen's compensa- tion, and such other employee benefits as unused	Note: Include employee benefits only for staff in footnote 2. E222 \$	Note: Include employee benefits only for staff in footnote 3. E223 \$	Note: Include employee benefits only for staff in footnote 4. E224 \$
sick leave.] 3. Purchased Services (300-500) [a. Include the services of medical doctors, social workers, psychologists, psychiatrists, audiologists and other	Note: Only include 3a here	Note: Only include 3b here	Note: Only include 3c here
consultants providing for student needs. b. Include expenditures for instructional staff (see footnote below). c. Include the services of legal firms, election services and staff relations and negotiations services. Travel for these staff is also included in a, b or c as appropriate.]	E232 \$	E233 \$	E234 \$
4. Supplies (600) [Include amounts paid for items that are consumed, worn out, or deteriorat- ed through use. Examples are attend- ance supplies, medical supplies, films, tapes, paper supplies, books and periodicals.]	E242	E243	E244 \$
5. Property (700) [Include expenditures for furniture and fixtures, as well as desks, file cabinets, typewriters, duplicating machines, computers, audiovisual equipment and the like.]	E252	E253	E254
6. Other (800) [Include miscellaneous expenditures for goods and services not mentioned above, such as staff membership fees.]	E262 \$	E263 \$	E264 \$
Support Services Expenditures Subtotal (2100-2300) [DO NOT include Property (700) in this subtotal. Sum 100-600, 800 for each column.]	Subtotal 2100 STE22 \$	Subtotal 2200 STE23 \$	Subtotal 2300 STE24 \$

²Include only staff in attendance and social work services, guidance, health, psychology, speech pathology and audiology. ³Include only supervisors of instruction (not department chairmen), curriculum coordinators and inservice training staff, school library staff, audiovisual staff, educational television staff and staff engaged in the development of computer-assisted instruction. ⁴Include only board of education staff, board secretary/clerk staff, staff relations and negotiations staff, the superintendent's staff, and the superintendent.

II. SUPPORT SERVICES (2000)

AMOUNT (omit cents)

[See instructions for a more detailed listing under each Support Services function and object.]	School Administration ⁵ (2400)	Operations and Maintenance ⁶ (2600)	Student Transportation ⁷ (2700)
1. Salaries (100) [Include gross salary while on the payroll of the LEA.]	Note: Include salaries only for staff in footnote 5. E215 \$	Note: Include salaries only for staff in footnote 6. E216 \$	Note: Include salaries only for staff in footnote 7. E217 \$
2. Employee benefits (200) [Include amounts paid by the LEA on behalf of employees. Examples are group insurance, social security contributions, retirement contributions, tuition	Note: Include employee benefits only for staff in footnote 5.	Note: Include employee benefits only for staff in footnote 6.	Note: Include employee benefits only for staff in footnote 7.
reimbursement, unemployment compensation, workmen's compensa- tion, and such other employee benefits as unused sick leave.]	E225	E226	E227 \$
 3. Purchased Services (300-500) [a. Include the services of consultants, school scheduling firms, and administrative staff inservice training. b. Include the services of maintenance companies, security services, equip-ment repair companies and grounds upkeep concerns. c. Include the services of student busing 	Note: Only include 3a here. E235	Note: Only include 3b here. E236	Note: Only include 3c here. E237
companies and handicapped transportation services. 4. Supplies (600) [Include amounts paid for items that are consumed, worn out, or deteriorated through use. Examples are books and periodicals, energy expenditures, services			
received from utility companies, food expenditures from school food service programs, and routine auto and bus maintenance.]	E245 \$	E246 \$	E247 \$
5. Property (700) [Include expenditures for furniture and fixtures, as well as desks, file cabinets, computers, vehicles and machinery.]	E255 \$	E256	E257 \$
6. Other (800) [Include miscellaneous expenditures for goods and services not mentioned above, such as staff membership fees.]	E265 \$	E266 \$	E267 \$
Support Services Expenditures Subtotal (2400-2700) [DO NOT include Property (700) in this subtotal. Sum 100-600, 800 for each column.]	Subtotal 2400 STE25 \$	Subtotal 2600 STE26 \$	Subtotal 2700 STE27 \$

 ⁵ 1 Include only the staff of the office of the principal (including vice principals and other assistants), department chairpersons and the principal.
 ⁶ 1 Include only operations and maintenance supervisor, operation staff (heating, lighting, ventilation, repairing and replacing facilities and equipment), care and upkeep of grounds and equipment staff, vehicle operations and maintenance staff (not student transportation staff) and security services staff. ⁷ 1Include only student transportation supervision staff, and staff for vehicle operation, monitoring of students, and vehicle maintenance.

II. SUPPORT SERVICES (2000)

AMOUNT (omit cents)

[See instructions for a more detailed listing

under each Support Services function and object.]

	Other Support Services ⁸ (2500, 2800, 2900)	Total by object (100, 200, etc.)
1. Salaries (100) [Include gross salary while on the payroll of the LEA.]	Note: Include salaries only for staff in footnote 8. E218 \$	s
2. Employee Benefits (200) [Include amounts paid by the LEA on behalf of employees. Examples are group insurance, social security contributions, retirement contributions, tuition reim-bursement, unemployment compensation, workmen's compensation, and such other employee benefits as unused sick leave.]	Note: Include employee benefits only for staff in footnote 8. E228	TE22
3. Purchased Services (300-500) [Include purchased business support services such as budgeting, payroll, financial accounting, internal auditing, purchasing, warehousing, printing and duplicating; purchased central support services such as planning, research, development, evaluation and data processing services. Travel for these staff is also included here.]	E238 \$	\$TE23
4. Supplies (600) [Include amounts paid for items that are consumed, worn out, or deteriorated through use. Examples are paper supplies, books and periodicals.	E248	TE24
5. Property (700) [Include expenditures for furniture and fixtures, as well as desks, file cabinets, and computers and other equipment.]	E258	TE25
6. Other (800; <i>exclude 830</i>) [Include miscellaneous expenditures for goods and services not mentioned above, such as staff membership fees.]	E268 \$	TE26
Support Services Expenditures Subtotal [DO NOT include Property (700) in this subtotal. Sum 100-600, 800 for each column.]	Subtotal 2500, 2800, 2900 STE28 \$	Subtotal all support services (2100-2900) STE2T \$

⁸ Business support staff (2500) includes the chief business officer, the staff for supervisor of fiscal services, budgeting, payroll, financial accounting, internal auditing, purchasing, warehousing, printing and duplicating staff. Central support staff (2800) includes planning, research, development, evaluation staff, as well as data processing staff. Other support services (2900) is designated for any support staff not included in the "Other Support" category.

III. Operation of Non-Instructional Services (3000)

[Include food services operations and enterprise operations

Note: Community Services appear on page 11.]

	AMOUNT (omit cents)		
	Food Services Operations (3100) ⁹	Enterprise Operations (3200) ¹⁰	
1. Salaries (100) [Include gross salary while on the payroll of the LEA.]	E3A11 \$	E3B11 \$	
2. Employee benefits (200) [Include amounts paid by the LEA on behalf of employees. Examples are group insurance, social security contributions, retirement contributions, tuition reimburse-ment, unemployment compensation, work-men's compensation, and other employee benefits as unused sick leave.]	E3A12 \$	E3B12	
3. Purchased services (300-	NOTE: Only include 3a here	NOTE: Only include 3b here	
500) a. [Include purchased food service operations such as Pizza Hut, McDonalds, and SAGA.] b. [Include purchased enterprise operations such as computer services, preschool, and handicapped.]	E3A13 \$	E3B13 \$	
4. Supplies (600)	NOTE: Only include 4a here	NOTE: Only include 4b here	
a. [Include amounts paid for items such as silverware, trays, napkins, plates, etc.]b. [Include amounts paid for items such as computer diskettes, laser toner, etc.]	E3A14 \$	E3B14 \$	
5. Property (700)	NOTE: Only include 5a here	NOTE: Only include 5b here	
a. [Include expenditures for oven, dishwasher, refrigerator, etc.]b. [Include expenditures for purchases of P.C.'s, modems, printers.]	E3A2	E3B2	
6. Other (800); exclude Interest	NOTE: Only include 6a here	NOTE: Only include 6b here	
on Bonds (830) [Put 830 in function 5100.] a. [Include miscellaneous expenditures for goods and services not mentioned above.] b. [Include miscellaneous expenditures for goods and services not mentioned above.]	E3A16 \$	E2B16 \$	
Operation of Non-Instructional Services Expenditures Subtotal [DO NOT include Property (700) in this subtotal. Sum 100-600, 800 for each column.]	E3A1	E3B1	

⁹Note that food services expenditures should be gross expenditures, even if substantially aided by federal nutrition programs. If food services are run as an enterprise operation in your state, enter amounts in 3100 and note practice below column. ¹⁰Enterprise operations are activities that are financed by user charges [without governmental, funds] similar to a private business. Include payments to the

enterprise fund by a school system to cover deficit operations. Note below column the types of enterprise operations reported.

IV. Direct Program Support [Include expenditures by SEA or State made on behalf of LEA not classified elsewhere.]

	(omit cents)
a. Textbooks for Public School Children	
 Include objects 100, 200, 300-500, 600 and 800. DO NOT include Property (700). Property (700) [furniture, fixtures, equipment] 	E4A1 s E4A2
	\$
 b. Transportation for Public School Children 1. Include objects 100, 200, 300-500, 600 and 800. DO NOT include Property (700). 	E4B1
2. Property (700) [furniture, fixtures, equipment]	sE4B2
c. Employee Benefits for Public School Employees	
1. Include objects 100, 200, 300-500, 600 and 800. DO NOT include Property (700).	E4C1
2. Property (700) [furniture, fixtures, equipment]	\$E4C2
d. Direct Program Support for Private School Students [Include expenditures by SEA or State made for/on behalf of private school students.]	E4D
e. Other Direct Program Support for Public School Students (specify program name on dotted line)	
	E4E1
1. Include objects 100, 200, 300-500, 600 and 800. DO NOT include Property (700).	E4E2
2. Property (700) [furniture, fixtures, equipment]	
Direct Support Subtotal [DO NOT include Direct Program Support for Private School Students (d) or any Property (700) in this subtotal. Sum a.1., b.1., c.1. and e.1.]	STE4

V. Current Expenditures [Sum subtotals for I. Instruction (1000), II. Support Services (2000), III. Non-Instruction (3000) (but <u>not</u> Community Services) and IV. Direct Program Support (but <u>not</u> Private School Student Aid). DO NOT include any Property (700) in this total.]

TE5	
\$ 	

AMOUNT

VI. Facilities Acquisition and Construction Services

(4000)	AMOUNT (omit cents)
1. Non-Property Expenditures (4100-4900) (For buildings built and alterations performed by the LEAs own staff.) [Include salaries (100), employee benefits (200), purchased professional and technical services (300), purchased property services (400), other purchased services (500), supplies (600) and other (800) for buildings built and alterations performed by the LEAs own staff.	E611
 2. Non-Property Expenditures (4100-4900) (For building built and alterations performed by contractors.) [Include salaries (100), employee benefits (200), purchased professional and technical services (300), purchased property services (400), [including construction services (450)], other purchased services (500), supplies (600) and other (800) for buildings built and alterations performed by contractors.] 3. Property Expenditures a. [Include Land and Improvements (710), expenditures for the purchase of land and the improvements thereon.] b. [Buildings (720), expenditures for acquiring existing buildings.] 	E612 \$E62A (710)\$E62B (720)\$E62 Subtotal \$
4. Equipment [Include expenditures for the initial and additional purchase of equipment, and replacement items of equipment (730).]	E63
Facilities Acquisition and Construction Services Subtotal [Sum 1, 2, 3, 4]	STE6

VII. Other Uses (5000) [Include debt service payments (principal and interest).]

a. Debt Service (5100) [Include only long-term debt service (obligations exceeding one year).]	
1. Interest (830) [Include only long term. Interest on current loans (repayable within one year of receiving the obligation) is charged to 2513 and should be reported under Other Support Services - Other (2500-800).]	E7A1
2. Redemption of Principal (910)	sE7A2
Other Uses Subtotal	\$

VIII. Community Services (3300)

[Include expenditures for child care and community swimming pool.]

AMOUNT (omit cents)

1. Include objects 100,200, 300-500, 600 and 800. DO NOT include Property (700).	E81
2. Property (700) [furniture, fixtures, equipment]	E82
IX. Direct Cost Programs [Include here educational expenditures for other than public pre-K through 1 programs not shown above.] 1a. Non-Public School Programs (program #500) [Do not include property (object 700).] 1b. Adult Education (program #600) [Do not include property (object 700).] 1c. Community College (program #700) [Do not include property (object 700).]	E9A \$E9B \$E9C \$E9C
1d. Other (specify program name on dotted line)	E9D \$
2. Property (Object 700) [Include property from Non-Public School Programs (#500), Adult Education (600), Community College (#700) and Other.]	E91
Direct Cost Programs Subtotal	\$
[DO NOT include Property (700) in this subtotal.]	

X. Property (700)

[Total from Property in Instruction (I), Support Services (II), Operation of Non-Instructional Services (III), Direct Program Support (IV), Facilities Acquisition (VI), Community Services (VIII) and Direct Cost Programs (IX).]

TE10

XI. Total Expenditures for Education

[Sum Current Expenditures (V), Non-Property Expenditures from Facilities Acquisition (VI), Community Services (VIII), Direct Cost Programs (IX) and Property (X). DO NOT include Other Uses (VII).]

TE11

\$

XII. Exclusions from Current Expenditures for purposes of P.L. 100-297

AMOUNT (omit cents) (shaded areas need not be completed)

	÷
	obtained from p. 1 (1310)
a. Tuition paid by individuals (1310)	
	obtained from p. 1 (1410)
b. Transportation fees paid by individuals (1410)	
c. Chapter 1 (ESEA) expenditures [Note: DO NOT simply restate revenues received. This item to contain expenditures.]	\$
d. Chapter 1 (ESEA) carryover funds	\$
e. Chapter 2 (ECIA) expenditures [Note: DO NOT simply restate revenues received. This item to contain expenditures.]	\$
f. Chapter 2 (ECIA) carryover funds	\$
g. Food Service revenues (1600-1630)	obtained from p.1 (1630)
	obtained from p.1 (1790)
h. Student activities revenues (1700-1790)	
	obtained from p.2 (1940)
i. Textbook revenues (1940)	
	obtained from p.2
j. Summer School Revenues	
Total Exclusions (sum aj) NCES will compute this	TX12

XIII. Net current expenditure as defined by Hawkins-Stafford Education Amendments of 1988 (P.L. 100-297). [Subtract Total Exclusions (XII) from Current Expenditures (V)] (NCES will compute this)

NCE13

XIV. Average Daily Attendance (ADA

XIV. Average Daily Attendance (ADA)	Use either method A or B
A. ADA as defined by State Law [Append definition, statutory citation, length of school year and length of school day.]	A14A
B. ADA as defined by NCES [The aggregate days of attendance of a given school during a given reporting period divided by the number of days in session during this period.]	A14B

	AMOUNT (omit cents)
XV. State Per Pupil Expenditure to be used, in part, in the calculation of Federal Entitlements for Chapter 1 (ECIA), Impact Aid, Indian Education and other Federal programs. [Divide XIII by XIV.] (NCES will compute this)	

Appendix F. Sample Tables Table 1.—Revenues for public elementary and secondary schools, by source and state: Fiscal year 1994, School year 1993-94

	[In thousands of dollars] Revenues, by source				
State	Total	Local	Intermediate	State	Federa
United States	\$260,159,468	\$123,249,045	\$1,094,731	\$117,474,209	\$18,341,48
Alabama	3,121,320	924,176	0	1,850,898	346,24
Alaska	1,159,259	243,720	0	777,478	138,06
Arizona	3,550,177	1,574,905	168,864	1,474,316	332,09
Arkansas	2,014,900	672,097	1,440	1,164,432	176,93
California	29,050,409	10,153,198	0	16,324,953	2,572,25
	0 000 500		4 000		405.00
Colorado	3,368,596	1,714,488	1,689	1,466,584	185,83
Connecticut	4,103,215	2,286,368	0	1,653,755	163,09
Delaware	684,411	189,837	0	441,043	53,53
District of Columbia	735,722	656,289	0	0	79,43
Florida	11,927,112	5,060,862	0	5,945,110	921,14
Georgia	6,630,693	2,752,132	0	3,360,515	518,04
Hawaii	1,140,173	30,143	0	1,025,813	84,21
daho	955,081	297,525	0	576,967	80,58
llinois	11,322,719	7,382,634	0	3,196,325	743,76
ndiana	5,918,601	2,476,652	45,006	3,097,205	299,73
owa	2,782,621	1,289,047	6,529	1,339,923	147,12
Kansas	2,695,033	840,550	147,921	1,558,260	148,30
Kentucky	3,194,404	758,915	0	2,105,658	329,83
ouisiana	3,608,433	1,256,061	0	1,912,880	439,49
Maine	1,327,946	607,983	0	641,322	78,64
Maryland	5,145,236	2,874,555	0	2,002,376	268,30
Aassachusetts	6,227,191	3,767,277	0	2,125,314	334,60
Aichigan	11,134,083	7,210,467	7,973	3,200,682	714,96
•					
Ainnesota Aississippi	5,160,259 1,879,377	1,931,589 546,174	150,968 1,170	2,840,930 1,024,792	236,77 307,24
	.,,		.,	.,,	
Missouri	4,526,828	2,473,998	22,187	1,733,542	297,10
Montana	877,807	257,105	84,848	451,223	84,63
Nebraska	1,674,836	1,008,668	11,561	547,921	106,68
Nevada New Hampshire	1,269,131 1,097,159	793,834 972,323	0 0	416,469 89,552	58,82 35,28
vew mampshire	1,097,139	572,525	0	09,002	55,20
New Jersey	11,301,907	6,331,035	99	4,564,512	406,26
New Mexico	1,567,823	219,925	0	1,153,974	193,92
New York	23,775,186	13,121,874	90,549	9,090,191	1,472,57
North Carolina	5,560,310	1,545,913	0	3,559,792	454,60
North Dakota	563,352	248,827	6,622	240,860	67,04
Dhio	10,499,236	5,537,567	12,460	4,280,781	668,42
Oklahoma	3,077,910	947,106	56,046	1,811,319	263,44
Dregon			,		
-	3,074,679	1,600,701	46,088 4,578	1,215,454	212,43
Pennsylvania Rhode Island	12,601,361 1,022,861	6,797,007 563,051	4,578	5,075,591 399,395	724,18 60,41
	,- ,	,		,	,
South Carolina	3,200,412	1,427,782	0	1,478,065	294,56
South Dakota	647,026	400,217	8,309	168,964	69,53
Fennessee	3,649,630	1,594,003	0	1,707,740	347,88
lexas	18,744,302	9,513,079	172,403	7,542,112	1,516,70
Jtah	1,785,758	678,450	0	981,014	126,29
/ermont	703,939	447,670	0	220,614	35,65
/irginia	6,162,830	3,896,841	0	1,895,429	370,56
Vashington	5,723,616	1,401,075	0	3,988,235	334,30
Vest Virginia	1,879,452	513,586	505	1,214,154	151,20
Visconsin	5,661,241	3,223,098	0	2,188,298	249,84
Vyoming	673,906	236,665	46,916	351,479	38,84
Outlying Areas	44.000	101		0.000	o
American Samoa	41,683	164	99	6,699	34,72
Guam	168,461	151,696	0	0	16,76
Northern Marianas	41,406	150	0	30,215	11,04
Puerto Rico	1,510,847	796	0	1,036,657	473,39

NOTE: Detail may not add to totals due to rounding. National figures do not include outlying areas. SOURCE: U.S. Department of Education, National Center for Education Statistics, Common Core of Data,

"National Public Education Financial Survey", Fiscal Year 1994, School Year 1993-94.

Table 2Precentage distribution of revenues for public elementary and secondary schools,
by source and state: Fiscal year 1994, School year 1993-94

			Within-state percenta	-	
State	Total	Local	Intermediate	State	Federa
United States	100.0	47.4	0.4	45.2	7.
labama	100.0	29.6	0.0	59.3	11.
laska	100.0	21.0	0.0	67.1	11.
rizona	100.0	44.4	4.8	41.5	9.
rkansas	100.0	33.4	0.1	57.8	8.
alifornia	100.0	35.0	0.0	56.2	8.
					_
olorado onnecticut	100.0 100.0	50.9 55.7	0.1 0.0	43.5 40.3	5. 4.
elaware		27.7		64.4	4. 7.
	100.0		0.0		
istrict of Columbia	100.0	89.2	0.0	0.0	10.
lorida	100.0	42.4	0.0	49.8	7.
eorgia	100.0	41.5	0.0	50.7	7.
awaii	100.0	2.6	0.0	90.0	7.
laho	100.0	31.2	0.0	60.4	8.
linois	100.0	65.2	0.0	28.2	6.
ndiana	100.0	41.8	0.8	52.3	5.
wa	100.0	46.3	0.2	48.2	5.
ansas	100.0	31.2	5.5	57.8	5.
entucky	100.0	23.8	0.0	65.9	10.
ouisiana	100.0	34.8	0.0	53.0	12.
aine	100.0	45.8	0.0	48.3	5.
aryland	100.0	55.9	0.0	38.9	5.
assachusetts	100.0	60.5	0.0	34.1	5
ichigan	100.0	64.8	0.1	28.7	6
nnesota	100.0	37.4	2.9	55.1	4
ssissippi	100.0	29.1	0.1	54.5	16
issouri	100.0	54.7	0.5	38.3	6.
ontana	100.0	29.3	9.7	51.4	9.
ebraska	100.0	60.2	0.7	32.7	6.
evada	100.0	62.5	0.0	32.8	4.
ew Hampshire	100.0	88.6	0.0	8.2	4
ew Jersey	100.0	56.0	0.0	40.4	3
ew Mexico	100.0	14.0	0.0	73.6	12
ew York	100.0	55.2	0.4	38.2	6
orth Carolina	100.0	27.8	0.0	64.0	8
orth Dakota	100.0	44.2	1.2	42.8	11
hio	100.0	52.7	0.1	40.8	6
klahoma	100.0	30.8	1.8	58.8	8
egon	100.0	52.1	1.5	39.5	6
ennsylvania	100.0	53.9	0.0	40.3	5
node Island	100.0	55.0	0.0	39.0	5
outh Carolina	100.0	44.6	0.0	46.2	9
outh Dakota	100.0	61.9	1.3	26.1	10
nnessee	100.0	43.7	0.0	46.8	9
exas	100.0	50.8	0.9	40.2	8
ah	100.0	38.0	0.0	54.9	7
ermont	100.0	63.6	0.0	31.3	5
rginia	100.0	63	0.0	31	
ashington	100.0	24.5	0.0	69.7	5
est Virginia	100.0	27.3	0.0	64.6	8
-	100.0	56.9	0.0	38.7	4
ISCONSIN	100.0	35.1	7.0	52.2	5
yoming					
isconsin yoming Outlying Areas porieon Samoa	100.0	0.4	0.0	16 4	00
yoming Outlying Areas nerican Samoa	100.0	0.4	0.2	16.1	83
yoming Outlying Areas nerican Samoa uam	100.0	90.0	0.0	0.0	10
yoming Outlying Areas nerican Samoa					

NOTE: Detail may not add to totals due to rounding. National figures do not include outlying areas. SOURCE: U.S. Department of Education, National Center for Education Statistics, Common Core of Data , "National Public Education Financial Survey", Fiscal Year 1994, School Year 1993-94.

	[In thousands of dollars]					
State	Current expenditures, by function Total Instruction Support services Noninsi					
United States	\$231,542,764	\$141,620,474	\$79,406,310	\$10,515,981		
	0.000 740		000 170	000.400		
Alabama	2,809,713	1,757,077	830,470	222,166		
Alaska	1,002,515	517,200	454,317	30,998		
Arizona	2,911,304	1,680,405	1,040,553	190,345		
Arkansas	1,782,645	1,116,796	544,703	121,146		
California	25,140,639	15,028,418	9,061,351	1,050,870		
Colorado	2,954,793	1,815,426	1,028,399	110,969		
Connecticut	3,943,891	2,501,019	1,253,016	189,856		
Delaware	643,915	399,147	217,672	27,095		
District of Columbia	713,427	351,028	332,951	29,448		
Florida	10,331,896	5,970,755	3,856,344	504,797		
Georgia	5,643,843	3,473,765	1,823,252	346,826		
Hawaii	998,143	615,270	322,735	60,138		
Idaho	859,088	543,377	273,726	41,985		
Illinois	10,076,889	6,064,603	3,670,213	342,073		
Indiana	5,064,685	3,121,188	1,721,595	221,901		
lowa	2,527,434	1,558,177	855,845	113,412		
Kansas	2,325,247	1,345,121	865,968	114,158		
Kentucky	2,952,119	1,768,270	1,029,675	154,173		
Louisiana	3,309,018	1,967,293	1,044,538	297,186		
Maine	1,208,411	808,608	355,651	44,152		
Maryland	4,783,023	2,890,997	1,649,604	242,422		
Massachusetts	5,637,337	3,398,730	2,042,430	196,177		
Michigan	9,816,830	5,691,574	3,839,812	285,444		
Minnesota	4,328,093	2,757,594	1,395,507	174,993		
Mississippi	1,725,386	1,066,080	521,331	137,975		
Missouri	3,981,614	2,415,629	1,389,998	175,987		
Montana	822,015	514,036	273,001	34,978		
Nebraska	1,513,971	941,392	443,860	128,719		
Nevada	1,099,685	654,996	407,307	37,382		
New Hampshire	1,007,129	646,681	324,847	35,600		
Navy Janaary	40,440,000	0.000.050	2 052 522	224 024		
New Jersey	10,448,096	6,260,952 775,050	3,852,523	334,621		
New Mexico New York	1,323,459	,	471,933	76,475		
North Carolina	22,059,949	14,884,460	6,549,494	625,996 392,041		
North Dakota	5,145,416 522,377	3,161,009 320,294	1,592,366 157,071	45,012		
Ohio	9,612,678	5,717,214	3,540,689	354,776		
Oklahoma	2,680,113	1,572,751	884,117	223,244		
Oregon	2,852,723	1,708,679	1,047,136	96,908		
Pennsylvania Rhode Island	11,236,417 990,094	7,144,739 659,748	3,664,768 304,999	426,910 25,346		
South Carolina	2,790,878	1,651,858	963,310	175,710		
South Dakota	584,894	360,621	191,974	32,299		
Tennessee	3,305,579	2,125,274	998,576	181,729		
Texas	16,193,722	9,602,153	5,620,902	970,666		
Utah	1,511,205	1,013,630	405,340	92,234		
Vermont	643,828	419,909	202,607	21,312		
Virginia	5,441,384	3,275,030	1,883,594	282,759		
Washington	4,892,690	2,921,122	1,745,781	225,788		
West Virginia	1,663,868	1,034,956	534,640	94,272		
Wisconsin Wyoming	5,170,343 558,353	3,285,249 345,120	1,730,242 193,577	154,852 19,655		
Outlying Areas						
American Samoa	25,161	11,582	10,792	2,787		
Guam	164,187	90,103	65,406	8,677		
Northern Marianas	39,675	29,959	6,851	2,865		
Puerto Rico	1,420,580	972,817	263,873	183,890		
Virgin Islands	120,617	68,548	45,795	6,274		

Table 3.--Current expenditures for public elementary and secondary schools, by function and state: Fiscal year 1994, School year 1993-94

NOTE: Details may not add to total due to rounding. SOURCE: U.S. Dept. of Education, National Center for Education Statistics, Common Core of Data, "National Public Education Financial Survey", Fiscal Year 1994, School Year 1993-94.

Table 4.--Percentage distribution of current expenditures for public elementary and secondary schools, by function and state: Fiscal year 1994, School year 1993-94

		Within-state percen			
State	Total	Instruction Su	pport services	Noninstruction	
United States	100.0	61.2	34.3	4	
labama	100.0	62.5	29.6	7	
laska	100.0	51.6	45.3	3	
izona	100.0	57.7	35.7	6	
kansas	100.0	62.6	30.6	6	
alifornia	100.0	59.8	36.0	2	
blorado	100.0	61.4	34.8	:	
onnecticut	100.0	63.4	31.8	4	
elaware	100.0	62.0	33.8	4	
strict of Columbia	100.0	49.2	46.7	4	
orida	100.0	57.8	37.3		
eorgia	100.0	61.5	32.3	(
awaii	100.0	61.6	32.3	(
aho	100.0	63.3	31.9		
nois	100.0	60.2	36.4		
diana	100.0	61.6	34.0		
	100.0	04.7	00.0		
va	100.0	61.7	33.9		
ansas	100.0	57.8	37.2		
entucky	100.0	59.9	34.9	4	
ouisiana	100.0	59.5	31.6		
aine	100.0	66.9	29.4	:	
aryland	100.0	60.4	34.5	:	
assachusetts	100.0	60.3	36.2	:	
chigan	100.0	58.0	39.1	:	
nnesota	100.0	63.7	32.2		
ssissippi	100.0	61.8	30.2		
3333ippi	100.0	01.0	00.2		
ssouri	100.0	60.7	34.9		
ontana	100.0	62.5	33.2		
ebraska	100.0	62.2	29.3	;	
evada	100.0	59.6	37.0	:	
ew Hampshire	100.0	64.2	32.3	:	
ew Jersey	100.0	59.9	36.9	:	
ew Mexico	100.0	58.6	35.7	4	
ew York	100.0	67.5	29.7	:	
orth Carolina	100.0	61.4	30.9		
orth Dakota	100.0	61.3	30.1		
nio	100.0	50 F	26.9	:	
	100.0	59.5	36.8		
klahoma	100.0	58.7	33.0		
regon	100.0	59.9	36.7	:	
ennsylvania	100.0	63.6	32.6	:	
ode Island	100.0	66.6	30.8	:	
uth Carolina	100.0	59.2	34.5		
outh Dakota	100.0	61.7	32.8	:	
ennessee	100.0	64.3	30.2	:	
exas	100.0	59.3	34.7		
ah	100.0	67.1	26.8		
rmont	100.0	65.2	31.5	:	
ginia	100.0	60.2	31.5		
ashington		59.7			
•	100.0		35.7		
est Virginia	100.0	62.2	32.1		
isconsin	100.0	63.5	33.5	:	
yoming Dutlying Areas	100.0	61.8	34.7		
nerican Samoa	100.0	46.0	42.9	1	
uam	100.0	54.9	39.8	:	
orthern Marianas	100.0	75.5	17.3	-	
uerto Rico	100.0	68.5	18.6	1:	

NOTE: Details may not add to total due to rounding.

SOURCE: U.S. Dept. of Education, National Center for Education Statistics, Common Core of Data,

"National Public Education Financial Survey", Fiscal Year 1994, School Year 1993-94.